Green and bear it?

IMPLEMENTING MARKET-BASED POLICIES FOR IRELAND'S ENVIRONMENT

> Proceedings of a Conference held on 10 May, 2001

Daniel McCoy and Sue Scott (eds.), Christian Averous, Frank Convery, John Eakins, John Fitz Gerald, Jonathan Hore, David Pearce, Heino von Meyer

Copies of this paper may be obtained from The Economic and Social Research Institute (Limited Company No. 18269). Registered Office: 4 Burlington Road, Dublin 4. www.esri.ie

Price €16.00

(Special rate for students, €8.00)

David Pearce is Professor of Environmental Economics and Associate Director, Centre for Social and Economic Research on the Global Environment (CSERGE). Christian Averous and Heino von

Meyer are with the Environment Directorate at the Organisation for Economic Co-operation and Development (OECD). John Fitz Gerald is a Research Professor and Head of the Energy Policy Research Centre, Daniel McCoy is a Senior Research Officer and editor of the *Quarterly Economic Commentary*, Sue Scott is a Senior Research Officer and Head of the Environment Policy Research Centre, and John Eakins and Jonathan Hore are Research Assistants at The Economic and Social Research Institute. Frank Convery is Heritage Trust Professor of Environmental Studies and Director of the Environmental Institute at University College Dublin. Responsibility for the contents of the report rests with the authors alone.

Green and bear it?

IMPLEMENTING MARKET-BASED POLICIES FOR IRELAND'S ENVIRONMENT

> Proceedings of a Conference held on 10 May, 2001

Daniel McCoy and Sue Scott (eds.), Christian Averous, Frank Convery, John Eakins, John Fitz Gerald, Jonathan Hore, David Pearce, Heino von Meyer

© THE ECONOMIC AND SOCIAL RESEARCH INSTITUTE DUBLIN, 2001

ISBN 0 7070 0206 0

ACKNOWLEDGEMENTS

The papers assembled here have benefited considerably from comments and suggestions offered by ESRI staff and we are very grateful to our colleagues for their valuable input. We thank Gillian Davidson for organising the administration of the conference. The seamless proceedings were also testimony to the work of Mary Cleary, Pat Hopkins, Patricia Byrne, Bernice Clancy, Bronagh O'Hogan and of chairpersons, Brigid McManus (Department of Finance), Geraldine Tallon (Department of the Environment and Local Government) and Míchaél Lehane (Environmental Protection Agency). Further thanks are due to Mary Cleary and Deirdre Whitaker for invaluable help in bringing the assembled papers to publication.

We are grateful to the Department of the Environment and Local Government for their financial support towards the organisation of the conference.

CONTENTS

		Page
	Acknowledgements	iv
	INTRODUCTION Brendan Whelan, Director The Economic and Social Research Institute	1
	OVERVIEW Sue Scott and Daniel McCoy, The Economic and Social Research Institute	3
Chapi	ter	
1	WHAT HAVE WE LEARNED FROM THE UK'S EXPERIENCE WITH MARKET-BASED INSTRUMENTS? <i>David Pearce,</i> CSERGE and University College London	7
2	ECONOMIC INSTRUMENTS FOR ENVIRONMENTAL MANAGEMENT: EXPERIENCE IN IRELAND AND OECD COUNTRIES <i>Christian Averous and Heino von Meyer,</i> Organisation for Economic Cooperation and Development	21
3	ARE TRADABLE EMISSION PERMITS THE WAY TO GO? John Fitz Gerald, Daniel McCoy and Jonathan Hore, The Economic and Social Research Institute	39
4	HOUSEHOLD INCOME EFFECTS AND IMPLEMENTATION OPTIONS Sue Scott and John Eakins, The Economic and Social Research Institute	63
5	ACCEPTABILITY AND IMPLEMENTATION PROBLEMS <i>Frank Convery,</i> Environmental Institute, University College Dublin	85

OPENING ADDRESS

Brendan Whelan

WELCOME

I would like to welcome you all to this our third Budget Perspectives Conference. The ESRI is delighted to be once again co-hosting the Conference with the Foundation for Fiscal Studies, an easy and fruitful collaboration since both organisations share the goals of careful analysis and relevance to policy. Of course, neither of the host bodies takes corporate or institutional views on the topics being discussed, so that the conclusions drawn in the papers are those of the individual authors themselves.

The 2001 Budget is a very difficult one to frame and its provisions will be carefully scrutinised both within the country and, to a greater extent than in previous years, by analysts abroad. Its objectives must include the balancing of a variety of conflicting aims, such as

- To relieve various forms of congestion and infrastructural bottlenecks without adding excessively to aggregate demand and fuelling inflation;
- To maintain unemployment as low as possible, while curbing unwarranted wage rises in sectors and occupations suffering from labour scarcity;
- To improve state services and overall equity while keeping demand pressures under control;
- To maintain or improve overall competitiveness without reducing living standards.

Squaring circles such as these will require well worked out and sometimes controversial decisions. We hope that the Conference papers will help to inform these choices, and to make clear some of their longer term consequences.

Macroeconomic Perspective

The first paper by Ide Kearney, Daniel McCoy, David Duffy, Michael McMahon and Α Diarmaid Smyth takes a detailed look at the assessment of fiscal stance in Irish budgets. This refers to the overall impact of the budget - is it expansionary or contractionary, taking account of the state of the public finances, the stage of the economic cycle and the growth prospects for the economy. The authors conclude that budgetary policy has in general been pro-cyclical in the period 1977 to 1986, counter-cyclical, and contractionary, in the years 1987 to 1993 and mainly procyclical since 1994. The authors feel that the strategy to be recommended for the 2001 budget depends on If it is seen as the peak of conventional economic cycle, then a one's view of the current boom. deflationary stance is called for. If, alternatively, the economy is thought to be in an exceptional phase as it moves to a higher growth path, then increasing productive capacity through an expansionary budget is the top priority. Reflecting the tension between these views, they recommend a moderately expansionary structural budget but one which incorporates a postponement of the promised tax cuts to the later stages of the PPF agreement.

The International

T his year we are delighted to welcome a distinguished speaker from outside Ireland. Professor Ray Barrell is based at the National Institute for Economic and Social Research Picture in London and is a noted expert on the UK and international economies. The unusual extent to which the Irish economy is now open to world trade flows is often not appreciated: our exports alone are approximately equal in value to total GNP. Hence, developments on the international scene are of vital concern in framing an Irish budget. Ray's paper contrasts the situation in the United States, where sustained strong growth and low inflation indicate benign structural shifts in the economy, with the European economies where recent improvements appear more cyclical in character. These differences have important implications for future developments in the euro zone and for policy to deal with them.

Child Income Support Jim Walsh of the Combat Poverty Agency and Michael Plumb, formerly of the ESRI and now in Sydney University, take a detailed look at an important policy area – methods for the provision of child income support. They suggest that policy in this area, which is significant in terms of the resources devoted to it, lacks coherence. They set out the main schemes which provide income support for children and discuss the policy objectives. Having compared the Irish situation with that in the UK, they outline a strategy for systematic reform of the Irish policies. Their paper concludes by using the ESRI's *SWTTCH* model to evaluate the effects of implementing this strategy, on the basis of a substantial increase in the funding devoted to child income support. Despite the size of the increase, the reform examined was shown to have some defects, such as poor targeting towards households at the bottom end of the income distribution, as well as clear benefits. The paper illustrates the scale of resources needed to have significant effects on child poverty and emphasises the value of modelbased simulations in studying the effects of policies with complex results.

Regional Issues Edgar Morgenroth utilises the economic literature on "fiscal federalism" to examine the structure of the various levels of regional government in Ireland. He identifies the functions which can be performed by the different levels of government and how these functions can be optimally allocated across the various tiers of administration. The paper then sets out the different layers of government and concludes that the functions of the regional assemblies and regional authorities do not conform with those suggested by economic theory. It is suggested that these levels be abolished or have their functions enhanced. A variety of possible functions that could be further decentralised are then discussed and some re-balancing of responsibilities among levels of government suggested.

Final Comment The papers raise a host of important issues, at both the macro and micro levels. This year, we have left a longer period at the end of the morning for a panel discussion and for participation from the audience. Please use it fully.

INTRODUCTION

Brendan Whelan

I reland has traditionally enjoyed a relatively unpolluted environment. This was not due to any marked national proclivity to value and protect the natural world, but rather to low population density and the modest pace of economic growth over many decades. Economic development, and particularly its recent acceleration, has put our environment under increased stress. Deterioration in its overall quality is evident to the casual observer and is well-documented in scientific reports. To reverse this decline, a strong national commitment to sustainable development is vital. Protecting the environment has great national benefits, including the health and enjoyment derived by Irish residents, the benefits to our important tourism industry, the fulfilment of national obligations under EU and UN agreements and our general obligations to posterity. The ESRI report on National Investment Priorities¹ emphasises the importance of social and recreational capital in attracting and retaining a skilled, internationally mobile workforce. A high quality natural environment can be a critical component of this capital stock.

What can economics say about the conservation and protection of the environment? It is evident that economic activity can involve considerable negative externalities such as air and water pollution, congestion and reductions in bio-diversity. For more than a century, economists have known that the unfettered operation of the market has great difficulty in preventing such problems. After much conceptual and empirical analysis, a widely-shared consensus has emerged about how the undesirable effects of such externalities can best be reduced or eliminated. The key requirement is, essentially, that taxes and regulations embody the "polluter pays" principle. Properly implemented, this rule can guarantee that (the full range of) marginal social costs are brought into balance with marginal social benefits and that overall social well-being is optimised. In Ireland as elsewhere there has been no shortage of suggestions for appropriate economic instruments and market-based policies such as eco-taxes on pollution, subsidies for environmentally beneficial activities and tradable permits to limit deleterious effects on natural systems.

And yet the results in terms of achieved environmental benefits have been deeply disappointing. Few of the suggested instruments have been introduced and those that have are often implemented in a limited and

¹ Fitz Gerald, J, I Kearney, E Morgenroth and D Smyth (eds), 1999 National Investment Priorities for the Period 2000-2006. Policy Research Series No 33, Dublin: The Economic and Social Research Institute

ineffectual manner. The reasons for this failure are the focus of this volume. As the reader will see, a wide variety of explanations can be advanced for the failure to introduce effective market-based instruments including public misperceptions, inertia, the pressure from small groups of well-organised opponents and faults in the design of the suggested schemes. The authors make clear that progress will require action across a broad front and must involve a variety of skills and disciplines in addition to economics, such as engineering, law and political science. I believe that market-based instruments have a lot to contribute towards conserving Ireland's environment and I hope this publication will clarify how they can be better designed and more widely implemented.

OVERVIEW

Sue Scott and Daniel McCoy

While concern for the natural environment continues to be widely professed, it is often unmatched by a willingness to take action. Green intentions are discouraged by the burdens that effective policies would impose. But are these burdens real or imagined, or necessarily either? If there are better ways to take action, why are they not taken? This volume addresses the challenge, as perceived, to "green and bear it".

Economists are wary of interfering with markets though an exception exists when private and social costs and benefits diverge. Such a divergence leads to misallocation and excessive pollution under a *laissez faire* policy, and instead warrants intervention by the state by means of market-based instruments. Market-based instruments (MBIs) include a number of measures, such as eco-taxes, charges on use of resources, tradable pollution permits, putting biodiversity tasks out to tender, deposit-refund schemes, subsidies and selective tax reductions – policies that are effective and quite widely applied in other places.² Such policies can increase the gain and ease the pain of environmental protection.

The contributors to this volume are at the forefront of research into MBIs and they support their introduction in the right circumstances. Contributors from abroad include leading international exponent David Pearce of University College London, whose seminal textbook on environmental economics is well known to students and whose *Blueprint for a Green Economy* set "a powerful new agenda" that is beginning to bear fruit. Christian Averous and Heino von Meyer are with the Organisation for Economic Cooperation and Development (OECD), the agency that has given worldwide exposure to use of economic instruments for dealing with environmental problems. The OECD published its classic paper, *The Polluter Pays Principle*, in 1975 and has been backing it up with a vigorous programme of environmental research in the meantime.

From Ireland the contributors to this volume include Frank Convery of the Department of Environmental Studies at University College Dublin and John Fitz Gerald, Daniel McCoy, Jonathan Hore, Sue Scott and John Eakins of the Economic and Social Research Institute. The environmental research of these authors has been published widely, in domestic and

² As described by: OECD, 1999, Economic instruments for pollution control and natural resources management in OECD Countries: A survey, Paris: OECD and by: Barrett, A and J Lawlor and S Scott, 1997, The fiscal system and the polluter pays principle – A case study of Ireland, Ashgate, Aldershot

international journals and books, as well as by agencies such as the World Bank and the European Commission.

Ireland faces environmental problems that are challenging enough without foregoing the efficiency to be gained from using market-based policies. Such policies operate through incentives and disincentives, which are quite distorting as they stand. The reason why policies that use MBIs are efficient, when correctly implemented, is that they allow discretion as to the extent and timing of actions that protect the environment with the result that environmental protection is undertaken by those who can do so at least cost. (There are obvious exceptions such as those involving hazardous substances.) Resulting environmental improvements tend to be systemic and achieved at lowest cost to society. Although results may be slower to materialise than if policies of a regulatory nature are implemented, the development of correct technology is stimulated, and long run improvements are automatically encouraged.

Despite their advantages, Ireland has largely avoided adopting MBIs to-date, despite a decade of high-profile work describing their potential. The conclusion to be drawn is that such market-based policies are difficult to introduce. With the announcement that carbon taxes will be employed as part of the *National Climate Change Strategy*, such policies are likely to be more widely discussed from now on. The papers presented here, delivered to the conference *Green and bear it?*, pursued the questions: why are market-based policies difficult to introduce? What are the implementation issues that objectors fear or cite as obstacles? How have other countries overcome such objections and what might help us to understand what is needed to alleviate any pain and assuage fears that we would simply have to bear it?

David Pearce states that the UK has made significant advances in the adoption of MBIs for environmental policy but that the last few years have also seen some setbacks. From his close observation of the issues at play he classifies the difficulties as: (a) the legacy of legislative history which pre-empts discretion (b) the threat that market-based instruments pose to supporters of the status-quo, (c) inconsistent government goals and legislation, (d) "picture thinking" about economics which is deeply ingrained in the public's and media's minds, (e) media obsession with losers, not winners, and, ultimately, (f) politicians' unwillingness to present the environmental case in a context where, whatever the rhetoric, the environment is simply not a dominant political priority. The decision to end the Fuel Duty Escalator has to be seen as a severe blow to a transport strategy that should switch passengers from road to rail, to a rational energy policy, and to the future of an economics-based environmental policy. Nonetheless, in many senses, the UK is a world leader in terms of introducing MBIs to ever widening areas of policy.

Christian Averous and Heino von Meyer provide an overview of key findings concerning the use of economic instruments in environmental policies aimed at environmental pollution control, natural resource management and sustainable development. They summarise the main conclusions from the first cycle of OECD environmental performance reviews, which covered all OECD member countries and a few nonmember countries. The *Environmental Performance Review* of Ireland was published in 2000. Here they focus on two examples of economic instruments that are of particular relevance to Ireland and have been studied in the most recent reviews: green tax reform in Germany and tradable fishing permits in Iceland. The paper draws on wide-ranging basic analytical work supporting the use of MBIs, undertaken by the OECD Environment Directorate.

John Fitz Gerald, Daniel McCoy and Jonathan Hore consider the magnitude of the problem facing Ireland in reaching the target set under the Kyoto protocol for greenhouse gas emissions and the likely policy instruments available to achieve it in an efficient manner. The distributional impacts of the policies under consideration are outlined. The main conclusion of this paper is that participation in an international emissions trading programme would be an efficient means of reducing emissions in Ireland. Such an international scheme should apply only to importers or producers of primary energy. However, special provision would be needed for sectors that are both very energy intensive and face serious international competition. It is important that *the tradable permits be sold rather than given away* so that the revenue can be used to reduce other distortions and to ensure that poor households are compensated for any losses.

Sue Scott and John Eakins address the widespread concern that marketbased policies would hurt the less well-off and the perception that they are simply additional taxes. Such concern usually overlooks the potential for re-spending the revenues and may account for the low level of adoption of such policies, despite their ability to reduce the overall costs of environmental protection. Discussion in the paper centres on three examples of market-based policies, namely, (1) carbon taxes, (2) charges for refuse and (3) metered charges for domestic water services, all based ideally on the quantity of pollution or resource use. In deciding how to respend the new revenues, governments have a choice of objectives. On the one hand they can concentrate re-spending on reducing distorting taxes; on the other hand they can alleviate the regressive effects - to such an extent if wished that the result can actually be progressive; or there can be various combinations of the two approaches. It is shown how a progressive outcome could be achieved, even with domestic water charges, investigated here for the first time and with proposed compensation based on household size.

Frank Convery suggests factors and associated indicators that might explain the mobilisation or otherwise of environmental taxation as a substantial policy instrument. These cover a multitude of possible explanations including: governments not being in need of the money, lack of economists in public administration, lack of "champions" to provide leadership in government departments, the perception that environmental effectiveness is negligible or ambiguous, concerns about damage to competitiveness, populist culture against "charges", and availability of funds for investment from elsewhere. Some of these are merely plausible hypotheses for which limited or no evidence was adduced, while in other cases, there is some research to support the case made. At present, Irish circumstances do seem largely to conform to the hypothesised factors that could inhibit the use of market forces to support environmental policy.

1. WHAT HAVE WE LEARNED FROM THE UK'S EXPERIENCE WITH MARKET-BASED INSTRUMENTS?

David Pearce³

1.1 The Issue: If MBIs Are So Smart, Why Are They So Difficult to Introduce? With some exceptions,⁴ economists tend to be forceful advocates of the introduction of market-based approaches to environmental policy. It is not always clear what distinguishes market-based approaches from other policies. Market-based instruments (MBIs) tend to be targeted directly on the input and output prices that face households and corporations, whereas more traditional forms of regulation are quantity – or technology-based, with prices responding rather than leading the resulting behavioural change. For others, MBIs are contrasted with "command and control" (CAC) regulations which tell polluters what to do and how to do it. On this definition, MBIs have the important characteristic of leaving the polluter with the maximum flexibility to respond to a given target. It is this flexibility that generates the alleged advantages of MBIs: lower regulatory compliance costs and the continuing stimulus to go beyond stated targets by stimulating abatement technology ("overcompliance").

These advantages of MBIs should translate into potential strategic political gains. Minimised compliance costs reduce the chances that polluter lobbies will resist future environmental regulations because of cost concerns. The polluters are "bought in" to regulation. Minimised costs should also serve equity goals: a lower total cost is being distributed across losers compared to the higher cost option. For MBIs such as taxes, charges and auctioned permits, there are revenues which can either be added to other tax revenues, or recycled to reduce other distorting taxes and to support environmental good causes, thus gaining political popularity. And there should be less chance of regulatory capture by polluters and

³ Department of Economics and CSERGE, University College London

⁴ For an excellent sceptical essay, see Russell and Powell (1996)

intermediate agencies, thus improving the effectiveness of environmental policy.

But if MBIs are so theoretically sound, so environmentally effective, so good for business and households, and so attractive politically, why have they not made more progress in both rich and poor countries? Why is it that environmental taxes account for only between 4 and 11 per cent of total tax revenues in OECD countries (OECD, 1999), and only 9 per cent in Ireland and 8 per cent in the UK? It cannot be their newness: the OECD, for example, has advocated MBIs for three decades. It has to be something to do with the way they are perceived and the institutional context into which they have to be introduced. In this paper we suggest a number of obstacles to the introduction and expansion of MBIs. In doing so we draw on the experience of the United Kingdom. This is an experience that is both encouraging and discouraging. It is encouraging because the UK has shown remarkable ingenuity in introducing MBIs in quite a few sectors, but especially in energy, transport and waste. It is discouraging because its efforts in other sectors, notably agriculture, have not succeeded, and because the last few years have witnessed very serious setbacks for MBIs in the transport sector. Yet, arguably, any government that fails to tackle the environmental problems created by transport and agriculture has failed to deal with the most seriously polluting and environmentally destructive sectors of all.

The analysis in this paper is necessarily brief. Far more detail can be found in Pearce (2001) and Pearce and Helm (forthcoming). We argue that the obstacles to environmental policy reform based on MBIs are many, but that the main ones are:

- (a) the legacy of legislative history,
- (b) the threat that MBIs pose for regulatory capture,
- (c) inconsistent government goals and legislation,
- (d) "picture thinking" about economics which is deeply engrained in the public's and media's minds,

(e) media obsession with losers, not winners, and, ultimately, (f) politicians' unwillingness to present the environmental case in a context where, whatever the rhetoric, the environment is simply not a dominant political priority.

1.2 History Matters

In the UK, like most advanced economies, environmental policy has a long history of being based on "best" technology (Pearce, 2000). Since at least the 1874 Amendment to the Alkali Act of 1863, polluters of air have been required to adopt "best practicable means" (BPM) and, later "best available technology" (BAT). The process was based on what technology was available, not on what a desirable emission level was. So long as clean technologies did not impose "unreasonable" cost on industry – the significance of "practicable" in BPM and "available" in BAT, later strengthened with "not entailing excessive cost" (BATNEEC) – they were the ones to be chosen. Moreover, BPM, BAT or BATNEEC were to be applied at plant level, i.e. to each emitting source.

It was well over one hundred years before any attempt was made to change the traditional approach to environmental policy. Building on internal civil service pressure, and on its own commissioned report, the "Pearce Report", subsequently to become *Blueprint for a Green Economy* (Pearce *et al.*, 1989), the then Conservative Government signalled a major change in policy. Its 1990 White Paper *This Common Inheritance* (UK Government, 1990) may, in retrospect, appear a tame advance – like many government announcements of new measures, substantial "spin" was placed on repackaging what already existed or what was planned anyway – it nonetheless heralded a change of direction. It declared that:

In the Government's view, market mechanisms offer the prospect of a more efficient and flexible response to environmental issues, both old and new (para 1.29).

Most bravely of all, *This Common Inheritance* flirted with a carbon tax to assist in the control of global warming. Recall that this was a full two years before the Rio "Earth Summit" of 1992 at which the Framework Convention on Climate Change was agreed. Within government there had been extensive discussion about carbon taxes, to the general exclusion of most other means of securing carbon emission targets when they were agreed. In the event, the discussion in *This Common Inheritance* had to be muted because the privatisation of the electricity industry was imminent. A clear statement that there would be carbon taxes could have led to vast sums being wiped off the flotation price for an industry then heavily dependent on coal, and even to legal action.

While the 1990 White Paper marked the beginning of a change in policy, the fact of a century or more of technology-based standards automatically limited, and continues to limit, the extent of change. If each plant is achieving the maximum "end of pipe technology" feasible amount of pollution reduction, any additional tax will not result in further environmental gains unless polluters have the freedom to choose other ways of reducing pollution. Instead, so long as the tax is payable on all emissions, firms will be paying taxes on emissions over which they (technologically speaking) have no control. If the focus is on tradable permits, whereby firms can buy and sell the rights to emit pollutants, a different problem arises. Trading can only take place if those who find it easiest to abate pollution do so and collect credits which they can then sell to those who find it most difficult to abate pollution. The levels of abatement will therefore differ between firms. But if all firms' plants are already at their technological maximum in terms of clean technology, and are obliged to stay there because of BAT-type regulations, there will be no room for trading. This concern has already been voiced in the context of carbon-trading in the UK.

In practice, there is likely to be some room for manoeuvre. European Integrated Pollution Prevention and Control (IPPC) procedures appear to be more loosely defined and encompass wider control options than just "end of pipe technology". There may also be scope for "bunching" plants together so that trading can take place between them provided the overall ceiling on emissions is honoured. While there do appear to be ways of extending the scope of market-based instruments (MBIs) such as taxes and permits, it is nonetheless the case that the scope of MBIs is limited by the history of environmental policy, a history that has not been changed by the advent of MBIs.

1.3 Regulatory Capture

Section 1.2 suggested that the very history of environmental policy in the UK is an obstacle to change. But, governments have a history of repealing past legislation in other areas of policy: why not in the environmental context? While it may seem politically simple to repeal one Act and replace it with another, in practice legislation acquires supporters who derive comfort from its existence. The process of "regulatory capture", whereby those who are regulated spend resources influencing the regulator, softening the process and determining the way regulation is interpreted, means that whatever legislation exists has a political constituency that is not easy to change. The regulators themselves may also see no purpose in change – they have been selected to implement the existing legislation and may well lack the expertise, vision or will to change it, especially if what is new threatens their own livelihoods.

A case study helps illustrate the problems. In an excellent paper, Sorrell (1999) analyses the reasons for the failure to introduce tradable sulphur dioxide permits in the UK. Some of the reasons can be regarded as "exogenous", i.e. relating to factors that were not part of environmental policy. Thus, there were developments in energy markets which resulted in a switch to low sulphur fuels, reducing the need for controls on sulphur emissions. But there were also conflicts of regulatory principles – trading simply did not fit with Integrated Pollution Control (IPC) which was still based on the BATNEEC philosophy which focuses on emission limits at individual emission sources. BATNEEC leaves no room for trading since every source is constrained to its "BAT" solution. To be effective in terms of cost savings, trading implies a relaxation of BATNEEC.

In terms of regulatory capture, Sorrell notes conflicts of regulatory culture. There was (and is) a tight knit "policy community" that is largely responsible for the implementation of policy. This community – basically operators and inspectors and excluding the public, central government and environmental groups – has a belief system into which MBIs simply do not fit. Tradable permits were not initiated by this community, nor would they have been since they would reduce the discretionary power residing in that community. Sorrell also argues that there was limited political backing for tradable permits. Support came from the then Department of the Environment but not from other ministries and certainly not the regulators. Even if the "exogenous" factors had not been present, Sorrell doubts that tradable sulphur permits would have been introduced.

Since this story was told, some things have changed. The policy community has, to some extent, begun to fray at the edges. Significantly, it is industry rather than government, which has played an enabling role only, that has initiated permit trading schemes for carbon – for example British Petroleum's internal trading scheme. In June 1999 the Emissions Trading Group (ETG) was formed, comprising some 40 UK companies plus government representatives. The ETG proposals were published in late October 1999 (ETG, 1999). One important provision, stressed in the ETG document (para 7.6 and Annex 9), is that industry expects government to ensure that participants are deemed to have met IPPC energy efficiency requirements without the need for site-by-site BAT standards being met. The ETG paper indicates that without this agreement, trading would probably be unworkable (Annex 9).

A second difference from the sulphur trading policy is that there is wider cross-department support in government for trading initiatives, although inter-departmental rivalry remains in that the Department of the Environment, Transport and Regions still competes with the Department of Trade and Industry and others, such as the Ministry of Agriculture with essential sectoral interests at heart.

But other features present at the time of the failed sulphur trading exercise are still present. The Environment Agency (EA), formed in 1996 from local authority waste management authorities, the National Rivers Authority and Her Majesty's Inspectorate of Pollution, is responsible for the implementation of environmental policy. Yet it still has barely a handful of economists out of some 10,000 employees. Even this small number of economists has shown only limited signs of wishing to engage the Agency on economic approaches to environmental policy. Nor is it clear that any initiatives among the economists will filter upwards to the top executives in the EA, none of whom, in any event, has an economics background – a characteristic that extends to the Board of the EA itself. As Helm (2000) notes:

The Environment Agency's reluctance to embrace CBA [cost benefit analysis] and economic instruments is not an accident. It the incentives of the Environment Agency's reflects management and employees. Scientists and engineers are unlikely to welcome the idea that pollution licences should be subject to detailed scrutiny of costs and benefits, and that economic valuations might help to determine the optimum level of pollution. Many current activities and decisions might be consequentially questioned. More threatening still are economic instruments, since their application removes much of the role of the experts in fixing and revising regulation, and would make the activities of some employees redundant (p. 26).

It would seem that the same lengthy history of traditional control that makes MBIs difficult to introduce, has also vested power in those who have the least understanding of MBIs and the least incentive to embrace them.

1.4 Inconsistent Policy

Contrary to the widespread textbook assumption that governments maximise some well-ordered social welfare function – amusingly characterised in the UK Labour Government's slogan of "joined-up government" – all regulatory regimes have an in-built tendency to adopt political objectives that are inconsistent. This is obvious once it is recognised that government is about compromise between lobbies that have often wholly divergent goals: environmental improvement versus international competitiveness, and protecting the vulnerable versus economic efficiency, for example.

Specific instances abound. The UK Government gave, albeit temporary, aid to the coal industry by preventing privatised electricity generators from adopting gas-fired stations, a policy that was inconsistent with Kyoto goals and which has since been rescinded. The domestic sector has been systematically ring-fenced from the design of energy taxes – e.g. the Climate Change Levy (CCL) and full VAT on energy (where it would

have come into conflict with fuel poverty goals and with the policy of reducing prices).⁵ The CCL is also not a carbon tax, precisely because, if it had been, it would have worked to the detriment of the coal industry. The price regulation system for utilities is also confusing with respect to environmental factors, some regulators arguing that it is not their duty to reflect environmental concerns in pricing formulae. The wider notion of competition and liberalisation of energy markets is not consistent with environmental goals, the former lowering prices, the latter requiring higher prices. Under the Utilities Act, the regulator OFGEM is instructed to promulgate the defence of the consumer first, and social and environmental responsibilities are secondary goals, with no guidance on what to do if they conflict, as they will. After a succession of water shortages in England, it is also odd to find legislation that makes the installation of water meters in households a voluntary matter, as if wastage of water confers no externalities on other users.

Helm (2000) sums it up well:

As long as objectives are not clearly spelt out, along with the painful trade-offs, the scope for policy opportunism and policy confusion remains considerable. The temptation to pick and choose among the components of sustainable development has proved irresistible, leaving voters confused as between the motives of revenue raising and general taxation, social/equity objectives and environmental protection. That, in turn, reduces their credibility. (p. 4).

The image of "joined up" government is that multiple political goals are consistent when they need not be. More clarity is needed on the tradeoff between goals, e.g. what environmental benefits are being sacrificed by making environmental policy less efficient than it could be.

Policy confusion also arises in the context of subsidies. It is difficult to see how much progress can be made on MBIs whilst significant sectors of economic activity are the subject of subsidies. Some subsidies remain in the energy sector, but the largest subsidies are to agriculture. The sheer scale of agricultural subsidies, over $\pounds 3$ billion in the UK, or some $\pounds 140$ per household per year, and the vocal nature of the lobbies mean that "subsidy culture" is deeply embedded and difficult to move. Farmers all too often speak as if they have a right to subsidy, a view that is re-expressed as a requirement for compensation whenever market or other conditions work to their disadvantage. Governments simply add to the image of inconsistency by surrendering to these demands, the only hopeful signs being the recent suggestions that, after a succession of crises, there has to be a fundamental rethink about the future of the agricultural sector in the UK. But it has been said before, and those who say it may never have had the experience of trying to implement it.

⁵ Yet, ultimately, households will pay a significant share of the costs because of the ability of industry to pass on cost increases, so that full protection of the domestic sector is an illusion

1.5 Who Lobbies for MBIs?

Lt is easy to identify the lobbies against MBIs, but who argues for them? The role of public information and countervailing pressures is weak in the UK. Some NGOs appear unsupportive, especially of tradable permits. This contrasts with the USA. Academic voices and some think tanks in the UK favour MBIs but do not act in a concerted fashion as they do in the USA, as the examples of Resources for the Future and the American Enterprise Institute show. More and better public information on pollution trends and hazards is needed. Policy oriented academic research is still limited and should be encouraged over more abstract concerns.

A number of countries have also had positive experiences with socalled Green Tax Commissions. Such expert groups have been able to positively contribute to arguments about the efficient design of policy. Taking this concept one step further would mean turning such commissions into more inclusive bodies by widening membership to all relevant stakeholders or their representatives. It could, perhaps, have been part of the UK's new Commission for Sustainable Development (CSD), but, regrettably, the CSD membership lists no economics expertise at all! It is therefore likely to be as ineffective as previous ventures such as the "Round Table" on Sustainable Development. Nor is it likely that this economic castration of the CSD is accidental. The UK Treasury has no interest in any independent body discussing tax affairs which it sees as exclusively its own concern.

1.6 The Race for the Baseline

Much of the debate about the virtues and problems of MBIs takes place in contexts where adversaries use different "rules of the game". The issue that most often gives rise to seemingly unresolvable debate is what we will call the "baseline issue". The baseline can be defined in terms of what would happen if a given policy instrument is not adopted. If the parties to the debate have different assumptions about what the baseline is, then it is hardly surprising that they will have different views about the desirability of a given regulatory instrument.

Consider an hypothetical tax on pesticides, one of the MBIs that the UK Government planned to introduce but which it has had to shelve. The alternatives to the tax are (a) no change at all in the status quo, i.e. no tax but no alternative regulation either; and (b) some alternative regulation. Each stakeholder will measure or judge their position with the tax (as they perceive it) relative to the baseline they assume. Farmers or the pesticides industry might, for example, assume that the alternative to the tax is no regulatory action at all. Regulators might assume that if there is no tax, there will have to be quantity restrictions, perhaps including bans on some pesticides. For the "losers" the loss is measured as the cost to them of the tax. Since this could be significant, farmers and industry may combine to lobby against the tax. For the regulator, the benefit is the environmental and health gains from pesticide reduction due to the tax compared to the gains from the quantity control. The outcome is one set of losers and one set of gainers. If, instead, the losers calculated the costs as the losses from the tax *minus* the losses from the alternative regulation they would otherwise have to tolerate, it is possible to get a very different outcome since both regulators may gain (they secure the policy goals) and farmers and industry may gain. The outcome is gain for all parties.

The illustration is of crucial importance since it shows how the framing of policy decisions can seriously affect the chances of securing adoption of the policy. Of course, what happens in practice is that those opposed to the tax are likely actively to seek to make sure that the baseline is the one they favour. In other words, they campaign against the tax but also, implicitly, against any form of incremental regulation. Manipulating the baseline is important in the context of MBIs because, if they are less expensive in terms of compliance than some "command and control" alternative, MBIs can be presented by regulators as the cheapest option, which should encourage acceptance of them as the appropriate measure. But this strategy will fail if either polluters believe they can influence the choice of baseline so that it effectively becomes one of the *status quo*, or polluters acknowledge that the MBI solution is initially the cheapest solution, but believe that it has risks of being more expensive in the future.

Of course, polluters may legitimately feel that MBIs are unacceptable in the long run, even though they may acknowledge that they are cheaper in the short run. The essential reason is that they may feel an MBI will be manipulated to their detriment in the future. For example, a tax may be raised beyond the level initially justified in environmental terms and be used for revenue raising purposes. More subtly, it is more difficult for polluters to "capture the regulatory process" when MBIs are used, and easier when CAC is used. This means that polluters use their lobbying activities to seek favour with the immediate regulators (an inspectorate, for example) and to soften the actual implementation of regulations. Consequently, while MBIs may be cheaper than CAC, even in the long run, the potential for regulatory capture could lead polluters to favour the CAC option.

It seems fair to say that governments often fail to get the baseline issue across strongly enough. The usual context will be one where some form of regulation has to be introduced, and the issue is which is the best form of regulation. Government therefore needs to establish early on what the options are. To some extent, this kind of "framing" of policy options has been successful. For example, if there was to be no climate change levy (CCL), the alternative would be some other form of regulation. The baseline cannot be "no action", because the UK is a signatory of the Kyoto Protocol which (once ratified) has emission reduction targets which are binding in international law. The industrial lobby against the CCL as originally formulated has been substantial. Those who have secured concessions have done so, however, on the basis that some alternative form of regulation - self-regulation via a negotiated agreement - must be adopted. Other policies have, however, failed at this first hurdle. The carbon/energy tax proposed by the European Commission, for example, was subject to a massive industrial lobby which succeeded because the instrument was presented as the sole choice, making it comparatively easy for the lobby to "select" the baseline, i.e. no policy at all.

To avoid incorrect baseline issues, it is essential that the objective of the policies should be transparent, and that those objectives should be communicated to all stakeholders in persuasive terms. The fiasco over the fuel duty escalator (FDE) in the UK is a clear example of a failure to make objectives clear. The FDE was originally introduced under the Conservative Administration as a "perpetual" surcharge on gasoline and diesel fuels, originally at 3 per cent over the Retail Price Index (RPI) (1993), then 5 per cent (late 1993), then 6 per cent (1997). In November 1999 it was cancelled as an *automatic* annual price increase, becoming not only discretionary but with future increases having the revenues hypothecated to improvements in public transport and the road network. In March 2000 all *real* increase in the FDE was cancelled and in November 2000 any increase at all was cancelled, which was tantamount to a real price decrease. The political background to these changes of intent included early pressure from the freight transport sector against rising diesel prices and, ultimately, illegal direct action by an unofficial clique of lorry drivers, supported by a smaller clique of farmers.⁶ Many factors contributed to the success of the protest, but one important one was the failure of the Labour Government to make it clear why the FDE existed.

In a statement to the House of Commons in 1999, the Chancellor of the Exchequer said that the FDE was needed to reduce the f_2 8 billion deficit inherited from the previous government. The remark caused confusion because the FDE was meant to be an environmental tax. Other statements referred to its environmental purpose. None made it clear that an environmental tax can be, and usually is, both environmentally oriented and a revenue raiser. Second, in the comparatively few public statements made about the autumn 2000 protests, Government argued that fuel duty could not be cut without sacrificing vital public expenditure. This statement was incontrovertibly correct. Every penny lost from fuel duty was a penny less available for public expenditure, or a penny that had to be made up somewhere else. One of the more remarkable features of the public and political debate during the "crisis" was the denial of this fact. A kind of Alice-in-Wonderland economics grew up: views were expressed to the effect that the Government was "awash" with tax and other revenues and hence could "afford" to cut fuel duty. They came perilously close to suggesting that the cost of reducing the duty was zero.⁷ Television stations ran public surveys asking respondents if they thought reductions in petrol prices were a good thing. Unsurprisingly, since no-one was reminded of the cost of reducing prices, substantial majorities declared that they were in favour of reducing prices!8 Government was weak in not rebutting these views more firmly. But they also generated confusion in arguing that the revenue was needed for general public expenditure rather than for environmental purposes. Again, technically, they were right. The FDE had never been ring-fenced. It was not an hypothecated tax in the true sense, though it would have become a partially hypothecated tax had it been allowed to continue. But the confusion gave the protesters an upper hand.

 $^{^{6}}$ The role of the farmers is interesting since they do not in fact pay fuel duty on on-farm transport

⁷ Indeed, the *Daily Mail* (July 3, 2000) managed the full transition. It declared that the Prime Minister's statement that "2 pence off petrol duty would be at the cost of schools and hospitals was 'bogus'', whilst an RAC spokesman was quoted as saying that Mr Blair's statement that "2 pence off petrol would cost £1 billion in lost revenues as 'disingenuous''!

⁸ This naïveté in constructing questionnaires is shared by others, however Many opinion polls and questionnaires ask people to say what is desirable without reminding them that their choices have opportunity costs

If FDE was a general tax and general tax revenues were high, why not reduce the FDE? If the FDE was an environmental tax, why did the government not say so more forcefully?9 And why did they not play the hypothecation card, having already announced that future real rises in the FDE would be hypothecated? It would have been a most apposite time to play that card: the railway system was being plunged into chaos and the need for more and quicker investment in public transport was never more evident. Instead, the lack of clarity gave ammunition to the anti-tax lobbies by making it look as if taxes explicitly introduced as environmental taxes were, in fact, simply revenue raisers. What was needed was a clear distinction between environmental taxes that also raise revenues, and hypothecated taxes that are environmental taxes that do not raise revenues. In its original form, the FDE was the former. In its announced November 1999 form it was partly the former and partly the latter. Perhaps it was judged too difficult to get the distinction across to the public, but it is hard to resist the view that Government did not know what the appropriate reaction to the protesters was.

The media also determine the perception of the baseline through their preoccupation with losers and indifference to winners. The focus on losers arises because, as one leading journalist put it: "the media have a societal responsibility to find the loser".¹⁰

"Finding losers" is part of the culture of journalism. Stories in which people or policies succeed, other than spectacularly, are not news. Illustrations of losers offered by journalists include "the motorist as victim" of the FDE, and "mothers unable to bath children" following the introduction of domestic water metering. Motorists may perceive petrol prices rising and associate the rise with government policy but not be aware of underlying changes in crude oil prices. In this context the problem is that fuel prices have several determinants in the market and in fiscal policy, and policy impacts are therefore obscured by other factors. Similarly, what matters in reality is expenditure rather than price, so that economising on fuel by travelling less could save expenditure. The focal point however is the price at the petrol pump, not how much motorists spend. Water meters may also save money by reducing wasteful uses of water without compromising hygiene. But the meter is a physical installation and few people compare water bills before and after metering. MBIs face formidable problems of media management. Whereas a command-and-control measure may cost everyone, firms and households, more than a policy based on MBIs, the command and control measures are "invisible" with respect to their effect on costs, MBIs are transparent they show up in a market price. MBIs raise costs so there will always be losers, and hence the media can always exploit the loser syndrome. Since good news is not news, the environmental benefits of MBIs are not news.

¹⁰ Roger Harabin, BBC *Today* Programme, personal communication, 1999

 $^{^9}$ They even had a study released in June 2000 which showed that heavy goods vehicles imposed substantial environmental external costs Arguably, these costs, around £28,000 for a single HGV approximate lorry VED and fuel duties, but the externalities excluded accident and congestion costs Excluding accident costs is arguably justified, but, while there is some debate about the relevance of congestion costs, most economists would argue that they are externalities Yet no effort was made to publicise the report – NERA (2000)

One final factor determining the baseline is countervailing power. Polluters are less likely to strive to establish a "no-action" baseline if they believe that in so doing they will lose face with the public or with their own employees. Many also pay close attention to NGOs. Governments may therefore influence the choice of baseline by encouraging countervailing power. One very effective measure is the public right to know through, e.g. pollution-release inventories. The same notion of countervailing power suggests that encouragement needs to be given to coalitions of "gainers" to counteract the influence of vocal "losers". As noted earlier, the case for MBIs has tended to lack a pressure group and hence countervailing power has not been present.

1.7 The Scarcest Resource of all

In terms of the number and variety of MBIs, the UK has made significant advances over the past decade. This much is to be welcomed, and, while the Conservative Governments laid the foundations for the switch in policy towards an economic-based approach to environmental improvement, the Labour Government has shown considerable determination in moving this policy forward. But the events of 1999/2000 have tended to show that the "political grip" on environmental policy has not been as strong as it should have been. It is possible that the abandonment of the FDE has done only limited damage to the cause of MBIs - it seems unlikely that similar opposition will arise to taxes and other economic instruments in other sectors. Unfortunately, the failure to retain the FDE was a failure in one of the two most important sectors of all - transport, the other being agriculture. Unless the transport sector is revolutionised in terms of the public/private split, then the very many externalities emanating from it - noise, congestion, accidents, local and global pollution, and social impacts - cannot be addressed. It is in this sense that the tide may have turned against MBIs and the future of environmental policy will be all the worse for that.

One other feature of the environmental debate gives rise for serious concern. Politics is, of course, about compromise and keeping stakeholders reasonably content. When the conflict is between environmental quality and these political concerns, the environment seems, on balance, to be the loser. Few other policy areas seem to attract the lobbies associated with environmental policy and MBIs in particular. No doubt this is because environmental policy is pervasive: it affects costs in industry and households alike. But the evidence suggests that the anti-policy lobbies are out of proportion to the economic impact of environmental policies: all the evidence suggests that environmental policy has little or no impact on macroeconomic performance or competitiveness. Why then should there be such a fuss when MBIs are announced? One, possibly cynical, answer has to be that the lobbyists feel they can succeed and that they can succeed fairly easily by shouting quickly and loudly. If that is their perception it has to have a foundation and that foundation is that the commitment of Government to environmental goals is not as strong as the political rhetoric suggests it is. In short, and paradoxically, we have a big debate about environmental policy in the UK because it is not a priority for the main players. Unfortunately, the Labour Government's surrender to the

fuel protesters may simply have confirmed the adage that the scarcest resource of all is political will.

REFERENCES

- EMISSIONS TRADING GROUP (ETG), 1999. Outline Proposals for a UK Emissions Trading Scheme, ETG and Advisory Committee for Business and the Environment: London.
- HELM, D., 2000. "Objectives, Instruments and Implementation" in D. Helm (ed.), *Environmental Policy: Objectives, Instruments and Implementation*, Oxford: Oxford University Press, pp. 1-28.
- NERA, AEA TECHNOLOGY and TRI, 2000. Report into Phase 2 of the Study into Lorry Track and Environmental Costs, London: DETR.
- OECD, 1999. OECD Environmental Data Compendium 1999. Paris: OECD.
- PEARCE, D.W., 2001. Trucks, Tractors, Trains and Trash: Problems and Progress with Britain's Economic Approach to Environmental Policy, CSERGE-UCL, available from the author on request: d.pearce@ucl.ac.uk.
- PEARCE, D.W., 2000. "Technology-based Environmental Standards", in D. Helm (ed.), Environmental Policy: Objectives, Instruments and Implementation, Oxford: Oxford University Press, pp. 75-90.
- PEARCE, D.W. and D. HELM, (forthcoming). Green Budget Reform: Market-based Environmental Policy in the United Kingdom (provisional title), to be published 2002.
- PEARCE, D.W., E. BARBIER, and A. MARKANDYA, 1989. *Blueprint for a Green Economy*, London: Earthscan.
- RUSSELL, C. and P. POWELL, 1996. *Choosing Environmental Policy Tools: Theoretical Cautions and Practical Considerations*, Washington DC: Inter-American Development Bank.
- SORRELL, S., 1999. "Why sulphur trading failed in the UK" in S. Sorrell and J. Skea (eds.), Pollution for Sale: Emissions Trading and Joint Implementation, Cheltenham: Edward Elgar, pp. 170-207.
- UK GOVERNMENT, 1990. This Common Inheritance: Britain's Environmental Strategy. Cm 1200, London: HMSO.

2. ECONOMIC INSTRUMENTS FOR ENVIRONMENTAL MANAGEMENT: EXPERIENCE IN OECD COUNTRIES

Christian P. Averous and Heino von Meyer¹¹

2.1 Introduction

I his paper provides a brief overview on key findings concerning the use of economic instruments in environmental policies aiming at environmental pollution control, natural resource management and sustainable development. It first summaries main conclusions from the first cycle of OECD environmental performance reviews, which covered all OECD member countries and a few non-member countries. The Irish Environmental Performance Review was published in 2000. It then focuses on two examples of economic instruments that have been studied in the most recent reviews: green tax reform (Germany) and tradable permits (Iceland). The paper also relies on basic analytical work undertaken by the OECD Environment Directorate devoted to economic instruments (see References).

¹¹ The authors are respectively Head of Division and Principal Administrator, OECD Environment Directorate The opinions expressed in this document are those of the authors and do not necessarily reflect those of the OECD The authors are grateful for valuable comments from anonymous reviewers and the editors

2.2 Increasing the Cost-Effectiveness of Environmental Policies Getting more economic thinking into environmental policies has increasingly been seen as necessary to improve the cost-effectiveness of environmental policies, and to carry out more demanding policies without necessarily requiring any growth in financial resources. A corollary, which has been at the heart of the OECD Environmental Performance Review programme and is now receiving the attention of Member countries' environmental policy-makers, is: Are governments reaping maximum benefits from the substantial resources devoted to environmental management? The move towards better integration of environmental concerns in economic and sectoral decision-making began to produce further gains in environmental effectiveness and economic efficiency in the 1990s, and to contribute to the pursuit of sustainable development in various economic sectors over the longer term.

ENVIRONMENTAL EFFECTIVENESS OF REGULATIONS

Since the 1970s, regulatory measures have been used extensively, and effectively, to achieve a basic level of environmental quality. This level has been reached progressively, mainly by abating pollution from *point sources* and by adopting appropriate prevention and control mechanisms for chemicals and hazardous products. During the 1990s, significant improvements were achieved in monitoring, enforcement and compliance. However, there is great variation among OECD member countries in the overall environmental effectiveness of environmental policies. Further, regulatory approaches, while effective, have not always delivered results at least cost (i.e. have not always been efficient).

Much often remains to be done to streamline environmental legislation, promote pollution prevention, and integrate pollution control procedures across different environmental media (e.g. through "one-stop shop" arrangements to simplify permitting procedures concerning environmental obligations of industrial plants). Similarly, there are opportunities to improve environmental management at firm level (e.g. improved operation of waste water treatment plants, improved environmental management within small and medium-sized industrial plants, more cost-effective clean-up of contaminated sites).

TOWARDS MORE COST-EFFECTIVE MIXES OF REGULATIONS AND OTHER INSTRUMENTS

There is a greater recognition that if future environmental challenges are to be met cost-effectively, regulatory command and control approaches will need to emphasise pollution prevention, be made more flexible, and be used in conjunction with other policy instruments to a greater extent than at present. This awareness stems from:

- (i) the need to respond to, and take advantage of, rapid technological change;
- (ii) potential savings in pollution abatement costs arising from a shift towards cleaner technologies;
- (iii) the growth of expenditures on environmental protection at national level and at firm level;
- (iv) the need to reduce current budget deficits and public debt; and

 (v) concern about the competitiveness of enterprises operating in the international market.

The following changes have been emerging.

First, regulatory instruments, which will undoubtedly need to remain at the core of environmental policies, are being supplemented with a range of economic instruments (e.g. charges, taxes, tradable permits, depositrefund schemes, non-compliance fees, performance bonds, liability payments, subsidies for environmental protection) and a range of societal instruments (e.g. public consultation and participation, environmental information, and environmental education and training) to solve environmental issues in a more cost-effective way.

Second, partnerships with diverse stakeholders (e.g. industrial firms, environmental NGOs, local governments and communities), together with goal setting and performance-oriented accountability, help delegate decision-making concerning the most cost-effective responses, with innovative strategies and further progress often resulting. In a growing number of countries, environmental policies are now designed to achieve both qualitative and quantitative goals and targets. Goal-oriented policies have, in many cases, promoted greater accountability and more resultoriented actions.

PROGRESS TO DATE IN OECD COUNTRIES

2.3 Fostering Stronger Market Integration: Use of Economic Instruments

The first cycle of reviews indicates that all Member governments have achieved satisfactory results with the use of regulatory instruments to improve environmental protection. Improvements to the traditional command and control approach have been introduced through integrated permitting systems and other examples of an overall multimedia approach. The command and control approach is now being supplemented with other instruments. It is generally accepted that certain limitations inherent in regulatory measures can be overcome by employing a mix of instruments, i.e. a wider use of economic instruments, voluntary agreements, etc.

The Environmental Performance Reviews have also shown that governments recognise the need to give a greater role to the market in environmental policy, and to apply the polluter-pays and user-pays principles more fully. In addition, many OECD governments recognise the importance of moving towards full internalisation of environmental costs while acknowledging the economic and political difficulties of achieving this goal. Policy responses being considered and introduced include: wide application of the polluter-pays and user-pays principles, introduction of pollution charges and natural resource fees, taxes on polluting products and processes, and removal of subsidies for environmentally harmful practices. These increase the cost borne by polluters, induce more costeffective pollution prevention measures, reduce the burden on the public budget, and promote a move towards production and consumption of less polluting goods. As a result, taxpayer and central government expenses are gradually being shifted to private firms and households that pollute or use natural resources.

Progress has been achieved in some countries with the introduction of more economic instruments (e.g. charges, fees and taxes related to environmental purposes, deposit-refund systems) (Tables 2.1 and 2.2 at the end of this chapter, and Annex 2.1). Economic instruments such as transferable fishing quotas are being used in a few countries and have achieved good results where total fishing quotas were not too high. Tradable emission rights have been used successfully to reduce SO₂ emissions and are being tried in other areas. New instruments have been introduced that combine economic and regulatory instruments (e.g. new systems for the reduction of packaging waste, extended producer responsibility) or involve voluntary agreements and eco-label programmes. Environmental funds have been set up in a number of countries as a means to finance expensive long-term environmental plans and to collect various charges, compliance fees, fines and external support (aid).

The Environmental Performance Reviews have also demonstrated that governments are making efforts to reduce general subsidies in a number of economic sectors, such as energy, transport and agriculture, while taking social considerations into account. Such subsidies tend to distort production and consumption patterns; in addition, they may have detrimental effects on the environment by stimulating overuse of environmental goods or resources or producing greater environmental damage, such as land erosion, groundwater exhaustion or pollution, and traffic congestion and air pollution. Nevertheless, certain subsidies (e.g. for public transport, cleaner technology and waste water treatment facilities) can have beneficial consequences for the environment. Green taxes have been introduced to protect the environment by discouraging pollution, and to promote other government policies by providing necessary funding (e.g. for reducing the cost of labour). In other cases, the tax revenues are recycled to the group of industries being charged or to the citizens. Combining economic incentives for the protection of the environment with financing of socially desirable activities is receiving greater support.

FURTHER PROGRESS TO BE MADE IN OECD COUNTRIES

Subsidies are provided by many countries in several economic sectors (e.g. transport, energy, agriculture, fisheries, forestry) to promote economic and social goals other than environmental and economic efficiency. Decreasing or removing environmentally damaging subsidies should bring double dividends in many cases: less public spending and less environmental damage. Similarly, it is expected that a shift from tax on labour towards a tax on natural resources use and pollution will help protect the environment while stimulating employment. The effect of these measures may be marginal in wealthy countries with tight labour markets, but could be very significant in less affluent member countries with high unemployment.

In addition, there remain many examples of users who do not pay, individually, the full cost of the services they receive. For instance, households consuming drinking water do not pay the marginal costs of drinking water provision and waste water treatment, and thus overuse a resource that is under strain. National governments advocate the user-pays principle, but local authorities do not necessarily follow national policies. Water pollution control and waste water infrastructures are still supported with public money, reducing the amount charged to users. Irrigation water is provided at highly subsidised rates and is abstracted without restraint, sometimes causing river beds or aquifers to dry up. Similar examples of environmentally harmful price distortions are found in relation to transport and energy, leading to excessive use of the goods and services being subsidised and greater environmental damage.

Full implementation of the polluter-pays and user-pays principles is often very desirable from an environmental and economic point of view. However, decreasing subsidisation could have negative social implications (e.g. resources which had been freely available might become unaffordable for some population groups in member countries). Greater attention needs to be given to the social effects of environmental policies, and special measures to make these policies more socially acceptable should be considered.

There remain serious practical difficulties in fully internalising environmental damage costs, and in organising compensation for victims of serious environmental damage. The public and industry tend to claim that, in principle, they favour charging polluters. However, in practice, considerable work needs to be done to increase their sensitivity to and acceptance of the fact that they should bear the costs of the environmental goods and services they use, as well as of the fact that increasing the prices of natural resources will help make it possible to preserve these resources for current and future generations.

MARKET INTEGRATION: MAJOR POLICY DIRECTIONS AND CHALLENGES

From the first cycle of OECD Environmental Performance Reviews, the following conclusions and recommendations emerged: the polluter-pays principle and user-pays principle should be applied more consistently; subsidies that have detrimental effects on the environment should be eliminated as far as possible; economic instruments should be used more often to promote cost-effectiveness, and to guide producer and consumer behaviour; consideration should be given to shifting the tax burden from labour to natural resources use and pollution; special measures should be introduced to cope with social problems arising from the removal of subsidies on natural resources use; tradable permit systems for emissions and for resources use should be developed at national and international levels.

2.4. Selected Recent Developments Over the last decade a "new generation" of economic instruments has developed in OECD countries, in the form of an increasing use of environmentally related taxes. The "greening" of tax systems in a number of member countries has generally followed three complementary approaches. First, the introduction of new environmentally related taxes, generally applied on environmentally harmful products such as pesticides, fertilisers, batteries, motor vehicles, or waste products. Second, a restructuring of some existing taxes with a strong environmental relevance (e.g. energy products), to include an environmental component; for instance, a CO_2 tax on energy products has been introduced in Denmark, Finland, Norway, Sweden, the Netherlands, and the UK. Third, the modification or removal of tax provisions and subsidies with potential detrimental effects on the environment (e.g. agriculture subsidies, tax provisions in the transport sector). Some countries have implemented more comprehensive green tax reforms, consisting primarily of reducing or eliminating certain taxes (e.g. reduced income taxes or social security contributions), while introducing new environmentally related taxes, but without increasing the overall tax burden.

In the early 1990s, the Nordic countries (Finland, Norway, Sweden, Denmark,) were forerunners in introducing green tax reforms (Box 2.1). Subsequently other countries followed, like the Netherlands (1995), the UK (1996), Italy (1998) and Germany (1999).

Box 2.1: Green Tax Reforms (First Wave)

- Finland was the first country to introduce taxes specifically targeting CO₂ emissions. A mostly uniform carbon tax on fossil fuels (albeit with exemptions e.g. for fuels used as reduction agents in metallurgical processes) was introduced in 1990 but, later on, additional exemptions and refund mechanisms were introduced to favour energy intensive industries, and taxation of electricity was moved from fuel usage in power plants to the consumption stage. The revenues raised from green taxes have been used to partly offset revenue losses stemming from cuts made in taxes on labour.
- Norway followed with a CO₂ tax on mineral oils in 1991. A later "Green Tax Commission" that presented its report in 1996 placed major emphasis on the possibility of achieving a "double dividend". Due to a favourable employment situation when the government presented its follow-up proposals to the Parliament in 1998, less emphasis was then placed on the double dividend issue; however part of the revenue of these taxes has enabled a reduction in income taxes and increased support for energy saving investments and renewable energy sources.
- Sweden introduced a major tax reform in 1991 in a strict revenue neutral context. A significant reduction in income tax was offset by new environmentally related taxes on carbon dioxide and sulphur, by a restructuring of energy taxation and by a broadening of the VAT tax base. At the same time energy taxes levied on industry were significantly reduced. In the budget for 2001, tax increases on diesel, heating oil and electricity were combined with tax cuts, including lower income taxes and social security contributions.
- Denmark introduced a CO₂ tax on fuels in 1992 and has engaged in a general reform of its tax system with a continuing evolution of energyrelated taxes planned until 2002. The main objectives of the reform are: the reduction of marginal tax rates in all income brackets; the elimination of a series of loopholes in the tax law; and a gradual transfer of tax revenue from income and labour to pollution and scarce environmental resources. However, many of these taxes have

numerous exemptions and a complicated structure that may reduce their environmental effectiveness.

- The Netherlands introduced a general fuel tax in 1988 and a number of other environmentally related taxes, for example on waste, groundwater, and a new regulatory energy tax in 1995 and 1996. A second Green Tax Commission was established in 2000 in order to make proposals for a third round of green tax reform to be implemented in 2001.

ECO TAX REFORM IN GERMANY

In 1999, Germany launched an ecological tax reform as one element in a more general restructuring of the tax system. It aims at obtaining a double improving environmental performance dividend: while reducing unemployment. Increased energy prices would reduce energy intensity and improve resource productivity in general; lower labour costs would improve conditions for maintaining and creating employment. The eco-tax reform is meant to be revenue neutral. Receipts from increased energy taxes are to be used to reduce contributions to the statutory pension scheme, normally financed equally by employers and employees. This reform is designed to reverse the tendency, over the last three decades, for the share of labour taxes to increase continuously (up to 66 per cent of total tax revenue) while that of environment related taxes and charges has remained comparatively small (under 10 per cent) and even fallen in recent years.

The pros and cons of eco-taxation have long been discussed in Germany. Various concepts have been put forward, including those of environmental NGOs and the scientific community. In 1998, ecological tax reform became a top priority of the new coalition government. Its implementation constitutes very significant progress in explicitly integrating environmental concerns in fiscal policies. Ecological tax reform is being implemented in several steps up to 2003. In April 1999, mineral oil taxes were increased and a new electricity tax was introduced. At the same time, contributions to the pension scheme were reduced by 0.8 percentage points, to 19.3 per cent of chargeable income. Between 2000 to 2003, tax rates will increase annually for motor vehicle fuel and electricity.

There is scope for refinement, of course, particularly with respect to defining objectives, designing and balancing taxes, and the multiplicity of concessions. It cannot be assumed that both objectives (improving environmental performance and reducing unemployment) will always be in total harmony, at least from a dynamic, long-term perspective. The guidance function of the tax, which aims at steering economic actors towards environmentally sound behaviour, may eventually conflict with its revenue raising function, meant to generate funds for social policy. Furthermore, with respect to the environmental dimension of the tax reform, there are at least two objectives: achieving energy savings and reducing CO_2 emissions. Clarification of policy objectives and priorities should help in monitoring progress and assessing performance.

When tax rates were set, it appears that more attention was focused on the revenue raising function of eco-taxes than on their potential to motivate more environmentally sound behaviour. Firms and households may, in response to taxation, eventually adjust to more environmentally beneficial production and consumption modes (using new technologies with less energy and raw materials input or pollution output), thus producing comparatively less tax revenue for lowering ancillary labour costs.

The steering capacity of the German eco-tax reform, its ability to achieve environmental improvements, should not be overestimated. In 2003, the reform is expected to result in redistribution of some 2 to 3 per cent of total German tax revenue. Assuming price elasticities for fuel demand of -0.2 to -0.3, potential reductions in demand are likely to be in the order of 3 to 5 per cent, compared to a business as usual scenario of prolonged trends. The estimated tax-induced reduction of CO2 emissions is about 9 million tonnes, or 2 per cent of total emissions; over one-half of this amount would come from reductions in passenger traffic emissions. Between 1991 and 1998, mineral oil tax rates increased over 60 per cent, from DM 0.60 to DM 0.98, while the new reform represents an increase of 30 per cent by 2003. However, taxes are not the only component influencing energy prices. In 1999, the price of crude oil almost tripled (from US\$ 9 to US\$ 26/barrel); in 2000, exchange rate effects (Euro/US\$) had a far greater impact on fuel prices than did eco-taxation. For electricity use the eco-tax reform has even less steering potential. Despite the introduction of the electricity tax, electricity prices dropped dramatically in 1999 as the first steps were taken towards liberalisation of the electricity market.

The environmental guidance function of the German eco-tax reform is weakened by a number of exemptions and concessions limiting the tax burden for industry and agriculture. These are primarily motivated by competition concerns, and by the desire to avoid negative trade effects and to favour beneficial types of energy production. The concessions are neither environmentally effective nor economically efficient: different energy sources are taxed differently, without taking account of variations in actual or potential environmental impacts or potential development opportunities. Power generated by oil and gas is subject to the mineral oil tax and electricity tax, while that generated by coal, nuclear plants and renewable sources is taxed only once. Revenues from taxation of electricity from renewable energy finance a programme to support the market penetration of such energy sources. If the environmental relevance of energy sources is measured in terms of CO₂ emissions alone, the marginal tax burden for 1 tonne of CO₂ ranged from DM 0 to DM 36/t CO₂ in the first year (1999) and will be between DM 0 and DM 549/t CO2 in 2003. The tax exemption for coal, largely motivated by social objectives, creates no incentive to substitute less polluting sources for this emission intensive energy source. Tax exemptions and reductions are also seen as a means to preserve the international competitiveness of industrial branches, and as being necessary until major competitors move in the same direction. Modulating tax reductions, taking into account the competitive position of these branches, should be considered.

Assessment of the social implications of German eco-tax reform must distinguish several effects: the increased tax burden; the compensatory effect of lower social security contributions; repercussions of various tax exemptions; the induced effects of employment changes; and, of course, positive impacts on health and the environment. Finally, the overall effects of the broader tax reform bundle, of which the eco-tax is only one component, should not be ignored.

Overall, the distributive effects of the eco-tax reform are limited, not least because its steering function is limited. For almost all branches of industry, the additional tax burden is less than 1 per cent of their turnover and the compensation resulting from reduced pension scheme contributions is higher; thus, their net balance is positive. Agriculture and the retail and transport sectors face a strongly negative balance. Households bear the main tax burden: their tax rate is five times higher than that of energy intensive industries. Most households benefit from compensatory reductions in the amount of their social security contributions, but some individuals do not, such as unemployed or nonemployed transfer recipients (e.g. pensioners), civil servants and the selfemployed.

Even for low-income households, however, the change in disposable income will rarely exceed 1 per cent. If induced employment effects of the reform are considered, the picture looks even better since the reform will improve the situation of the unemployed in particular. For pension recipients the disadvantage will only be temporary, as pensions will automatically be adjusted according to the development of net incomes in general. Households receiving social assistance will be able to claim higher allowances for increased heating costs. In addition, electricity used for household heating is taxed at only half rate.

The employment effects of the reform will depend on the outcome of wage negotiations. If they neutralise the incentive effects, additional jobs are unlikely to be created. Model calculations suggest that over the period 2000 to 2005 the tax component of the reform would lead to a loss of 17,000 jobs annually, while the reduction in ancillary labour costs would result in an additional 93,000 jobs. In the longer term, the net employment effect (of the reform compared to a business-as-usual scenario) is estimated to be in the order of 50,000 jobs.

TRADABLE PERMIT SCHEMES

Transferable or tradable permits (TPs) are increasingly considered as opportunities for cost-effective pollution control and natural resources management. They are environmentally effective because they are based on the setting of specific physical goals or quantified emission or extraction limits, guaranteeing the environmental quality or limits specified. TP systems can also be economically efficient, in that they minimise the overall cost of compliance by encouraging the regulated agents that can abate pollution and/or conserve resources more cheaply to do so first, while allowing those with higher costs to opt for buying additional permits/allowances instead. They also provide greater flexibility for regulated agents in their choice of means for achieving the environmental objectives. Finally, depending on how the TP scheme is designed, they can also ensure better control over the distributive effects of policies, achieving desired income distribution or transfers among different groups through several methods of initial permit allocation. Four main types of tradable permits can be distinguished (Table 2.3 at the end gives more detail):

- *emission reduction credits*: acknowledgement at the end of the period of the achievement of an emission or abstraction level below the one which had been authorised for a given agent,
- *quotas* (cap and trade or minimum limits and trade): a quantified ceiling or floor assigned to agents for a given period,
- *averaging*: the competent authority setting average limit values for an entire range of similar products manufactured by firms within the same industrial branch,
- *transferable usage rights*: formally regulating access to resources that are freely available, organising the regulation of the use of resources whose ownership is shared, or in the case of building and construction rights, alleviating the private property restrictions from the standpoint of environmental objectives.

While in the right circumstances and with careful design TP schemes can have the qualities described above, there are a number of issues that should be considered when deciding whether to use tradable permit schemes or another policy instrument:

- generally, TPs are less likely to have a negative impact on competitiveness compared with regulatory approaches, but each case needs to be examined carefully with respect to the initial permit allocation and fiscal redeployment to gauge the full effects on competitiveness and market power,
- the compatibility or complementarity of the proposed TP system with existing legal and institutional frameworks, regulatory regimes, and other instruments that are already in place such as taxes and duties or negotiated voluntary agreements,
- the additional administrative costs and other transaction costs involved in establishing and running the scheme need to be carefully assessed,
- the distributive effects arising from the implicit sharing of property rights over the environment among the government, firms responsible for pollution and/or resource extraction, and citizens or residents of the concerned community,
- the political and social acceptability of the controversial concept of the "right to pollute" for firms that are allocated TPs under the scheme and, depending on the allocation mechanism chosen, of the potential windfall gains (e.g. from grandfathered TPs).

Until now, only a few countries have functioning TP schemes in place. Many countries have considered proposals for TP programmes, and have often reached advanced stages in the public decision-making process, stopping just short of a final decision to adopt them for implementation. The process of designing and successfully launching a TP system requires political will, awareness by all the actors involved, and often improving – or even overhauling – the existing regulatory and institutional framework.

Key elements in regulatory and institutional reform required to facilitate introduction of a TP system are:

 a shift from regulations directing particular technology choices to the formulation of physical constraints, such as ambient air/water quality standards, that are more in-line with environmental objectives and offer greater flexibility in the choice of means to achieve compliance,

- a shift from environmental standards expressed in terms of unit and concentrations values to those expressed as absolute/mass values (e.g. ceiling or quotas by period),
- assignment of responsibility for verifying policy implementation to independent administrative authorities whose long-term mission would be to ensure compliance with regulations and to develop transfer activity and fair transactions.

TRADABLE FISHING QUOTA IN ICELAND

Iceland has established a tradable permit system (ITQ, individual transferable quota) to improve management of fish resources. It reveals some of the characteristic challenges in designing such systems. The ITQ system is based on vessel catch quotas, calculated as shares in the national total allowable catch (TAC), which for a given year is decided on the basis of scientific recommendations. The quotas are permanent, perfectly divisible and fairly freely transferable. The allocation of quota shares for each vessel was based on its share in the catch of each stock in the three years leading up to the establishment of individual vessel quotas for fishing of that stock. For the major groundfish stocks, this was the period 1981-83. A vessel can transfer some of its quota between fishing years but its quota is lost if it catches less than 50 per cent of its total quota, measured in "cod equivalents", in two subsequent years. There is also a requirement that within the year, the net transfer of quota from any vessel must not exceed 50 per cent.

With the introduction of the individual transferable quota (ITQ) system, fish catches have been kept within the limits set. However, both the fishing and processing parts of the sector have become more concentrated. Quotas have "migrated" among regions. An increasing amount of fish is processed on board fishing vessels, further reducing supply of raw material to land-based processing installations. Fishing quotas are in the hands of a smaller number of firms: 561 firms in 1999, down from 1,071 in 1991. Employment in fishing and fish processing decreased by 12 per cent between 1990 and 1998.

The increasing sophistication of quota trading, new markets (such as that for "flying fish" shipped fresh by air), increased at-sea processing and the growing use of non-Icelandic labour have weakened traditional links between fishers, processors and their communities. Some fishers, processors and communities have prospered more than others. Following a string of complaints and court cases on the fairness of the ITQ system, a Supreme Court decision in December 1998 prompted the setting up in 1999 of a special committee to evaluate the Icelandic fishery management system, including the distributional impact of quota allocations. The Althing (Parliament) has established a pricing authority to address concerns about payment for the lease of fishing quotas by vessel owners and crew. Increased transparency in the public debate on the fishery management system, including on quota leasing arrangements and their funding, is needed so that the concerns of various stakeholders can be addressed.

ANNEX 2.1: ECONOMIC INSTRUMENTS: DEFINITIONS

- *Emission charges:* direct payments based on the measurement or estimation of the quantity and quality of a pollutant.
- User charges: payments for the cost of collective services. They are primarily used as a financing device by local authorities e.g. for the collection and treatment of solid waste and sewage water. In the case of natural resource management, *user fees* are payments for the use of a natural resource (e.g. park, fishing, or hunting facility).
- *Product charges*: applied to products that create pollution either through their manufacture, consumption, or disposal (e.g. fertilisers, pesticides, or batteries). Product charges are intended to modify the relative prices of the products and/or to finance collection and treatment systems.
- *Tradable permits* are based on the principle that any increase in emission or in the use of natural resources must be offset by a decrease of an equivalent, or sometimes greater, quantity. Two broad types of tradable permit systems are in operation: those based on emission reduction credits (ERCs), and those based on *ex ante* allocations ("cap-and-trade").
- *Deposit-refund systems*: payments made when purchasing a product (e.g. packaging). The payment (deposit) is fully or partially reimbursed when the product is returned to the dealer or a specialised treatment facility.
- *Non-compliance fees:* imposed under civil law on polluters who do not comply with environmental or natural resource management requirements and regulations. They can be proportional to selected variables such as damage due to non-compliance, profits linked to reduced (non-) compliance costs, etc.
- *Performance bonds:* used to guarantee compliance with environmental or natural resources requirements, polluters or users may be required to pay a deposit in the form of a "bond". The bond is refunded when compliance is achieved.
- Liability payments: payments made under civil law to compensate for the damage caused by a polluting activity. Such payments can be made to "victims" (e.g. in cases of chronic or accidental pollution) or to the government. They can operate in the context of specific liability rules and compensation schemes, or compensation funds financed by contributions from potential polluters (e.g. funds for oil spills).
- *Subsidies*: all forms of explicit financial assistance to polluters or users of natural resources, e.g. grants, soft loans, tax breaks, accelerated depreciation, etc. for environmental protection.

COUNTRY	Charges	Tradable permits	Deposit- refund systems	Non- compliance fees	Performance bonds	Liability payments	Subsidies
Australia	•	•	•		•		•
Austria	•		•				•
Belgium	•						
Canada		•					
Canada (Quebec)	•		•		•	•	•
Canada (Ontario)		•					
Canada (New							
Brunswick)	•		•	•	•		•
Canada (British							
Columbia)	•		•				
Canada (Alberta)	•				•		
Czech Republic	•		•	•			•
Denmark	•	•	•			•	•
Finland	•		•			•	•
France	•	•					•
Germany	•					•	
Greece	•			•			•
Hungary	•		•	•			
Iceland	•		•				
Ireland							
Italy	•		•				
Japan	•					•	•
Korea	•		•	•			
Luxembourg							
Mexico	•		•				
The Netherlands	•		•				•
New Zealand							
Norway	•		•	•			•
Poland	•	•	•	•			•
Portugal							
Spain							
Sweden	•		•	•		•	•
Switzerland	•	•					•
Turkey	•		•	•		•	•
UK							
US	•	•	•		•	•	•

Table 2.1: General Overview of the Use of Economic Instruments for Pollution Control
(Excluding Taxes)

Note: based entirely on questionnaire replies and the EPA report on economic incentives for the US (Anderson et al., 1997); non-respondents are entered in bold

Source: Economic instruments for pollution control and natural resources management in OECD Countries: A survey, OECD, 1999

COUNTRY	Water quantity	Fisheries	Forestry	Wetlands	Land/soil	Natural species/ wildlife
Australia	•	•				•
Austria	•		•		•	•
Belgium						
Canada		•				
Canada (Quebec)		•	•	•	•	•
Canada (Ontario)						
Canada (New						
Brunswick)						
Canada (British						
Columbia)						
Canada (Alberta)	•		•			•
Czech Republic	•		•		•	•
Denmark	•		•	•	•	•
Finland		•	•		•	•
France	•		•		•	•
Germany	•					•
Greece	•				•	•
Hungary	•	•	•		•	•
Iceland		•	•		•	•
Ireland						
Italy	•					
Japan	•					•
Korea			•			•
Luxembourg						
Mexico	•					•
the Netherlands	•	•	•		•	•
New Zealand						
Norway*						
Poland	•		•			•
Portugal						
Spain						
Sweden	•	•	•	•	•	•
Switzerland			•	•	•	•
Turkey						
UK	•		•	•	•	•
US		•		•	•	

Table 2.2: General Overview of the Use of Economic Instruments for Natural Resource Management

Note: based entirely on questionnaire replies and the EPA report on economic incentives for the US (Anderson *et al.*, 1997); non-respondents are entered in bold

* Indicates countries that responded, but not on instruments for natural resource management

Source: Economic instruments for pollution control and natural resources management in OECD Countries: A survey, OECD, 1999

Table 2.3: The Four Types of Transferable Permit Schemes

Credits Quotas Averaging Usage or					
Ciedits Quotas Averaging Usage of	r	aging	Averaging	Quotas	Credits

				abstraction
				rights
Basic concept	Baseline and credit	Cap and trade or minimum limits and trade	Average product requirements	Individual property or user rights
Physical basis	Reductions below an agreed baseline	Total number of permits	The entire product range of a firm	Resource use on the basis of free access or common property
What can be transferred	Only the credits for reductions, defined in absolute terms, can be transferred.	Permits are transferable in full.	Internal compensation can be applied between different products for a single firm. External transfers can take place between firms that exceed the average limit value and those that fall below it.	Different components of rights can be transferred separately.
Allocation	Credits are created by the difference between actual performance and an agreed baseline. They can be observed ex post or assigned ex ante if they are perfectly predicted.	Quotas are allocated by a public authority in the form of quantified minima or maxima.	Average limit values are set by an administrative authority. The volume of transferable permits depends on the production level for each product in the range.	Rights are defined by a public authority or a local community.
Relationship with the regulatory regime	May be phased in as a way of introducing flexibility into an existing regulatory system.	Provision must be made for introducing the transferable quotas into the regulatory system from the outset.	May be phased in as a means of introducing flexibility into a product standardisation regime.	May be developed on the basis of traditional systems of resource use or as a substitute for them.
Conditions of participation	Voluntary: sources can simply comply with the baseline requirements without participating in the validation and trading of credits.	Mandatory in that the specified minima or maxima must be complied with even if there are no transfers. Possible provisions for voluntary opting- in or early programmes.	Mandatory: compliance with regulatory requirements depends on the average performance of products in the range. Participation in external transfers is voluntary.	Mandatory in that the new rights are binding on all parties.
Examples	The US federal offset programme to control local air pollution requires new sources to obtain credits from other existing sources.	The US Acid Rain programme sets an annual maximum emission level for the power generating sector, individual allowances, and a national perimeter within which quotas can be traded.	The mobile source emissions programme in the US. Since 1998 manufacturers of boat engines must reduce total hydrocarbon releases from new engines sold on the market by 75% over a 9 year period.	New Zealand uses transferable individual quota schemes for the management of 33 species of fish.

Source: Domestic Transferable Permit Systems for Environmental Management: Design and Use, OECD, 2001

REFERENCES

OECD, 1975. The Polluter-Pays Principle. Definition, analysis, implementation, Paris.

OECD, 1994. The Distributive Effects of Economic Instruments for Environmental Policy, Paris.

OECD, 1996. Implementation Strategies for Environmental Taxes, Paris.

OECD, 1997. Environmental Taxes and Green Tax Reform, Paris.

OECD, 1998. Improving the Environment through Reducing Subsidies, Paris.

OECD, 1999. Economic Instruments for Pollution Control and Natural Resources Management in OECD Countries: A survey, Paris.

OECD, 1999. Implementing Domestic Tradable Permits for Environmental Protection, Paris.

- OECD, 1999. Voluntary Approaches for Environmental Policy in OECD Countries: An Assessment, Paris.
- OECD, 2001. Domestic Transferable Permit Systems for Environmental Management: Design and Use, Paris.

OECD, 2001. Environmentally related taxation in OECD countries Issues and Strategies, Paris.

OECD Environmental Performance Reviews:

Germany	(1993)
Iceland	(1993)
Norway	(1993)
Portugal	(1993)
Japan	(1994)
United Kingdom	(1994)
Italy	(1994)
Netherlands	(1995)
Poland*	(1995)
Canada	(1995)
Austria	(1995)
United States	(1996)
Bulgaria*	(1996)
Sweden	(1996)
New Zealand	(1996)
France	(1997)
Spain	(1997)
Korea	(1997)
Finland	(1997)
Belarus [*]	(1997)
Mexico	(1998)
Australia	(1998)
Belgium	(1998)

Switzerland	(1998)
Denmark	(1999)
Czech Republic	(1999)
Turkey	(1999)
Russian Federation	(1999)
Hungary	(2000)
Greece	(2000)
Luxembourg	(2000)
Ireland	(2000)
Germany	(2001)
OECD Countries	(2001)
Iceland	(2001)

3. ARE TRADABLE EMISSION PERMITS THE WAY TO GO?

John Fitz Gerald, Daniel McCoy, Jonathan Hore¹²

3.1 Introduction

When we first began work in the early 1990s on the economics of global warming there was still considerable scientific doubt as to whether the phenomenon posed a real and serious danger to the world (Fitz Gerald and McCoy, 1992). However, over the course of the last ten years, new research and evidence of very rapid warming have greatly strengthened the case for intervention by countries throughout the world. While the magnitude of the problem is still clouded in scientific uncertainty, its reality is now widely accepted. The Earth has warmed by 0.5°C in the last century while atmospheric concentrations have increased by over 30 per cent in the same timeframe. The United Nations Intergovernmental Panel on Climate Change (IPCC) have drawn a connection between these trends by concluding that ... the balance of evidence suggests that there is a discernible human influence on global climate. The recommendation is a world-wide reduction in greenhouse gas emissions.

The international response was the 1997 Kyoto Protocol (see Box 3.1) where industrialised countries agreed to legally binding emission reductions, subject to individual country ratification, on the basis of 1990 greenhouse gas levels by the period 2008-2012. The decision by the incoming Bush administration in the United States to abandon the Kyoto protocol, while not surprising, has raised major fears elsewhere in the world, especially in Europe. However, even without US participation, it was agreed in Bonn this year that the EU and many other signatories will proceed with implementation of the Kyoto Protocol. The fact that the participants are confined to the developed world is seen as a major obstacle to its potential success in the very long run. This was one of the main arguments put forward by US opponents of the protocol.

It means that in the long run economic activity that generates major greenhouse gas emissions could migrate from countries imposing costly restrictions on emissions to parts of the world that have not signed up.

¹² John Fitz Gerald is a Research Professor and Head of the Energy Policy Research Centre, Daniel McCoy is a Senior Research Officer and editor of *The Quarterly Economic Commentary* and Jonathan Hore is a Research Assistant at The Economic and Social Research Institute

While in the short term, which in this context is over the next decade, the degree of potential diversion of economic activity to countries where emissions of greenhouse gases are unrestricted is likely to be small, in the longer term such diversion could be very substantial. Many studies, such as those by the OECD (Burniaux *et al.*, 1992), indicate that in the very long run no satisfactory control on emissions is possible if major economies such as India and China are not participating. To this extent the US arguments have some validity.¹³

However, the developed world emits massively more greenhouse gases per head of population than the third world. In this light, the decision in the Kyoto protocol to go ahead first with practical measures to control emissions in the developed world seems both just and sensible. A start has to be made somewhere. However, the US is the most prolific emitter of greenhouse gases per head of population of any major country in the world, and their adoption of a free-rider approach poses significant dangers for other potential signatories. It would allow the possibility of major diversion of economic activity that is polluting from other parts of the developed world that impose costly restrictions, to the US. While some diversion to the less developed world might be acceptable to signatories, granting such an advantage to the US is likely to be less acceptable to electorates elsewhere in the developed world.

In spite of this setback, the EU, along with other developed economies, now proposes to proceed with the Kyoto protocol and implement restrictions on emissions within its own borders. In beginning the process of policy implementation it may hope to lead from the front. However, unless some mechanism can be found to bring the US on board over the course of the decade, there will remain doubts about the ability of the EU and other participating states to proceed unilaterally. As enforcement becomes increasingly costly the potential for diversion of business activity to the US will increase. With such diversion the pressures to either slow implementation or to enter into a trade war with the US could increase.

From Ireland's point of view it seems best to proceed on the basis that the Kyoto protocol and the related emissions limits for Ireland will enter into force in 2008. At least initially, the cost of compliance will probably not be unacceptable to the citizens of the EU as a whole. However, there remains the possibility that for individual countries, sectors of industries, or particular groups in society that the cost of implementation could prove unacceptably high.

This paper first considers in Section 3.2 the magnitude of the problem facing Ireland in reaching the targets for greenhouse gas

¹³ Game theory can throw some light on this problem The nature of the environmental problem is global and displays public good type characteristics of non-excludability and non-rivalness in relation to the benefits of abatement In this context "free riding" behaviour will overcome the capacity for a self-enforcing agreement A self-enforcing agreement can only be maintained when the global "net" benefits are about the same as no agreement When a complete agreement cannot be reached which would deliver the greatest total abatement, a partial agreement where some countries do a lot and others free ride may deliver less than in a complete non co-operation outcome The rationale of "virtuous" European behaviour in the current geopolitical context requires serious consideration unless it clearly provides other beneficial outcomes

emissions set as part of the Kyoto protocol. We then consider in Section 3.3 the likely policy instruments that will be used to achieve the targets in as efficient a manner as possible. In Section 3.4 we discuss the likely distributional impact of the policies needed to achieve the necessary reduction in emissions. In Section 3.5 we describe an alternative eco-tax solution, and Section 3.6 presents our conclusions.

Box 3.1: The Kyoto Protocol on Climate Change

A meeting of over 150 countries was held in Kyoto, Japan in December 1997 at the third Conference of the Parties (COP-3) to the United Nations Framework Convention on Climate Change (UNFCC). The end result was the adoption of a legally binding international agreement for climate protection – the Kyoto Protocol. Over 160 countries at the 1992 Earth Summit in Rio de Janeiro signed the first international climate change treaty, and the Kyoto Protocol represents the culmination of years of negotiations to fortify this agreement. The main points of the Protocol are as follows:

- Article 3 sets out the Targets and Timetables. It provides that thirtynine of the most developed countries should reduce greenhouse gas emissions by an aggregate 5.2 per cent from 1990 levels between the period 2008-2012. Each nation has a different target, ranging from an 8 per cent reduction (the European Union) to a 10 per cent increase (Iceland). Table 3.1 details the requirements for some of the world's largest economies. Each party must show verifiable progress towards meeting its target by 2005.
- The gases covered by the Protocol are carbon dioxide (CO₂), methane (CH₄), nitrous oxide (N₂O), hydrofluorocarbons (HFCs), perfluorocarbons (PFCs) and sulphur hexaflouride (SF₆). These six gases are treated as a "basket". This allows a degree of flexibility in reaching the target as reductions in one gas can be substituted for reductions in others.
- Article 4 allows Parties to join together in order to meet their target. This provision satisfied the demand from the EU that it should be permitted to comply as a group or multi-country "bubble". In this case, the burden of its required 8 per cent reduction is shared between countries based on forecast growth rates, with converging countries permitted some increase in emissions (see Table 3.1).
- The Protocol allows for Carbon Sinks, i.e. land and forestry practices that remove carbon emissions from the atmosphere. They represent a low-cost option to governments, but are defined ambiguously in the Protocol and will prove difficult to measure.

The Protocol also introduced three "flexible mechanisms" that are intended to facilitate cost-effective implementation.

- 1. Emissions Trading (Article 16). Polluting entities in individual countries are allocated permits for their emissions of greenhouse gases consistent with the government's target, and these can be traded on the international market.
- 2. Joint Implementation (Article 6). This is where one nation gets credit for implementing a project to reduce emissions or enhance sinks in another country.

3. Clean Development Mechanism (Article 12). Similar to Joint Implementation but with additional safeguards and provisions, this allows developed countries to gain reduction credits for investments in appropriate projects in developing countries.

There are many issues still to be resolved. No agreement was reached on the participation of developing countries, yet it is predicted that they will produce the largest share of carbon emissions by the middle of the century (especially China and India). Furthermore, the Protocol has left specifics on emission trading, the clean development mechanism, carbon sinks and compliance and enforcement to be defined at a future date.

	•	o ,	
Party	%	Party	%
Australia	108	Ireland	113
Canada	94	Germany	79
USA	93	France	100
Japan	94	Greece	125
Russian Federation	100	Spain	115
Total EU	92	UK	88.5
Courses			

Table 3.1: Quantified Emission Limitation or Reduction Commitment (Percentage of Base Year)

Source:

3.2 The Magnitude of the Problem

he main source of emissions of greenhouse gases in Ireland is the burning of fossil fuels (oil, coal and gas) and agriculture. When fossil fuels are burned, either directly in boilers or fires for heating purposes, or indirectly to provide power (cars or electricity), the carbon in the fuel combines with oxygen in the air to produce carbon dioxide (CO_2). In the case of agriculture, the single biggest source of emissions is the cattle herd, which produces methane (CH_4) as part of the digestive process. Figure 3.1 shows the sources of greenhouse gas emissions in Ireland in 1998.

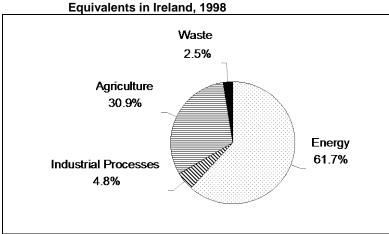


Figure 3.1: Sources of Greenhouse Gases in Carbon Dioxide Equivalents in Ireland, 1998

The use of fossil fuels for energy purposes is the biggest single source of emissions in Ireland. Within this broad category, around a quarter of emissions are accounted for by each of three sectors: transport, the household sector, and industry (excluding emissions from industrial processes). The most rapidly growing sector is transport, and over the next decade it could come to account for up to a third of emissions of carbon dioxide.

Figure 3.2: Greenhouse Gas Emissions in Ireland to 1990-2010

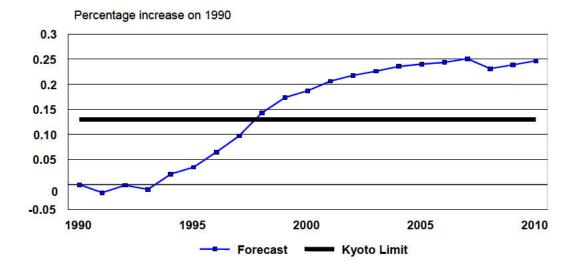


Figure 3.2 shows our forecast of likely future emissions of greenhouse gases over the next decade if no major policy changes are introduced. Already Irish emissions exceed the limit agreed by the EU as part of the Kyoto protocol. That agreement requires Ireland to limit its emissions over the period 2008-2012 to no more than 13 per cent above the 1990 level. While the demand for energy has risen more slowly than GNP over the past decade, without major policy changes, continued economic growth will see a further increase in energy use and, consequentially, in greenhouse gas emissions. It seems likely that on unchanged policies Ireland's greenhouse gas emissions could be up to 25 per cent above their 1990 level by the end of this decade.

There have been some positive developments in this context in recent years. The rise in oil prices from two years ago has reversed the fairly steady fall over the previous decade. This alone will have some effect on slowing emissions. However, it is neither likely nor desirable¹⁴ that this will continue. The prospects are for only moderate rises in primary energy prices on world markets over the rest of the decade. The increases in world prices that have occurred, especially the increase in European gas prices,

¹⁴ Because the outflow of oil revenues from Ireland and other energy importers will tend to put downward pressure on growth outside the OPEC area have changed the incentives within the electricity-generating sector. Whereas in the 1990s significant subsidies were needed to encourage investment in non-polluting wind energy, technical progress and market forces now make such investments commercially attractive.

The changing environment for agriculture within the EU has the potential to make a significant contribution to the task of reducing emissions. The combination of EU Common Agricultural Policy reform and the impact of the BSE crisis have together made cattle rearing extremely unattractive from an economic point of view. The returns to farmers from this type of agriculture were never great but they are now very low. While income supports from Brussels and the Irish government to some extent ameliorate the problem, there remains the possibility that future CAP reform could provide an economic opportunity to protect both farm incomes and the environment. A change in incentives to encourage farmers to move away from cattle to other forms of land use could result in a reduction in Irish greenhouse gas emissions. For example, a gradual shift from cattle rearing into forestry could provide a double benefit - a reduction in methane emissions together with an increase in the quantity of carbon fixed in trees (which further reduces net emissions of greenhouse gases).

While the magnitude of the problem facing the Irish economy in meeting the Kyoto emissions limits is clear, there is less certainty about how this target is to be reached in an efficient and fair manner. We still lack much of the scientific and economic information necessary to quantify the costs and benefits of alternative policies. While work has been done on the electricity generating sector, such as Conniffe, Fitz Gerald, Scott, and Shortall (1997), we have much less understanding of how policy changes would affect the transport and the agriculture sectors. As a result, while the magnitude of the task facing Ireland over the coming decade is clear, the likely cost of achieving the target is much more uncertain.

3.3. Efficient Economic Solutions

Given the uncertainties surrounding the causes and impact of global warming, the costs and benefits from the abatement of greenhouse gas emissions are consequently also uncertain. The implementation of cost effective, risk reduction strategies in such a context becomes of central importance. While the arsenal of economic solutions for environmental problems is broad, ranging over prohibitions, issuing of standards, application of subsidies, the use of charges, taxes, fees, the creation of quasi-markets for tradable permits: they essentially boil down to price or quantity based solutions.

An efficient solution in the economic context is not just an explicit least-cost solution for a given target (or emission reduction), it also has to account for additional costs and benefits in terms of society's well-being or welfare. The impact of any environmental policy will give rise to a host of spill-over effects that can only really be best captured by a modelling approach.¹⁵ The use of models can provide fresh insights not available

¹⁵ See Fankhauser and McCoy (2000) for a description of the various models used to analyse the economic impacts of environmental policies These include traditional macroeconometric from other sources but by their nature they are often impenetrable, making their conclusions less intuitively appealing.

The distinctive difference between quantity and price based solutions is that while as a regulator one is fairly sure of the outcome with quantities, such as permits, one is unsure at what cost this is achieved. The alternative with price based solutions is that the outcome in terms of quantity is uncertain but the costs are likely to be minimised as individual agents make informed decisions given the price facing them. When permits are tradable among participants they also posses the efficiency properties of price based mechanisms (Baumol and Oates, 1988). Under conditions of certainty about costs and benefits the tradable permit system is equivalent in efficiency terms to a price based system (taxes).

One relatively simple model presented by Martin Weitzman (1974) in a seminal contribution showed that price and quantity based solutions could be equivalent under conditions of uncertainty. The Weitzman theorem had an intuitive appeal, allowing policy-makers to choose either a price based approach, like carbon taxes, or a quantity based approach, like emission quota trading, to dealing with problems, such as greenhouse gas abatement. Given its significance it is worth exploring what it says.

Weitzman demonstrated that when there is uncertainty about the marginal¹⁶ benefits of pollution abatement (that is, uncertainty about the damage being done by the pollutants) there is no difference in terms of economic efficiency between a quantity or price based approach. When there are uncertainties about the marginal costs of abatement (that is the regulator is uncertain about the economic costs faced by agents in reducing pollution) then the relative sensitivity of marginal benefits and marginal costs will determine which system is preferred. When the marginal benefits are more sensitive than marginal costs to additional abatement, the quantity based system is preferred.

The logic in the Weitzman theorem in the context of international global warming emission reduction agreements runs as follows. The scientific uncertainty about the impact of greenhouse gas emissions means that the damage function is not clearly known and consequently the position of a marginal benefit curve is also uncertain. This does not give a clear guidance on whether permits or taxes are preferred just that both are likely to be equally wrong in terms of welfare.

When the regulator in addition is uncertain about the marginal costs facing the economy being regulated then it is a matter of "merely" determining the relative slopes of the marginal cost and benefits curves. The quantity based approach is preferred when the marginal benefits are steeper than the marginal cost curve, consistent with the situation when there are threshold effects and getting quantity right is important. When the potential costs of abatement can be quite high then price based systems offer advantages.

models, resource allocation models like input-output models and computable general equilibrium models, and integrated assessment models that combine economic and ecological components

¹⁶ Marginal in economic terms is an additional unit of activity, in this case an additional unit of abatement effort

The result coming from Kyoto, as with preceding attempts at international climate agreement, is that price and quantity based instruments cannot be viewed as alternative mechanisms for obtaining the same outcome. Price mechanisms lead to uncertain emission outcomes while quantity mechanisms give rise to uncertain cost considerations. It has been shown that the nature of the uncertainty is such that price mechanisms are preferable in this context. Pizer (2000) estimates that price mechanisms generate up to five times the net expected benefits associated with a prudent quantity control. The magnitudes in favour of prices also held sway a decade earlier after the 1992 Earth Summit but, in the guise of eco-taxation or carbon taxes, did not find acceptance (McCoy, 1997).¹⁷

The price mechanism need not take the form of a carbon tax. Indeed to ensure acceptability and to encourage implementation, the offshoot from Kyoto was to opt for a tradable permits component backed by some form of charges.¹⁸ The main feature of a price based mechanism is to allow the polluter to pay the fine if abatement costs turn out to be much higher than expected. A hybrid system would allow the use of a quantity based tradable permit system with the safety valve of allowing agents to opt to pay a fine if costs turned out higher than expected. This idea was first put forward by Roberts and Spence (1976) but has been championed in recent months by the influential Washington based institute Resources for the Future.

The EU has also taken to the idea of tradable permits as it gets around the sensitivities with individual member states' rights to decide taxation. In addition, tradable permits seem to confer a valuable property right, viewed at least implicitly as a gain rather than a loss as with taxation.¹⁹ The revenue from trades does accrue to the owner, the State only gets revenue if it decides to allocate initially through auction. The idea of marketable or tradable permits was first put forward by Dales (1968) and these have been successfully implemented in the US for trading in lead and sulphur emissions. This success has prompted the renewed international interest in permit systems. Given the intention of the EU to proceed with the Kyoto protocol and to use tradable permits at a pan-European level, there is a compelling case for implementing the national quota for Ireland using a similar framework. The main implementation issue will be acceptability of this system and for this distributional features are paramount.

¹⁷ Carbon taxes in addition to providing an incentive to reduce emissions were also capable of providing significant on-going revenues to governments. The potential to use the revenues to remove other distortions in the economy were described by Pearce (1991) as a "double dividend" from environmental taxes. Fitz Gerald and McCoy (1992) indicated that the recycling of the revenues to reduce pay related social insurance was capable of providing a substantial additional dividend in terms of reduced unemployment at that time

 $^{^{18}}$ Charges or fees are less emotive terms than taxes but are basically the same as any hypothecated tax

¹⁹ The notion of differing perceptions about gains and losses are quite important for valuation purposes as environmental economists have found out. The expected theoretical equivalence of willingness to pay to secure a benefit with the willingness to accept compensation for incurring a loss is often found not to hold in practice.

3.4 Distributional Consequences

Given that it seems likely that tradable emissions permits will be a major part of the policy package adopted at the EU level, and hence in Ireland, we focus first on this policy instrument. Here we consider the likely distributional impact. However, as discussed at the end of this section, the effects of a carbon tax strategy would in practice be very similar to that of tradable permits.²⁰ Four different distributional effects arising from tradable permits are considered. First, the direct implications for the distribution of income between EU members states. Next we consider the impact on the distribution of incomes within Ireland – between consumers and producers, and then between rich and poor. Finally, we discuss the possible impact of such measures on different sectors and different companies.

In the case of the distribution of income within Ireland a crucial factor will be how the right to emit greenhouse gases is allocated. This allocation decision also has far reaching implications for the cost of policy implementation. If the right to pollute is appropriately charged for then the revenue can be used to reduce other distortionary taxes elsewhere in the economy. On the other hand, if it is given away free to existing polluters there will be no funds available to reduce existing distortions.

3.4.1 DISTRIBUTIONAL EFFECTS IN THE EU

The EU have agreed an allocation of emissions rights for the period 2008-2012. In the case of Ireland it is agreed that emissions over that period can amount to 13 per cent above the 1990 level. In the case of some countries, such as Germany and the UK, they are required to actually cut emissions compared to the 1990 level. Under a tradable permit regime each country will be deemed to have received permits to emit the specified tonnage of greenhouse gases over the period 2008-2012. These permits can then be sold or given away within each country. For individual companies or households they will be only permitted to emit greenhouse gases if they have acquired or been given a permit for the requisite amount. In principle it will be left up to individual countries to decide how they allocate the permits.

The allocation of these permits across the different EU members has been done in an essentially arbitrary manner. It is based on historical emissions levels rather than an auctioning process. This process is often referred to as "grandfathering" or "grandparenting". At the time the decision was made the information was not available on how difficult it would be for each country to reach its required target. As a result, if there were no provision for a reallocation of these permits or quotas between countries, then the EU would find that some member states are carrying a heavy burden and some a lighter burden after 2008. If there were no possibility to trade these permits between countries (or companies) the result would be a loss in aggregate activity at the EU level. This would represent a significant efficiency cost when compared to an alternative

²⁰ We do not deal with some special mechanisms such as *Joint Implementation* that are also likely to be part of the international programme to tackle the problem of global warming

allocation that left the costs of meeting the Kyoto limits equal (per tonne of greenhouse gases avoided) across the EU.

In the absence of detailed information on costs of abatement, the most efficient solution is to allow countries or individual holders of emissions permits to trade them within the EU. If the price on the international market for the right to emit a tonne of gas is higher than its value to the individual holder then the holder will sell it. The resulting international price will reflect the lowest cost method of reducing greenhouse gas emissions. This would ensure that the marginal cost of abatement is equalised across member states and that aggregate economic activity is maximised.

While such a regime will deal with the efficiency costs involved in the arbitrary allocation of emissions permits, it will still involve significant net transfers between different EU members. Unless, by some miracle, the allocation proves *ex post* to have equalised marginal abatement costs across member states, some countries (or their citizens) will be net buyers of quota and others will be net sellers. Such an outcome would represent a transfer of resources between member states, in the same way that the structural funds or the EU budget represents a transfer.

While the transfers between member states will initially probably be small, as such a regime moves beyond 2012 they could grow in magnitude. As a result, it is important that the EU builds in a review process to ensure that the aggregate income transfers from emissions trading do not grow too large and that they do not negate the EU's other objectives, in particular the cohesion objective.

3.4.2 A TRADABLE EMISSIONS REGIME IN IRELAND

In considering the appropriate policies to adopt to ensure that Ireland meets its target for emissions, an important consideration is the level at which emissions are monitored and at which policies to control emissions are imposed. For instance, in the case of sulphur dioxide (which is not a greenhouse gas), emissions regulation generally takes place at the level of the plant which actually releases the sulphur into the atmosphere. But, in the case of sulphur dioxide, the number of significant emitters is small and the location of the emission is also important.

In the case of greenhouse gases neither of these considerations applies. Every car, every household that uses an open fire, every business that uses a central heating boiler, emits carbon dioxide. In the case of agriculture every cow and sheep is also an emitter. It is clearly not practical to monitor and control emissions at such a dis-aggregated level in a modern economy. If, instead, it were decided to regulate, for example, the top fifty plants in Ireland, this would leave uncontrolled the bulk of emissions. It would also provide a major incentive for firms to reduce plant size so as to fall below the threshold. This would cause serious distortion in the economy, especially if such a regime were in place for many years.

The obvious solution in the case of carbon dioxide is to monitor and regulate the import and production of fossil fuels. Already, in the case of oil, this is part of the arrangements for excise taxes. An extension of this to cover gas and coal would not involve a major number of market players. As a result, for administrative reasons, it seems certain that in Ireland the only practical way to implement policies designed to ensure compliance with the Kyoto limits will be through monitoring the importers and producers of primary energy. This will involve monitoring the behaviour of the existing oil and coal importers. In addition, as power generators, including the ESB, are also likely to import primary energy (in the form of coal, oil and gas) on their own behalf, their behaviour will also have to be monitored.

Obviously, where firms use primary energy in a production process which fixes that energy in a form which does not leak directly into the atmosphere (as is the case in some chemical processes), exemptions could be made, provided that these companies' use of fossil fuels was also independently monitored.

While this approach to monitoring and regulation is the only practical one in an economy such as Ireland's, it has certain disadvantages. In particular, it makes it difficult to exempt particular firms or businesses unless their activities are subject to special monitoring. Not withstanding the strong economic grounds in a global context for arguing against exemptions for any firms or sectors, the partial nature of the Kyoto protocol (especially if it excludes the US) may require some limited exemptions for very intensive energy users in the tradable sector.²¹ However, such exemptions may be difficult to implement if such energy users are not themselves importers or producers of primary energy. It is the case that they will be buying from importers who are subject to quotas and so will be indirectly paying. In such a case it might be necessary to use an imputation system, which allowed for costs incorporated into domestic inputs. A fuller version of such an imputation scheme is discussed in Poterba (1991).

In spite of these minor problems, given the industrial structure of the Irish economy, the imposition of monitoring and regulation (be it quotas, taxes or voluntary agreements) on importers and producers of primary energy seems the only practical solution. The advantage of this design is that it would greatly simplify the cost of implementation and it would provide the appropriate incentives to all users of energy to minimise emissions. A scheme where the output of the electricity industry was regulated, rather than requiring firms to buy permits or pay taxes on their inputs, would significantly reduce the incentives to reduce emissions and significantly increase the cost of meeting Ireland's emissions targets.

This is because the price rise of carbon rich inputs into electricity generation would encourage substitution away from those inputs whereas a price rise (or other regulation) on electricity produced would discourage electricity consumption but would not encourage more environmentally attractive types of generation. In addition, the essentially arbitrary nature of the regulatory approach could provide a strong disincentive to new entrants into the market, reducing or eliminating the prospect of competition.

²¹ Failure to provide for such limited exceptions would see such businesses move to unregulated locations, with no net improvement in global emissions

In the case of the agriculture sector a more simplified approach to monitoring and regulation of emissions will have to be taken. Clearly metering the emissions from animals is not a viable, nor attractive, option. Instead a more indirect approach where numbers of ruminants are monitored and where the incentives under the EU Common Agricultural Policy are restructured to meet the environmental needs of the EU economy is likely to prove the most practicable. The change in incentives (taxes or subsidies) for cattle production should reflect the likely market value of the abatement of a tonne of greenhouse gases.

Allocation of Permit Quotas

There are two different methods of allocating quota (the right to emit greenhouse gases) within Ireland. In the first, the permits can be given to existing polluters on the basis of their current levels of emissions. Alternatively, the permits can be auctioned off to the highest bidders and the resulting revenue can be used to reduce taxes elsewhere, or to increase government expenditure, for example on welfare transfers or investment in research on energy efficiency.

One of the primary reasons why this type of approach has been favoured by existing industry is that they see the prospect that quotas would initially be allocated to those who are already emitting (polluting). This would have a number of advantages for them over taxation:

- The cost to them of conforming to the specified amount of pollution would be offset by the value of the quota granted to them.
- It would guarantee the position of incumbents against new entrants into the market, preventing competition.

The issue of whether the rights to emit greenhouse gases are handed out to existing emitters and the implications of the regime for competitive markets is central to the question of the long-term economic impact of any greenhouse gas abatement policy.

A clear conclusion can be drawn from economic research that "grandparenting" of greenhouse gas emission rights is likely to have a serious adverse impact on the economy (Parry, Williams and Goulder, 1997). This adverse impact arises from the fact that all restrictions on production and consumption, such as taxes, have serious negative effects. However, in the case of taxes or auctioned quotas, the revenue is available to the state to reduce distortionary taxes elsewhere, offsetting the damaging effects of the regime. However, if, as with "grandparenting", the revenue is foregone, the state has no means of offsetting the negative effects.

In addition to the negative effects on economic efficiency, giving the potential revenue away to existing polluters is likely to have serious negative income distribution implications. The solution to this particular problem is to auction off the right to emit.²² In this case the revenue would accrue to the state and could be used to reduce other distortionary taxes, to compensate those on low incomes hit by higher prices, and to fund investment in areas such as energy efficiency. In the US, to date, while accepting that this is the best solution in terms of national welfare, the "grandparenting" route has been followed because of the strength of the lobby of incumbents. The fact that the US has adopted a seriously sub-optimal solution in the face of political pressures should not be taken as a desirable precedent for the EU.

Distributional Effects Within Ireland

If a tradable emissions regime is implemented in the EU and Ireland participates fully in it then all importers or producers of primary energy will have to acquire permits for each tonne of carbon equivalent fuel that they import. Even if they are granted these permits free through a "grandparenting" process they will be free to use the permit either to buy fuel or to sell the permit within Ireland or abroad to other businesses. If the holders of the permits choose to continue to import and sell energy in Ireland they will then charge Irish consumers the usual price for the energy they import *plus* the price they could get for the emissions permit on the EU market. If they did not pass on the value of the permit in higher prices they would be worse off than if they had gone out of business and sold on the permits.

In the case of an auction where importers have to buy the permits on the EU market to allow them to import, it is equally clear that they will pass on the cost of the permit to consumers through higher prices. Thus, whether tradable emissions permits are "grandparented" or auctioned, the full EU market price for the permits will be charged to consumers. This process will be identical to the current excise tax regime where importers pay a tax (rather than buying an emissions permit) when they import the energy and then pass on the cost of the tax to consumers in higher prices.

Where there is a potential difference is that in a "grandparenting" regime the owners of the companies importing energy receive a major windfall gain, a gain that is paid for by consumers through higher prices. If, on the other hand, the firms involved have to buy the permits, they then do not receive any benefit from the new regime. However, under an auction regime the state has the benefit of the revenue from the permits, revenue that will ultimately be paid by the household sector anyway, and it can use the revenue to reduce taxes elsewhere or to improve services for households.

 $^{^{22}}$ If all of the 2008-2012 quota is sold at once there will be complicated issues in terms of the management of the public finances and how they are treated under the terms of the Maastricht treaty For example, if all of the quota for the 2008 to 2012 period were sold off in 2008, then the revenue received should be applied to reducing other taxes evenly over the whole period However, in terms of the government accounts, it would show a big surplus in 2008, with corresponding small deficits in future years. If the total value of the quota was large, and the regime was applied at an EU level, the overall financing implications of such a regime and the implications for the EU financial system would need to be considered. The example, of the mobile phone auctions in the EU over the last two years is instructive in this regard

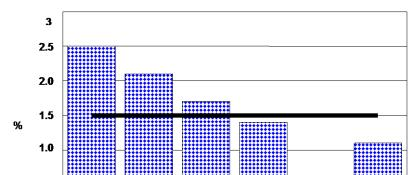
It is only where firms are selling an energy intensive product on a world market where many countries are not signatories of the Kyoto protocol that they will not be able to pass on the cost of permits to the buyers of the product. In this particular case the incidence of the cost of the permits will fall on the owners of the relevant firms, or possibly on its employees if they accept lower wages to keep the firm competitive. Even if such firms receive permits free they will still be able to sell the permits on the world market and move their operation out of Ireland to a location where energy costs are lower. Any attempt to restrict firms from selling on the permits will only increase inefficiency (Hagem, 1998).

This latter case, where firms can not pass on the cost increase, is likely to be quite exceptional, being confined to a few cases where firms are operating a very energy intensive process. In a very open economy, such as Ireland's, the ultimate impact of taxes or charges imposed by the state will tend to be on those living in Ireland. In a competitive market it is difficult for trading firms to pass on such costs as higher prices to the outside world. The study by Fitz Gerald and McCoy (1992) showed that the effect of carbon taxes (excluding the effects of revenue recycling) would be to reduce household income.

Thus the ultimate impact of any measures to combat global warming will be primarily on domestic households. Very similar conclusions were reached in analysing the potential effects of an emissions trading regime on the US (Congressional Budget Office, 2000). If permits are auctioned (or carbon taxes are levied) then the revenue to the state can be used to offset this cost to households. If such revenue is given away through "grandparenting" then the cost on the household sector will be greatly increased and the economic efficiency costs of the measures will also be significantly augmented (Parry, Williams, and Goulder, 1997).

Within the household sector the cost of any measures to combat global warming is likely to fall disproportionately on poorer households. Scott (1992) has shown that poorer households spend a significantly higher proportion of their income on energy than do richer households. Figure 3.3 shows what would have happened if the original EU proposals on carbon taxes had been implemented in the early 1990s. The taxes would have cost the poorest households 2.5 per cent of their income while it would have cost the richest households only 1.1 per cent of their income.





This is illustrative of the kind of burden that tradable emissions permits would also impose. However, if the permits were auctioned (or carbon taxes levied) then the revenue would be available to the government to offset the excess burden falling on poor households. However, if there is no revenue because the permits are "grandparented", then the poorest households would suffer while the owners of the existing polluting firms would receive a windfall gain from the state.

The fact that poor households spend a higher proportion of their income on energy makes them more vulnerable to the inevitable rise in costs that action on global warming will entail. This situation also prevails in the UK (Smith, 1992). However, for some countries, such as Norway (Birkelund *et al.*, 1993) the opposite may be the case. Thus there is no EU norm on how these measures are likely to affect economies and who is likely to carry the ultimate cost of necessary adjustment.

Effects on Specific Sectors and Companies

Any action on global warming, whether it be in the form of emissions trading or carbon taxation, will inevitably lead to higher costs of pollution. This will have an asymmetric impact across sectors, with energy-intensive sectors being relatively worse off. A report commissioned by IBEC's Climate Change Working Group considered the competitiveness implications of an increase in energy prices (Boyle, 2000). They constructed an index of energy costs as a percentage of the value of gross output. In 1997, while most sectors had a ratio of under 2 per cent implying a low degree of energy cost sensitivity, over 40 sectors had a ratio in excess of 2 per cent. In the same year, these sectors accounted for 16 per cent of industrial turnover, 27 per cent of industrial employment, 75 per cent of industrial energy use by value and 28 per cent of the industrial wage and salary bill.

It is possible to identify the five sectors that will be most affected by environmental policy, each with an energy cost ratio in excess of 10 per cent:

- 1. Production and Distribution of Electricity.
- 2. Manufacture of cement, lime and plaster, plaster products for construction purposes, mortars, fibre cement and other articles of concrete, plaster and cement.
- 3. Manufacture of basic precious and non-ferrous metals.
- 4. Manufacture of bricks, tiles and construction products in baked clay.

 Manufacture of basic iron and steel and of ferro-alloys (ECSC), tubes; other first processing of iron and steel and productions on non-ECSC ferro-alloys.

Three of the above sectors are not very tradable internationally (electricity, manufacture of cement etc, and manufacture of bricks etc.). Assuming a tradable emissions policy is implemented on an EU-wide basis they would not be disadvantaged relative to other firms in the EU. The size and weight of the products produced by two of these sectors implies that it would not be attractive to relocate production in a country outside the EU, and export to Ireland. However, the other two sectors are internationally tradable, and the substantial increase in energy costs will prove problematic for them. Given the small size of the domestic market and the openness of the Irish economy, it is likely that the price elasticity of demand for these products will be quite high. Hence, if firms attempt to reflect the increase in energy costs with higher product prices, they will lose market share. Obviously, there is a limit to the magnitude of profit loss that firms will accept, and they will be left with the choice of relocating production to a country not covered by environmental regulation, or ceasing production altogether. Under these circumstances it could be necessary, with EU agreement, to extend special treatment to these sectors in the recycling of revenues, which was not taken into account in the IBEC study.

It is necessary to indicate that a few firms selling on an international market would require exemption or compensation. However, just because a firm is a heavy energy user does not warrant special treatment. The issue is whether a sector or a firm faces serious competition from firms located outside the EU in locations where measures are not likely to be taken to deal with the global warming problem. However, such exemptions or compensations are likely to breach EU competition law, and it may prove difficult to obtain authorisation for these schemes.

It is too early to say how the distribution of income within farming might be affected by measures directed at that sector. What is clear is that many of the farms that are currently producing cattle already have low incomes and there remains the possibility that their incomes might rise if the appropriate incentive structure were put in place and they were able to shift production to alternative products offering superior returns.

If an emissions trading regime were introduced on a purely domestic basis, the competition implications would potentially be severe. In the current Irish situation over 40 per cent of carbon emissions come from the ESB and a very few other major firms. If emission rights were "grandparented" then, without trade, there would be no possibility of new entrants to the electricity-generation market and entry to other markets, such as cement, could also be restricted. Even if the quotas are auctioned and there is a possibility of trade, within the very restricted Irish market there still remains the "Bunker Hunt" possibility.²³ It could well be worthwhile for incumbents to pay over the odds for emission rights because, in so doing, they could prevent new entry into the market.

²³ Bunker Hunt tried to capture the world market in silver in the early 1970s in an attempt to drive up prices

As discussed above, in the Irish context, the appropriate level at which to restrict emissions is likely to be the producers and importers of primary energy – the oil companies, BGE, the ESB, Bord na Mona etc. However, given the small size of the market and the distribution of trade across the existing major importers and producers, our conclusion is that it would not be possible to have a regime of tradable quotas purely restricted to an Irish market. So long as the limited number of market participants knew that the auction would involve a fixed total amount of quotas, there would remain the likelihood that, as well as restricting emissions, the regime would limit competition, with a potential serious additional unnecessary loss of welfare to the community.

The reason why such a quota regime potentially gives rise to anticompetitive practices is that the publicly available knowledge that the quota is fixed allows market participants to know that they can "corner" the market. Under a regime based on carbon taxes, where the state sets the tax and allows any quantity of emissions, provided that the tax is paid, it is not possible to "corner" the market – the market is open-ended. The best safeguard against such anti-competitive practices is to make the market sufficiently large that no individual player can afford to "corner" the market.

The situation will be very different if the regime involves a simultaneous introduction of EU wide (or world-wide) tradable emissions permits. This could involve either trading between governments or trading by authorised individual legal entities (such as importers or producers of primary energy). By extending the pool of potential traders, the potential for a small number of individuals to capture the market would be greatly reduced.

In addition, by greatly increasing the number of players, the liquidity of the market would also be improved. In a purely Irish market, to ensure availability of adequate quotas over the full 2008 to 2012 period, many firms might feel that they would have to overbuy quota to ensure that they could meet all future eventualities. In a much larger and more liquid market firms would know that they could buy and sell quota as needed; there would always be sellers and buyers.

However, even at the EU level, there would be some substantial firms, such as the oil majors and some major energy utilities, which would be significant players in the market. As a result, there would probably still be some concern about dangers to competition and market liquidity. In particular, if the regime involved permits to emit which must be exercised within a certain time-scale (e.g. 2008 to 2012), the period coming up to the end of the regime could see possible disruption as a result of unexpected tightening (or weakening) of the market for permits.

Apart from the dangers of market dominance there is also an important issue relating to whether permits are auctioned or "grandparented". Where they are auctioned throughout the EU the common market will ensure that all firms pay the same price. However, if some countries "grandparent", or otherwise exempt particular industrial sectors or firms, this could operate as a very significant state aid. Such a development could prove a serious distortion to trade and seriously damage the single EU market. Thus it would seem important that where auctions are not the preferred allocation mechanism (or exemptions are granted), at an early stage in the implementation within the EU of the Kyoto protocol, state aid guidelines should be agreed that guard against this possibility.

3.5 An Alternative Eco-Tax Solution

L here is a popular misconception about a tax based regime to control carbon emissions that it would involve higher prices for consumers and businesses than a quota based regime. As outlined above, a regime where quotas are required to import or produce primary energy and where these permits themselves are auctioned, would appear identical to a tax based regime for all households and all but a tiny minority of businesses. The cost of buying permits would be passed on to consumers and businesses in just the same way that the cost of taxes is. This is apparent in the case of excise taxes on oil where the vast bulk of consumers, businesses or households, just see higher prices. They never need be aware that the Customs and Excise authorities exist. Thus for nearly all economic agents the choice of regime will not be of any direct significance to them in their daily lives.

A regime in which the quotas applied to emissions in an individual year would appear very similar to a tax regime. In both cases there would be a substantial payment to the State and in both cases the cost of this payment would be paid in higher prices to final consumers of energy. However, there would be some significant differences:

- In the quota regime there would be a reasonable certainty of achieving a precise target reduction in emissions within a particular year. In the case of a tax regime, uncertainty about the precise response of the economy in a particular year to a change in price (tax) would make it difficult to hit the target exactly. Depending on the penalties to be imposed for overshooting on emissions in a particular year, it might be necessary to aim to continually undershoot through raising taxes. However, the margin of error from one year to another is unlikely to be very great and, over a five year period it should be possible to approach a target level of emissions reasonably precisely through varying tax rates at least once or twice over the period.
- The administration for excise taxes is already in place, well understood and cheap to run. The administrative costs of any quota regime are likely to be higher, not just because it is new, but because of the need to develop and supervise a market in emission rights. The compliance costs for participants – the costs of making the market work – are also likely to be much higher than for an excise tax regime.
- Under a quota regime there will always be the danger that major players may be able to use undue market power. However, by providing some flexibility in the regime, making it impossible to "corner the market", the danger could be significantly reduced.

Leaving aside the costs of administering and participating in any policy to reduce emissions and the potential for market distortions, for a given reduction in emissions, the cost to consumers (businesses and households) will be similar whether a tax or a quota regime is used.

3.6 Conclusions

L he problem of global warming by its nature requires a multilateral cooperative solution. Despite the apparent breakdown in the multilateral agreement arrived at in Kyoto, due to the declared intention of the US not to ratify the Protocol, the European Union seems intent on pursuing "early action" by continuing with the agreed emission reduction targets. While Ireland has been given what appears to be a softer constraint than most other EU member states, reflecting its stage of development, the rapid economic growth during the last decade has meant that emissions of greenhouse gases have already greatly exceeded the target. The reconciliation of economic growth with environmental sustainability poses a significant challenge at any stage of development, but it is quite pronounced in Ireland at this juncture (see Clinch, 2001).

Sharing the burden of international action need not necessarily be viewed as a negative cost for Ireland, but rather as an opportunity to pursue policies that enhance the economy's competitiveness, a critical determinant of living standards for a small open economy. International obligations have allowed desirable domestic policy actions to be undertaken. Examples include the liberalisation of markets under the EU Single Market and the prudent medium-term focus now given to fiscal policy as part of the single currency project. It is important for a country of Ireland's size not to behave King Canute-like in trying to stop the waves but go with the flow.

The flow internationally is moving towards tradable permits as a mechanism to achieve emission reductions. This is a departure from the price based, environmental tax approach advocated for over a decade in Europe, and in particular in Ireland by the ESRI. This, however, is not a radical departure but is rather swapping one type of market mechanism approach for another. Indeed these need not even be mutually exclusive approaches in practice, but for now a modest introduction of the proposal on permit trading would seem most fitting.

It is important that any scheme of tradable emissions permits be introduced on at least an EU-wide basis. An independent Irish scheme could seriously damage competition in important markets within Ireland. Such an international scheme should apply only to importers or producers of primary energy as it would be very inefficient to require all businesses to participate in such a market. It is important that any trading regime should cover all sectors of the economy. However, special provision would be needed for sectors that are both very energy intensive and face serious international competition. It is important that the tradable permits be sold rather than given away ("grandparented"). The revenue can then be used to reduce other taxes and to ensure that poor households, that may be adversely affected by an emissions trading regime, are effectively compensated.

Early mover advantages can accrue to national permit trading systems in influencing the design of the advocated pan-European trading system and by giving domestic firms the opportunity in a transition period to configure activities appropriately. If the required actions are part of a "no regrets" strategy, that is the adjustments were worth pursuing for other reasons anyhow, then this approach is a limited risk one. The main concerns will relate to the distribution of the costs and benefits but also to the impact on the economy's competitiveness. These are not insurmountable constraints with careful design and implementation of a sensible emission reductions policy (Bohm, 1999).

Changing behaviour is the key to success of any policy intervention. Even the advocates of a "wait and see" approach as part of a policy of optimal inertia realise that there comes a time when decisive action is desirable. Such a time may be upon us in Ireland to trade in the old model and start anew with a tradable permits approach. However, as this paper has tried to highlight there are issues that need more research before any radical departure is undertaken.

REFERENCES

- BAUMOL, W.J. and W.E. OATES, 1988, *The Theory of Environmental Policy*, 2nd Edition, Cambridge: Cambridge University Press.
- BIRKELUND, H., E. GJELSVIK and M. AASERUD, 1993, "Effects of an EC carbon/energy tax in a distorted energy market", *Economic Survey*, 3/93, Oslo: Statistics Norway.
- BOHM, P., 1999, "International Greenhouse Gas Emission Trading with special reference to the Kyoto Protocol", *TermaNord 506*, Copenhagen: Nordic Council of Ministers.
- BOYLE, G., 2000. The Competitiveness and Environmental Impact of Energy Taxation on Irish Industry, Dublin: Irish Business Employers Confederation.
- BURNIAUX, J., J. MARTIN, G. NICOLETTI, and J. MARTINS, 1992, "The Economic Costs of International Agreements to Reduce Global Emissions of CO₂" in J. Fitz Gerald and D. McCoy (eds.), *The Economic Effects of Carbon Taxes*, Policy Research Series No. 14, Dublin: The Economic and Social Research Institute, pp. 53-70.
- CLINCH, J.P., 2001, "Reconciling Rapid Economic Growth and Environmental Sustainability in Ireland, *Journal of the Statistical and Social Inquiry Society of Ireland (*forthcoming).
- CONGRESSIONAL BUDGET OFFICE, 2000, Who Gains and Who Pays Under Carbon-Allowance Trading? The Distributional Effects of Alternative Policy Designs, Washington: The Congress of the United States.
- CONNIFFE, D., J. FITZ GERALD, S. SCOTT and F. SHORTALL, 1997, *The Costs to Ireland of Greenhouse Gas Abatement*, Policy Research Series No. 32, Dublin: The Economic and Social Research Institute.
- DALES, J.H., 1968. Pollution, Property and Prices, Toronto: University of Toronto Press.
- FANKHAUSER, S. and D. McCOY, 2000, "Impact Analysis of Environmental Policy" in H. Folmer and H. Landis Gabel (eds.), *Principles of Environmental and Resource Economics: A Guide for Students and Decision-Makers*, Second Edition, London: Edward Elgar, Chapter 7.
- FITZ GERALD, J., and D. McCOY, 1992. "The Macro-Economic Implications for Ireland of Carbon Taxes" in J. Fitz Gerald and D. McCoy (eds.), *The Economic Effects of Carbon Taxes*, Policy Research Series No. 14, Dublin: The Economic and Social Research Institute, pp. 71-89.
- HAGEM, C., 1998, "Climate Policy, Asymmetric Information and Firm Survival", Oslo: Center for International Climate and Environmental Research, Working Paper 1998:10.
- HANLEY, N., J.F. SHOGREN and B. WHITE, 2001. *Introduction to Environmental Economics*, Oxford: Oxford University Press.

- McCOY, D., 1997. "Reflections on the Double Dividend Debate", in T. O'Riordan (ed.), *Ecotaxation*, London: Earthscan, Chapter 10.
- PARRY, I., R. WILLIAMS, and L. GOULDER, 1997, "When Can Carbon Abatement Policies Increase Welfare? The Fundamental Role of Distorted Factor Markets", Washington: NBER Working Paper No. 5967.
- PEARCE, D.W., 1991, "The Role of Carbon Taxes in Adjusting to Global Warming", *Economic Journal*, Vol. 101, pp. 938-948.
- PIZER, W., 2000, "Choosing Price or Quantity Controls for Greenhouse Gases", Resources for the Future, Discussion Paper, Washington.
- POTERBA, J. 1991. "Tax Policy to Combat Global Warmining: on Designing a Carbon Tax" in R. Dornbusch and J. Poterba (eds.), *Global Warming: Economic Policy Responses*, Cambridge, Massachusetts: MIT Press.
- ROBERT, M.J. and M. SPENCE, 1976, "Effluent Charges and Licences Under Uncertainty", Journal of Public Economics, Vol. V, pp. 193-208.
- SCOTT, S., 1992. "Carbon Taxes: Theoretical Considerations and Estimates of the Effects on Households" in J. Fitz Gerald and D. McCoy (eds.), *The Economic Effects of Carbon Taxes*, Policy Research Series No. 14, Dublin: The Economic and Social Research Institute, pp. 11-35.
- SMITH, S., 1992, "The Distributional Consequences of Taxes on Energy and Carbon Content of Fuels", *European Economy*, Special Edition No. 1, pp. 19-43.
- WEITZMAN, M.L, 1974, "Prices vs. Quantities", Review of Economic Studies, Vol. XLI, pp. 477-491.

4. HOUSEHOLD INCOME EFFECTS AND IMPLEMENTATION OPTIONS

Sue Scott and John Eakins²⁴

4.1 Introduction

Market-based policies to protect the environment have not been widely applied in Ireland. At a time of high levels of construction and investment in equipment, the opportunities foregone could be sizeable. The regulatory regime is helping to promote the adoption of environment-friendly technologies but there is considerable scope for reform of the fiscal system²⁵ and for applying the polluter pays principle in order to rectify the incentives. In the absence of correct incentives, the regulatory regime operates in an unsupportive environment. It is not possible to regulate every micro-decision and it is likely that new equipment and buildings embodying sub-optimal technology are being installed alongside reinforcement of inappropriate lifestyles and habits.

A possible reason for slow adoption of market-based instruments is concern for distributional issues, that is, the effects on household incomes and particularly on households with low incomes. If we take the example of a road-pricing trial in Dublin, two disadvantages of this market-based option were strongly perceived. These were that such a measure would be "unfair to the less well-off" and "an additional tax" (O'Mahony *et al.*, 2000). When recommending market-based policies therefore, one should think carefully about the results for different income groups, that is, the so-called distributional consequences, and how to adjust the tax burden overall.

Various distributional issues have been investigated by the OECD (1995, 1996), Scott (1992, 1996), Barker and Köhler (1998) and van Humbeeck (2000), for example. However, measures to address the issues could benefit from more focused investigation. Revenues from environmental taxes and charges accrue to general government for redistribution in some chosen manner, but if the final impact increases

²⁵ EPA (2000), Barrett et al (1997)

²⁴ Sue Scott is a Senior Research Officer and Head of the Environment Policy Research Centre and John Eakins is a Research Assistant at The Economic and Social Research Institute The authors wish to thank Brenda Gannon for her assistance in preparing the data and for her advice They are also grateful to Paul Herrington for his comments on the tables of household water consumption and for making available his calculations for the UK 25 EBA (2000). Research (1007)

inequality we will call this result regressive. This paper looks at the options for avoiding or offsetting any regressive effects that would result from the introduction of market-based instruments.

For illustrative purposes, the paper uses three examples of marketbased instruments for protecting the environment that are under discussion to a greater or lesser extent. The examples are (1) carbon taxes (or tradable permits), (2) charges for household waste disposal and (3) water service charges. The paper proceeds as follows. The next section describes for each example in turn the distributional effects on households in different income groups and any special issues arising. The third section looks at means for offsetting the adverse distributional effects. The paper concludes with final comments.

It is important to note that we are not talking about policies that would constitute additional taxes but, rather, about reassigning the take from one to replace another. These three examples therefore do not constitute an extra tax. The policies would be broadly revenue-neutral, compared to the baseline or business-as-usual policy. For example, the carbon tax could replace some other tax, and the environmental service charges could be associated with a reduction in the Exchequer provision to local authorities and hence in income taxes, for example. The final outcome is not a rise in taxation overall; instead, one form of tax or payment is replaced by another that is designed to improve the structure of incentives.

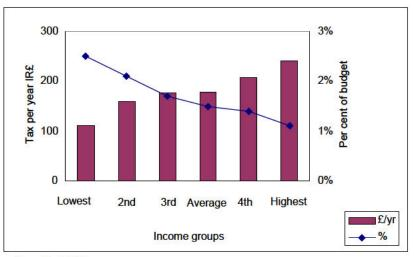
4.2 Distributional Effects Outlined

It is assumed that we want to avoid a policy that is regressive, that is, where the financial effects leave poor households relatively worse off. A preferred policy is assumed to be one where the overall result is either neutral in its effects on different income groups, or possibly progressive. A policy that leaves everybody better off but leaves society more unequal is still described here as being regressive.

4.2.1 CARBON TAXES

As is well known, the effects of carbon taxes implemented on their own are regressive. Estimates from an early study are reproduced in Figure 4.1, which shows the amounts of carbon tax that would be paid under the European Commission's original proposal in 1991 for a carbon tax, set at \$10 per barrel of oil equivalent. The descending line gives the tax as a percentage of the household budget (using the right hand side axis). Low-income households would have found themselves paying in the region of an extra 2½ per cent on top of their weekly budget, compared to about an extra 1 per cent by the top income group. Publication shortly of the 1999/2000 Household Budget Survey will allow new estimates to be made. These effects would not in fact materialise fully until

Figure 4.1: Effects on Households in Various Income Groups of the EC's Original Carbon Tax Proposal of 1991, (implemented on its own, that is, without considering the respending of government revenue)



Source: Scott 1992

the tenth year, the introduction of carbon taxes being pre-announced and gradual. The results may be less regressive if the tax were introduced now because of the switch in the meantime by low-income households away from solid fuel to natural gas, but the general result could be similar. Though the absolute amount of carbon tax paid is higher for higher incomes, its *share* of the household's total budget is higher for poorer households, for the well-known reason that expenditure on energy forms a higher carbon content. Inequality would increase. Revenues from carbon taxes would be large – some three-quarters of a billion pounds in the early proposal studied by Fitz Gerald and McCoy (1992) – so that the State would have no shortage of means to rectify regressive effects but, as noted in the conclusion to the study, "care will need to be taken to remove the regressive effect".

Distributional consequences of carbon taxes ultimately depend on policies adopted, the way in which the revenues are recycled in the economy and on how the economy responds to such a fiscal shift. The effects of carbon taxes implemented on their own as illustrated above are only a small part of the final impact – but they are the most immediately visible part. People would need to be convinced that these effects would not be the end of the matter. The adjustment processes are likely to be extensive, and investigations of their effects are generally conducted within the framework provided by a model of the overall economy, such as a medium-term macroeconomic model, which has been adapted to look at final distributional effects. We will discuss here two such investigations for Ireland, one by a team in Cambridge, the other at the ESRI mentioned above.

The Cambridge study,²⁶ by Barker and Köhler (1998), in which revenues from the carbon tax are assumed to be recycled to reduce

²⁶ Barker and Köhler use the E3ME model (Energy-Environment-Economy Model for Europe, a disaggregated time-series, cross-section econometric model) which was

employers' contributions to social security schemes, broadly endorsed the favourable economy-wide results of the earlier study by Fitz Gerald and McCoy (*op. cit.*). Barker and Köhler reported on the effects of additional excise duties for EU member states for the period 1999-2010, again graduated according to carbon content of energy products. The additional duties were calculated to achieve an overall reduction of 10 per cent in CO_2 emissions below the baseline or business-as-usual situation. By contrast with the Commission's original \$10 per barrel of oil equivalent at 1993 prices, the required tax here was estimated to be \$16 per barrel of oil equivalent at 1999 prices.

Their results showed a small rise in Ireland's GDP (0.8 per cent above the baseline, by 2010) and a small rise in employment (1.5 per cent). Emissions of CO₂, constrained to decline by 10 per cent by 2010 for EU countries combined,²⁷ were predicted to fall by 10.9 per cent in Ireland. The preceding calculations by Fitz Gerald and McCoy for the earlier period had given GDP growth and employment growth of 0.4 per cent and of 0.7 per cent, respectively, and a decline in carbon emissions of roughly 3 per cent. Both studies showed small but positive results for the economy, of similar orders of magnitude.

Important new material in Barker and Köhler's study was the estimated distributional effects of the reform package as a whole. Built in to the study was the assumption that social transfers and pensions would be increased at the same rate as the increase in wage rates. They found that the extra employment would offset some of the immediate regressive effects, given that low-income households are likely to benefit more than other households from reductions in unemployment. Figure 4.2 shows their estimated overall percentage change in real personal disposable income for eight income groups. These groups represent adult-equivalents²⁸ and range from those with less than 40 per cent of the average expenditure to those with 160 per cent or more of average expenditure, which in fact means that only the lower income groups of the population are covered by the results. Also shown are the groups living on social transfers and on pensions.

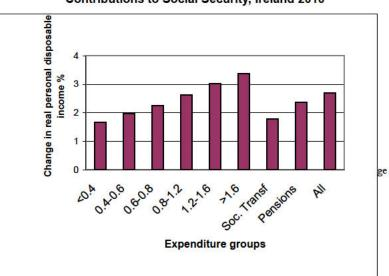


Figure 4.2: Ultimate Gains in Real Personal Disposable Income from Duties on Carbon and Reductions in Employers' Contributions to Social Security, Ireland 2010

Source: Barker and Köhler, 1998

Note: The horizontal axis shows household groups classified according to their expenditure, expressed as a share of average national expenditure

The authors note that:

.... every expenditure group in every member state in the analysis benefits from the tax shift, with the extent of the benefit ranging from the lowest of 0.01 per cent for real personal disposable income in households with under 0.4 of the mean expenditures in Spain to the highest of 4.17 per cent for the highest expenditure group in Belgium.

However, although all groups gain, the authors call the outcome "weakly regressive", in so far as low-income and vulnerable groups benefit less than the average of all households and income disparities are increased.

4.2.2 DISTRIBUTIONAL EFFECTS OF DOMESTIC REFUSE CHARGES

Domestic refuse services are partially subsidised but charges are increasingly being imposed and more of the undertakings are being contracted to private operators. About a third in 1995 and now just under half of the eighty-eight authorities with responsibility for refuse have subcontracted to private operators. A further 16 have mixed private and authority-operated services. Only in about a third of authorities is the service now provided by the authority alone (Curtis, 2001).

Volume-related charging, in the form of a charge per bag or per tag, has become more widespread with some twenty-six authorities charging in this manner. Eighteen of these twenty-six volume-related charging schemes are privately operated, four are mixed private/authority operated and only four are operated by the authority alone. In other areas, the charging regime consists solely of a flat fee (thirty-seven authorities), and the service is provided "free" by three authorities. In some areas there is a fee per 240-litre bin and fees may be differentiated by bin size; but this is not likely to be common.

A preliminary analysis of volume-related charging was undertaken by Lawlor (1996) and a "before and after" study of the effects of weightbased charging, funded by the EPA, is underway at present by Barrett and Curtis (forthcoming).

This forthcoming analysis will advance the discussion but, as of now, the picture can be characterised as one in which the majority of households are charged an effective flat-rate annual fee, and a volume related fee or nothing at all is charged on the rest. Though subject to a wide range, flat-rate fees cluster in the region of \pounds 100 to \pounds 135 per year. The flat-rate fee is obviously regressive, representing 1 per cent or more of net household income for quintile 2 and but a quarter of that for the highest group. A zero charge, by comparison, may be progressive in so far as payment through the tax system could be viewed as progressive. With local authorities now increasingly having to fund their refuse operations, the regressive effects could therefore worsen.

The point to be made here is that costs are going to rise. As landfills are operated to higher standards and with increased recycling by the authorities, costs per household could rise to a sum closer to $\pounds 200$ per year. This would be nearer to 2 per cent of quintile 2's net income and less than a half per cent of the top quintile's.

If the service were charged for by volume, households would increasingly compost vegetable waste and take recyclables to recycle banks, thereby reducing their bills by perhaps a third. That of course is one of the major benefits of volume-related charging and its chief *raison d'être*. By contrast annual flat-fees do not give a reward or incentive to people to reduce the amount of waste they generate. Table 4.1 shows what people themselves think is the best way to pay for domestic refuse services, when they are presented with the financing options. The question was put to them in a survey undertaken at the end of 2000 and it replicated the question posed in a survey undertaken in 1993. Appendix 4.1 gives the question and it can be seen from the wording that respondents were thus given realistic choices as to how the increased costs of improvements in methods of waste disposal and other services could be paid for.

Method of Paying	1993 Survey	2000 Survey
Increase in taxes	3	13
Fixed service charge	53	38
Charge for amount	44	45
"No charge, government should pay"	-	4
TOTAL	100	100
Number of respondents	925	1,176
5 FODL (4004, 2000)		

Table 4.1: Chosen Method of Paying for the Service Dealing with Household Garbage

Sources: ESRI (1994, 2000)

It appears that "charging based on the amount" is now the most favoured method of charging though still not favoured by a majority, as Table 4.1 shows. Despite this being the preferred method, there is also a rise in the small numbers preferring an increase in taxes. This may reflect the recognition that general taxation could be a more progressive method of payment, that it could avoid fly-tipping which would otherwise need to be policed or, recognition by the people who have now been moved out of the tax net, that general taxation could mean payment by "somebody else". Additionally, a small group insisted that the interviewers record an additional category of response, namely that "government should pay".

4.2.3 DISTRIBUTIONAL EFFECTS OF DOMESTIC WATER CHARGES

Domestic water charges are barely on the agenda at present. However, several documents underline the future importance of water as an issue which would suggest that options on how water services are financed should be kept open. For example, in the *Millennium Report* the EPA points to the possibility that increasing water supply infrastructure:

.... may have adverse effects on the aquatic environment, e.g., inundation of land to form reservoirs, changes in the flow regime in rivers below dams and deterioration of water quality below the discharges from sewage treatment plants.

Meanwhile, the supply of water could possibly undergo changes, though more with respect to the pattern of supply rather than to the actual quantity. The *National Climate Change Strategy* (Department of the Environment and Local Government, 2000) describes potential impacts of global warming as being likely to include:

Significant increases in winter rainfall, lower summer rainfall causing regular water shortages especially in the midlands, east and north, and affecting both people and eco-systems. There would be less recharge of reservoirs during the summer; water shortages would occur regularly and would be longer than at present.²⁹

Recently in their environmental performance review of Ireland, OECD (2000) recommended progressive application of the

User-Pays and Polluter-Pays Principles to water pricing policy concerning both households and economic sectors, taking account of social and distributive concerns.

Given all these prompts, it would seem prudent to give some thought to the issue in the secure knowledge that it will come on to the agenda eventually, as happened with carbon taxes, first addressed ten years ago.

As is well known, domestic water service charges were abolished at the start of 1997. The diversity of the charging regime, the unaddressed difficulties it posed to some families and the absence of incentive to careful use of water meant that these charges were in need of reform in any case (Scott and Lawlor, 1997). What transpired, however, was complete abolition of domestic charges, with the funding shortfall eventually made good by other revenues including funds from central government.

Metered charging gives an incentive to careful water use thereby reducing costs overall. It is worth considering what the distributional pattern of metered charges would be if they operated for domestic water services at present.³⁰ A difficulty is that information on water use is sparse at present. A feature of domestic water consumption is that use per head declines with increasing numbers of inhabitants in the household. A recent survey of 1,768 households by Anglian Water revealed the pattern illustrated in Figure 4.3. The graph shows actual water use only, with losses on the customer's premises excluded. Some of the households faced metered charges and their consumption can be seen to be below that of

²⁹ Other potential results are that the "change in rainfall patterns could cause regular water deficits in peatlands Increased agricultural production, with new crops becoming viable and agricultural production costs reduced if prolonged summer droughts do not become a problem Some existing forestry species may suffer (e.g. where availability of water and nitrogen are limiting factors), with others becoming more productive "

³⁰ A discussion of the costs and benefits of metering and of the methodology for analysing the metering option is given in Scott (2001)

unmetered households. Incidentally, this pattern of higher usage per head in small households has possible implications for future demand if household size declines.

Another feature of water use is that it rises with income and with ownership of water using equipment. In our example shown in Figure 4.4 it is assumed for the sake of argument that metered water charges are applied and merely cover the current costs of operating the services, and that water supply and waste water services are charged jointly. It is emphasised that the results are speculative only and are based on ownership of water using equipment in Ireland (from the ESRI's Living in Ireland Survey)

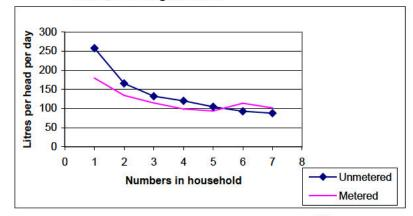


Figure 4.3: Daily Water Usage Per Head for Different Household Sizes, from Anglian Water

Source: Anglian Water (2000) Survey of Domestic Consumption (SoDConTM).

Notes:: The graph excludes losses on customers' premises Daily losses per property in 2000 averaged 43.3 litres and 18.6 litres in unmetered and metered households, respectively, so that the curves would diverge further if losses were included

and on usage patterns in the UK. These hybrid results are shown in Figure 4.4. Appendix 4.2 gives details of sources, calculations and working assumptions. A more refined analysis could be undertaken wherein household income groups would be measured in terms of "equivalent income", so that household income is expressed per head but adjusted to reflect the number of household members.

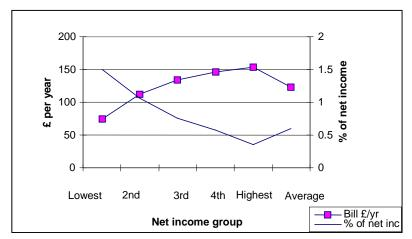
As shown by the plain line and right-hand-side axis in the figure, amounts charged per household could be 1.5 per cent of net income of households in the lowest net income decile, falling to 0.35 per cent for households in the highest decile. Evidently, the charge implemented on its own would be regressive.

Before proceeding to investigate the options for mitigating these regressive effects of water charges it is worth checking the evidence of public acceptance or otherwise. When told that costs of water supply were going to rise, owing to the costs of ensuring the quality of water, and that the three options were, as for refuse services above: (1) an increase in taxes, (2) a fixed service charge or (3) a charge based on the amount used, respondents' replies were as follows.

Table 4.2: Chosen Method of Paying for Water

Method of paying	1993 Survey	2000 Survey
Increase in taxes	2	12
Fixed service charge	51	26
Charge for amount used	46	56
"No charge, government should pay"	-	6
TOTAL	100	100
Number of respondents	919	1,176
Source: ESRI (1994, 2000)		

Figure 4.4: Hypothetical Annual Bill for Water Services Broken Down by Household Income Groups and Expressed as a Proportion of Net Income



Note: Magnitudes are based on consumption figures derived for the UK and are illustrative only

Again the option of increasing taxes is unpopular though its share rises to 18 per cent if one includes the response "government should pay". The option of charging by amount appears by contrast to be the preferred method, and by a majority. Results of two surveys cannot be decisive but the views merit some consideration. Current costs alone of supplying water services to households have been estimated at very approximately f_{122} million per year. In the light of likely future rises in demands and of increased costs, commercial criteria have a role to play in water resource allocation, alongside due regard for social and distributional concerns. It is true that in the past, when water was cheap to supply and demand pressures were less, commercial considerations weighed less heavily in public and official thinking.

In the same vein, Ireland insisted that the wording in Article 9 of the EU Water Framework Directive would allow an opt-out from the requirement of full cost recovery of water services by sector by 2010 (EC, 2000). However, if Ireland could meet the social and distributional concerns and implement charging, not necessarily within the specified timeframe, then our opt-outs "could be saved" for other causes.

We have now looked at three examples of market-based policies, in the fields of global warming, refuse and water services. In the case of global warming, the weakly regressive effects were noted of the carbon tax with revenue recycling to reduce employers' social security contributions. In the cases of the two environmental services, the strongly regressive nature of implementing the charges on their own was described. Our attention now turns to the options for mitigating these effects.

4.3 Options for Offsetting Regressive Effects of Economic Instruments

Bearing in mind that incentives to good environmental behaviour should ideally be maintained, it would be useful to see if the option of waiving taxes and charges can be avoided. Ultimately, society will benefit from the "educational" role played by such charges, and ideally everyone should benefit from this role and not be unfamiliar with charging regimes if their financial circumstances improve or when they are confronted by charging abroad. Taking stock of the discussion so far, all three examples of marketbased instruments provide revenue to, or save expenditure by, general government. The adequacy of means for compensation is not in question. These instruments can be seen as an opportunity for replacing (part of) some other tax which, unlike the proposed environmental tax or charge, might be economically distorting.

No revenue would arise however in the case of a policy that allocated grandfathered emissions permits, that is, free of charge (see the previous paper by Fitz Gerald *et al.*, in this volume). That policy would be markedly regressive because in addition to causing price rises similar to those resulting from carbon taxes, company shareholders would become owners of valuable permits. Leaving aside this example, what are the options for alleviating regressive effects?

The options and the issues arising can be described under the following headings, which start at the macro level and progress to options at micro level.

- Reducing or altering indirect taxes. The desired reduction in regressive effects could be achieved by reducing other regressive taxes, such as VAT. Reductions in VAT may not counteract the regressivity sufficiently, though they could be helpful in the case of households where incomes were below or close to the tax threshold and which could not benefit from income tax cuts.
- 2. Increasing income tax thresholds, or reducing rates of tax on low incomes would confer benefits on low-income households, and also on high-income households. Allowing the environmental charge against income tax at the standard rate, as for refuse charges at present, can have roughly similar effects. Non-tax payers would not be able to benefit, however. Selective reduction of social security contributions of low-income labour would counteract regressivity. Reductions in social security contributions were already part of the package in the carbon tax analyses described above, but there may be scope for differentiated reductions.
- 3. An equal lump-sum amount returned to each household, corresponding to the value of the *average* environmental tax or charge, could be an effective means of offsetting regressive effects of eco-taxes and charges. Lump-sum returns are sometimes held up as the textbook "ideal" way to compensate. This is partly because low-

income households consume less energy and environmental services so that lump-sum compensation leaves them more than compensated, in contrast with high-income households which are less than fully compensated. It would guarantee to remove regressive effects. The disadvantage is that the economic benefits of reducing distorting taxes such as labour taxes are then foregone. But while foregoing this benefit, there may be practical advantages to allocating some of the funds as lump-sum returns if addressing income distribution in a visible way is more important than removing tax distortions.

The recent replacement of income tax allowances by tax credits offers just such an opportunity for lump-sum compensation, though a mechanism for awarding credits to low-income households with incomes below or close to the tax threshold would still be needed. Of the 1,769,000 people on income tax records, 668,000 are exempt from tax. They present a difficulty because they cannot benefit from a tax credit at present and the number of exemptions has increased of late as policy has aimed to reduce the numbers paying tax.

An extended version of the Family Income Supplement could be a vehicle for compensating these people. Better still might be a system of awarding "refundable tax credits", currently being examined by a special Working Group set up under the Programme for Prosperity and Fairness. Under a refundable tax credit system some benefits could be administered by the tax system rather than by the welfare system. This would mean that those who did not have enough tax liabilities to make use of a tax credit would see their tax liability become negative, and receive a payment from the authorities.³¹ Experience elsewhere has shown that there may be some advantages to such an innovation. By its comprehensiveness it would certainly ease the task of offsetting the regressive effects of economic instruments and it would be an ideal vehicle for lump-sum compensation.

In some instances the lump-sum compensation would be more appropriate if it were awarded per head, rather than per household or family. It would then be necessary to know the numbers of persons in the household and this information might not be readily to hand to the relevant organisation. The electoral register and the children's allowance books would go a long way to supplying the information but gaps in information spring to mind – for example children aged 16 and 17 who have left education and no longer qualify for the allowance nor for inclusion on the electoral register. (The example below of the water tariff operating in Flanders requires this information on numbers in the household.)

4. The social welfare system can be called upon in the normal way that it deals with rises in the costs of living. Pensions, unemployment benefit, family income supplement for those in work, *et cetera*, can be raised to compensate households. An example that was successful a decade ago was the introduction of the smokeless fuel allowance for Dublin. This

compensated households in cash for the increased costs of smokeless coal compared to smoky coal. The difference in the case of the introduction of economic instruments under discussion here is, first, one of much larger scale and, secondly, the government would have the money to hand to finance the increase in social welfare expenditure.

The various options considered so far are measures that the government can introduce, through the tax system alone, through integration of the tax and social welfare system, or through the social welfare system on its own. There are other measures that are more closely focussed on specific aspects or that involve structuring the charge or tax in a particular way, as follows.

- 5. Subsidies to improve "technical performance" that helps the economic instrument to achieve its aim. For example measures aimed at the homes of the elderly or less well-off can have multiple benefits. Measures could include home insulation, supply of compost bins or repair of water-leakage in the home. The possibilities here are numerous and some are already in operation to some degree.
- 6. In the case of environmental services, the tariff structure can be manipulated to be progressive. The supplier can reduce the fixed cost element or a portion of it, where there is such a cost. However difficulties can arise if pricing principles depart from the underlying economic realities of the supply process. Neither should there be a bonanza to the supplier if the supplier is in turn compensated by government.
- 7. An option is to levy no charges on people below a certain threshold income. In case this risks creating a "poverty trap" whereby people are discouraged from seeking work in order to maintain their benefits, an alternative is to impose a cap on the amount that households on certain welfare payments would pay for an environmental service. The government can require companies/utilities to operate this special tariff. In the case of uncompensated private companies, cross-subsidising by other customers would be required to make up the shortfall. In the UK, for example water customers pay an extra 50 pence per year to finance the waiver or cap granted to low-income customers. Unfortunately, waivers and caps could discourage the adoption of good environmental habits on the part of recipients and should be avoided.
- 8. With volume-based charging, the burden of the charge can be alleviated by granting a free amount of the service to all, like a given weight of rubbish removal or volume of water per head. In Flanders, for example, 40 litres of water per head per day is given free, which is under 30 per cent of average daily consumption. The costs of this allowance are made good by a rise in the volumetric price of supplies above this threshold. Efficiency and equity are met to some extent. The free allowance has the virtue of being small enough to ensure that few households will face a zero price, so there is still an incentive for

careful use. It covers a certain core water need in the home and it is fair by being allocated per head (van Humbeeck, 2000). Wellconsidered schemes would still be required to assist the most vulnerable, however.

9. The most vulnerable would include those that are special cases, such as people with medical conditions that require extra energy use, water services or whatever. These special cases are already catered for in other contexts and should simply be extended to deal with environmental taxes/charges. Careful advance preparation must be undertaken.

Two general issues that could arise merit discussion here. One is the question of whether benefits in cash are better than benefits in kind. A benefit in kind that is surplus to what the household would choose to purchase if it had the equivalent amount of money, renders it less well off than it would be if it had received the money equivalent instead. This has been called "unpreferred expenditure" if by dint of having the money instead, the household would have been able to buy some different, preferred, purchases (Conniffe, 2000). (The household would then have been on a higher indifference curve.) There are arguments for benefits in kind, depending on the circumstances, and benefits in kind do play a role in the alleviation of poverty (Nolan and Russell, 2001) but benefits in cash are preferable. Allowing households no choice as to how they spend the money insures that it is spent on the item in question, but it also implies that the inhabitants should not have options. If benefits in kind are used, such as the free fuel schemes, it is important that they be as flexible as possible, in terms of fuel type and timing of use, et cetera, and reviewed carefully.

The second issue concerns public versus private supply. Whether the item subject to the environmental tax/charge is privately or publicly supplied is in theory immaterial. The free electricity scheme can still operate with a privatised ESB. In practice, the costs to low-income families of private services tend not to be subvented. In the UK, for example, rules have been drawn up by the water regulator and government on how the water companies should behave towards vulnerable customers, as a result perhaps of bad treatment after privatisation, and there is no subsidy.

Having sketched the options and considered some issues, we can sum up by noting that there are many methods for countering the regressive effects. The compensation options that can comprehensively target incomes that fall below or close to the tax threshold consist of the social welfare system with an extended Family Income Supplement and the tax credit or, better still, the refundable tax credit, currently under discussion. We turn now to check our three examples of market-based instruments to see what could be the appropriate means for compensation in each case.

4.3.1 COMPENSATION FOR THE EFFECTS OF CARBON TAXES (OR AUCTIONED TRADABLE PERMITS)

A system of tradable permits that are not auctioned would be highly regressive without providing government with the means for redressing this result. We will set this example aside (Fitz Gerald *et al.*, 2002).

Auctioned tradable permits, on the other hand, would have price effects that are broadly similar to those arising from a carbon tax. The overall effects would be similarly dependent on how the revenues are spent.

Use of revenues from carbon taxes or auctioned permits to fund the reduction of other taxes (other than externality taxes) amounts to removing a distortion. With the lower tax rates prevailing at present, the benefits of reducing taxes on labour found in the above-mentioned studies would be less significant, though it could still be worth doing.³²

The extent and nature of the regressive effects that would result from the introduction of carbon taxes would depend on the recycling option chosen. However, even in the benign scenario, such as that described by Barker and Köhler (1998) where revenue is recycled to reduce employers' social security contributions and social benefits are indexed to wages, the results are weakly regressive. That is, though all expenditure groups are predicted to gain, income disparities rise. If the rise in disparities were to be avoided then intervention would be necessary to counter it.

The results could be made more progressive by means of the social welfare system, which has a regime in place. Fuel allowances, in cash, and the Family Income Supplement would be appropriate means. Alternatively, if refundable tax credits became an option they could be introduced in a tapered way. Many combinations could be considered. It would indeed be possible to recycle all revenue in lump-sum compensation if refundable tax credits became operational. If lump-sum compensation were the only way to make carbon taxes acceptable then the potential benefits of recycling through labour taxes might be dispensed with. The lump-sum compensation could be set at the national average carbon tax per head (per equivalent adult) and paid to everybody by means of the refundable tax credit mechanism. The results would be decidedly progressive.

In addition, certain targeted energy saving measures would be worth adopting. The introduction of carbon taxes may in fact be the catalyst that brings in a programme to upgrade the housing stock as outlined in the *National Climate Change Strategy* and the *Green Paper on Sustainable Energy* (DELG 2000, DPE 1999). A recent study looked at a possible ten-year programme of upgrading the housing stock to the insulation standards of new housing. Using "rigorous and conservative estimating techniques" the societal benefits were valued at three times the costs with a reduction of nearly three million tonnes of annual emissions of CO_2 (Brophy *et al.,* 1999). (As a yardstick, 61 million tonnes of CO_2 equivalent in 2008-2012 is Ireland's limit under the Kyoto Protocol.)

4.3.2 COMPENSATION FOR THE EFFECTS OF CHARGES FOR HOUSEHOLD REFUSE

The 1995 Finance Act introduced an annual income tax relief for individuals who pay service charges. In brief, anyone liable to income tax can claim up to f_1 150 against tax, depending on the types of charges, at the

³² Analysis of the marginal social cost of the different forms of taxation, in the manner of Honohan and Irvine (1987), is needed for determining which taxes are currently the most distorting and therefore the best candidates for replacement by eco-taxes

standard rate of tax. This amounts to a flat-rate maximum of ± 30 to the household and in recent years some ± 2 million or so of relief has been allowed to about 80,000 persons, giving an average annual relief of about ± 27 per claimant.

It is surprisingly difficult to discover what procedures were generally used to help persons dependent on social welfare or whose incomes are too low for them to be able to benefit from the above tax allowance. Some local authorities, such as Dublin Corporation, offer a waiver. Others do not because the service is provided by a private operator. It was not clear what general methods were applied when people under those authorities are unable to pay. Perhaps there is recourse to the Health Boards. With the projected rise in charges it would be important to know how such cases are dealt with from one region to another. The issue is a serious one and needs to be addressed in a satisfactory manner otherwise resentment will be justifiable.

It would be helpful to know how the charges impact generally on household finances, now and in the future. For example, a major source of unfairness has been the absence of charges in some authority areas. It also makes a uniform policy of relief less appropriate. An allowance, in the manner of the smokeless fuel allowance along with the Family Income Supplement granted in selected areas, might suffice. The system of tax credits or, more comprehensively, of refundable tax credits would also be effective.

In the last few years, charges have risen and the authorities could point to the fact that general taxes have simultaneously gone down. Unfortunately, the opportunity was not taken to link the rise in charges to the reduction in taxes, or to present this as a "package" or a replacement along the lines that people said they wanted.

4.3.3 COMPENSATION FOR THE INTRODUCTION OF METERED CHARGES FOR DOMESTIC WATER SERVICES

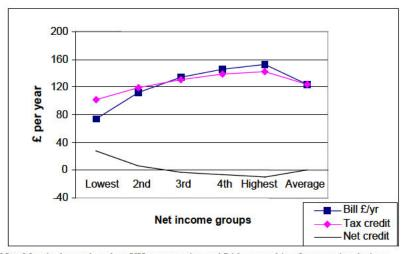
The final example is metered charges for domestic water services and because this issue has not been described elsewhere this section goes into some detail. Water is special. Along with health care it is probably the most special of items, if such grading is even appropriate. It goes without saying that affordability is a priority. But whether we like it or not, water is an economic commodity. Given environmental realities, the costs of meeting higher standards and growing demand, the need for efficiency is obvious. The way that we pay affects the total we pay and prices should reflect the whole truth.

We saw above the regressive results of the introduction of metered water charges. In Figure 4.5 below these are reproduced as the darker line (with squares), called "Bill f/yr". We noted that a lump-sum amount of money or tax credit returned to each household, corresponding to the value of the average charge, would be very effective in offsetting regressive effects.

It was also noted from Figure 4.3, however, that water use per head is higher when there are few household inhabitants. Pensioners and single parents for example would be inadequately compensated if average water use per head were the yardstick. To be progressive and fair, compensation should relate to average water use per head *relevant to the bousehold size*. Compensation calculated on this basis is shown in Figure 4.5 as the line called "tax credit", which starts higher than the line representing the bill paid and then crosses it. Comparing the two lines, households in the lower income quintiles are more than adequately compensated by this method, and those in the higher quintiles are under compensated – a satisfactory outcome. The net effect, the difference between the compensation and the bill is shown as "net credit" at the bottom of the figure. For the average household, shown on the right-hand side, the net credit is consequently zero.

Evidently it would be convenient if a system of refundable tax credits were in operation to facilitate streamlined compensation in the above manner. In addition to the need to set up such a system there is the task of obtaining the numbers of inhabitants in each household. Numbers are required in order to allow the calculation of "credit due" in a way that takes account of higher usage per head in households with few inhabitants, to make the system really fair.

Figure 4.5: Hypothetical Calculation of the Annual Household Bill for Water Services, Tax Credit and Net Change in the Household's Financial Situation, by Income Group



Note: Magnitudes are based on UK consumption and Irish ownership of water-using devices, and are illustrative only

4.4 Conclusions

L he accepted principles for taxation are efficiency (including environmental efficiency), equity and simplicity (Convery, 1985; Commission on Taxation, 1982). This paper has concentrated on the equity aspect, while firmly holding on to the aims of efficiency and simplicity. The discussion centred on three examples of economic instruments, namely carbon taxes, charges for refuse and metered charges for water services delivered to the domestic sector, all ideally based on the quantity of pollution. Each of these examples is regressive if introduced on its own without compensating measures. General government would be in pocket and therefore in a position to respend the revenues. In deciding how to respend, governments have a choice of objectives. On the one hand governments can choose to concentrate respending on reducing distorting taxes. On the other, they can alleviate the regressive effects to such an extent that the result is actually progressive. There is also a range of combinations in between to choose from.

Leaving the choice of objectives aside and concentrating on the distributional aim, we saw that there are numerous options for alleviating regressive effects, and that even the contentious matter of metered water charges could be tackled satisfactorily if we wished. It was pointed out that waivers or reduced environmental charges and taxes would not be the best method if incentives became blurred as a result. The social welfare system's benefits, preferably in cash rather than in kind, are well suited to compensate households that are in the social welfare net. Households that are engaged in low paid work are not so easy to target unless the terms of the Family Income Supplement were extended. The recently introduced system of tax credits brings closer the possibility of awarding lump-sum compensation, which would be a simple and progressive way of redressing the regressive effects. At present however, this option can only benefit those households that are paying tax. Use of the so-called refundable tax credits, currently under discussion, would be worth investigating because they could comprehensively address the gaps in the current social welfare and tax systems.

Above all it is important to implement environmental charges and taxes as a visible "package", which includes reduction of some existing taxes or increases in some receipts. Such an approach would quell the "double taxation" criticism of charges. Further consultation of the public, with the offer of realistic options, would also be worthwhile.

REFERENCES

- BARKER, T. and J. KÖHLER, 1998. "Equity and Ecotax Reform in the EU: Achieving a 10 per cent Reduction in CO₂ Emissions Using Excise Duties", *Fiscal Studies*, Vol. 19, No. 4, pp. 375-402.
- BARRETT, A. and J. CURTIS, (forthcoming). *The effect of weight-based charges for solid waste services*. Ongoing study at The Economic and Social Research Institute, commissioned by the Environment Protection Agency.
- BARRETT, A., J. LAWLOR and S. SCOTT, 1997. The fiscal system and the polluter pays principle A case study of Ireland. Ashgate, Aldershot.
- BROPHY, V., J. P. CLINCH, F. J. CONVERY, J. D. HEALY, C. KING and J. O. LEWIS, 1999. "Cost of Heating Ireland", report prepared for Energy Action Ltd, Dublin: Energy Research Group/Environmental Institute, University College Dublin.
- CALLAN, T., M. KEENEY, B. NOLAN, J. WALSH, 2001. Reforming Tax and Welfare: Report to the Department of Social, Community and Family Affairs, Policy Research Series, No. 42, Dublin: The Economic and Social Research Institute.

- CONNIFFE, D., 2000. "The free electricity allowance and the Engel curve", *The Economic and Social Review*, Vol 31, No 2, April.
- COMMISSION ON TAXATION, 1982. First Report of the Commission on Taxation Direct Taxation, Dublin: Stationery Office.
- CONVERY, F. J., 1985. "Taxation and the Environment", Fourth Report of the Commission on Taxation, Dublin: Stationery Office.
- CURTIS, J., 2001. "Disposals of solid waste", in Scott *et al.*, 2001. (Data on local authorities derived from *Consumer Choice*, 2000. The magazine of the Consumers' Association of Ireland, October 2000.)
- DEPARTMENT OF THE ENVIRONMENT AND LOCAL GOVERNMENT, 2000. National Climate Change Strategy, Dublin: Stationery Office.
- DEPARTMENT OF PUBLIC ENTERPRISE, 1999. Green Paper on Sustainable Energy, Dublin: Stationery Office.
- EC, 2000. "Directive 2000/60/EC of the European Parliament and of the Council of 23 October 2000 establishing a framework for Community action in the field of water policy". Official Journal of the European Communities, L 327, Vol 43, 22 December.
- EPA, 2000. Ireland's Environment A Millennium Report. Environmental Protection Agency, Johnstown Castle Estate.
- ESRI, 1994. Report on attitudes to the Environment A survey undertaken for the Department of the Environment, (survey appended to the International Survey of Attitudes to the Environment, 1993), reported by Whelan, B. J., M. Murphy and S. Scott.
- ESRI, 2000. (Questions appended to the Consumer Survey, November).
- FITZ GERALD J. and D. McCOY, 1992. "The macro-economic effects of carbon taxes", in J. Fitz Gerald and D. McCoy (eds.), *The Economic Effects of Carbon Taxes*, Policy Research Series, No. 14, Dublin: The Economic and Social Research Institute, (papers delivered to a conference in November 1991).
- FITZ GERALD, J., D. McCOY and J. HORE, 2002. Are tradable emission permits the way to go?", in D. McCoy and S. Scott (eds), Green and bear it? Implementing market-based policies for Ireland's environment, conference proceedings, Dublin: The Economic and Social Research Institute, this volume.
- HERRINGTON, P., 1996. Climate Change and the Demand for Water, London: HMSO, pp. xi + 164.
- HONOHAN, P. and I. IRVINE, 1987. "Marginal Social Cost of Taxation in Ireland", *The Economic and Social Review, Vol.* 19, No. 1, October.
- LAWLOR J., 1996. "The Use of Economic Instruments for Environmental Services in Irish Local Authorities", *Administration*, Vol 44, No. 1, Spring.
- NOLAN, B. and H. RUSSELL, 2001. Non-Cash Benefits and Poverty in Ireland, Policy Research Series, No. 39, Dublin: The Economic and Social Research Institute.
- OECD, 1995. Climate Change, Economic Instruments and Income Distribution, Paris: OECD.
- OECD, 1996. Implementation Strategies for Environmental Taxes, Paris: OECD.
- OECD, 2000. Environmental Performance Reviews Ireland, Paris: OECD.
- O'MAHONY, M., D. GERAGHTY and I. HUMPHREYS, 2000. "Distances and time based road pricing trial in Dublin", *Transportation*, Kluwer, 27.
- PEARCE, D., 2001. "Water pricing: conceptual and theoretical issues" in European Commission, *Pricing water – economics, environment and society.* Conference proceedings, Sintra 6&7 September 1999, ISBN 92-894-0681-X.
- SCOTT, S., 1992. Carbon Taxes: Theoretical Considerations and Estimates of the Effects on Households" in J. Fitz Gerald and D. McCoy (eds.), *The Economic Effects of Carbon Taxes*, Policy Research Series, No. 14, Dublin: The Economic and Social Research Institute.

- SCOTT, S., 1996. "Social Welfare fuel allowances...to heat the sky?", Dublin: The Economic and Social Research Institute, Working Paper, No.74.
- SCOTT, S., 2001. "Water pricing: conceptual and theoretical issues", in European Commission, Pricing water - economics, environment and society. Conference proceedings, Sintra 6&7 September 1999, ISBN 92-894-0681-X.
- SCOTT, S. and J. LAWLOR, 1997. "Environmental Services", chapter 5 in A. Barrett, J. Lawlor and S. Scott, (eds.) The Fiscal System and the Polluter Pays Principle, A Case Study of Ireland, 1997, Aldershot: Ashgate.
- SCOTT, S., J. CURTIS, J. EAKINS, J. FITZ GERALD and J. HORE, 2001. Environmental accounts: timeseries and eco-taxes, report to the European commission DG XI in co-operation with Eurostat B1.
- VAN HUMBEECK, P., 2000. "Water pricing in Flanders. The 1997 reform in the domestic water supply sector: background and first assessment" in A. Dinar (ed.), The political economy of water pricing reforms, Oxford: Oxford University Press.

APPENDIX 4.1

 \mathbf{I} he question on charges in surveys undertaken in 1993 and 2000 was as follows:

"Finally, to meet EU obligations regarding the protection of the environment, it will be necessary to improve our methods of waste disposal and other services. These improvements will have to paid for, one way or another. This may be through higher taxes such as income tax, VAT etc., or through fixed service charges on households or by charges based on the amount of the service a household or firm uses (for instance, by metering water and charging per gallon used. In relation to each of the following services, how do you feel it should be paid for?"

	Increases in taxes	Fixed Service Charge	Charge for amount used
Supply of drinking water: Dealing with household garbage through			
recycling, treatment or disposal:			

APPENDIX 4.2

Table A4.1: Numbers in Household and Ownership of Water-Using Appliances, by Household Net Income Groups (Quintiles)

	Quintile 1	Quintile 2	Quintile 3	Quintile 4	Quintile 5	Average of all households
Number of persons per household Household net income,	1.4038	2.6266	3.3508	3.7428	3.9578	3.0172
£/week	95.31	204.13	339.10	491.13	846.65	395.29

Ownership or can avail of (% of households):						
Washing machine	71.3%	90.5%	97.2%	98.8%	98.9%	91.4%
Dishwasher	7.7%	18.2%	28.1%	36.3%	56.7%	29.5%
Indoor flush toilet	92.6%	97.4%	99.6%	99.9%	99.2%	97.7%
Bath or shower (not shared)	89.4%	96.2%	99.5%	99.9%	100.0%	97.0%

Source: 1998 Living in Ireland Survey, Dublin: The Economic and Social Research Institute

Note: The question on ownership was phrased: "Do you own or can you avail of ... "

Note that the income quintiles are not expressed on the basis of equivalised adults

Table A4.2: Provisional Quantities and Current Costs of Water Services (Water Supply and Waste Water) in Ireland, Based on Figures of Consumption per Capita from Anglian Water, by Household Net Income Quintiles

	Quintile 1	Quintile 2	Quintile 3	Quintile 4	Quintile 5	Average of all households
Average numbers of persons per household	1.40	2.63	3.35	3.74	3.96	3.02
Litres/head/day (provisional estimates)	139 (162)	134 (137)	131	131	131 (127)	132
Litres/household/day (provisional estimates)	`196 ´	` 353 [´]	440	490	` 519 [´]	399
Annual current cost of water plus waste water per household, £ Cost as a proportion of household net income, $\%$	£73.90 1.5%	£112.42 1.1%	£133.71 0.8%	£145.83 0.6%	£153.05 0.3%	£123.61 0.6%
Litres/head/day for the above household size for all income groups ¹	221	145	128	123	121	132
Litres/household/day for the above household size for <i>all</i> income groups ¹ Tax credit per household £	310 £101.81	381 £119.12	429 £131.03	462 £138.93 -£6.90	478 £142.86	399 £123.61
Net change per household, £	£27.1	£6.70	-£2.66	-20.90	-£10.20	£0

Notes: Average numbers in household are taken from Table A4 1

Use (excluding customer losses) by the *average* Irish household, which has 3 02 inhabitants, was derived from the relationship between water use and household size shown in Figure 4.3 for unmetered households, in the sample from Anglian Water. For the *quintiles*, ownership of water-using equipment from Table A4.1 was used in conjunction with ownership/usage/volume tables by Herrington (1996) to derive water use. Bracketed figures are based on Herrington and are "unadjusted" for Irish conditions.

The current cost per household was calculated, first, for the average of all households by dividing total estimated current costs for domestic water and waste water, approximating £122 million in 1998 (Scott *et al*, 2001), by 1 25 million households, and then £26 per household was added for administration. A more correct price would be based on long-run marginal cost (Pearce, 2001) Costs for quintiles were simply calculated pro rate the above litres/household/day, ignoring the potential use of a tariff consisting of several parts. The example is for illustrative purposes only

¹Based on the relationship between water use (excluding customer losses) and household size shown in Figure 4.3 for *all* unmetered households (i.e. not quintile specific), in the sample from Anglian Water

5. ACCEPTABILITY AND IMPLEMENTATION PROBLEMS

Frank J. Convery³³

5.1 Introduction

In this paper I explore what might be the factors that drive the adoption of environmental taxation in countries in general, and in Ireland in particular, with a view to deriving a template of the pre-conditions that seem to be necessary if substantive action is to be achieved. In doing so, I draw on some of the insights emerging from a research project called PETRAS, insights from the literature, and intuition. PETRAS is an EUfunded research project, co-ordinated by the University of Surrey and has partners from Denmark, Germany, the UK, France and Ireland; the sequence of this listing is in approximate order of the extent to which environmental tax reform (ETR) - defined as an overt attempt to shift taxes from labour to environmental degradation - has been embraced. Its methodology involves extensive interviews with key policy leaders, business interests, and focus groups representative in some sense of the public.34 Unfortunately, this work is still in progress, so that I can only present the hypotheses that are emerging as being plausible. Definitive conclusions are yet to be drawn. I also draw on a parallel piece of research being undertaken on the fiscal response in Western Europe to the "revolt" against higher transport energy taxes, which started in France in October 2000, and spread to a number of others. (Convery and McMahon, 2001).

Much of the discussion is addressed to environmental taxation, but I also touch on emissions trading. The factors that appear to inhibit acceptability and implementation include the following: governments don't need the money; lack of leadership by the Department of Finance and Treasury; antagonistic popular culture reflected in religious ethos; no perceived need for tax reform, and specifically, no perceived need for reduction in taxation on labour and the existence of the double dividend; perception that environmental effectiveness is negligible or ambiguous;

³³ Environmental Studies, University College Dublin

³⁴ The Irish contribution is being led by Louise Dunne as part of her PhD, under the supervision of Dr Peter Clinch, Department of Environmental Studies, UCD, Richview, Clonskeagh, Dublin 14 PETRAS website: http://www.soc.surrey.ac.uk/petras/

concerns about impacts on competitiveness and (in the case of carbon tax proposals) "Carbon Leakage"; populist culture against "charges" and its political saliency; inhospitable political geography - the saliency of public environmental sentiment and "the Greens"; absence of economics and economists in public administration; lack of "champions"; emphasis on investment as the main policy instrument; lack of environmental economics research; lack of "market signal" alternatives to taxes and charges; inflationary pressures, and need for compliance with the Maastricht criteria; high degree of fossil fuel dependency; absence of an industry/business lobby in favour of green policies generally, including environmental taxation; degree of (dis)trust of government; and finally, ceiling on politically viable increases in taxes on transport fuels likely to have been reached. Below, I discuss each of these in turn: There is considerable variation in the degree to which there is evidence to support the proposition posited, and there is an inevitable corresponding asymmetry in the extent and quality of the supporting discussion.

GOVERNMENTS DON'T NEED THE MONEY

There is some evidence to support this proposition. It seems likely that the introduction by the Chancellor for the Exchequer in the UK of the "fuel tax escalator" owed more to financial need than to environmental concern. German unwillingness to reduce taxes on petrol after the "October 2000 rebellion" seems to owe something to the fact that the revenues were needed to reduce social insurance taxes on labour. (Convery and McMahon, 2001). The Irish reluctance to implement environmental tax reform is also consistent with this proposition.

LACK OF LEADERSHIP BY THE DEPARTMENT OF FINANCE AND TREASURY

In most countries that adopt a "green tax strategy", the department of Finance/Treasury is a key mover and player. The Treasury in UK (Norman Glass *et al.*), Environmental Tax unit (Jan van der Vaart) in The Netherlands, Thorvald Moe in the Ministry of Finance in Norway have all been crucial enthusiasts, albeit often with very different philosophies. Lack of success of tax reform in France may be a product in part of antipathy by the Ministry of Finance. This pre-requisite applies not only to developed countries. In Chile, the introduction of emissions trading to address particulate air pollution in Santiago was "driven" by the interest and commitment of H. Bucci, then – circa 1990 – Minister for Treasury (Convery and Katz, 2002).

However, this does not seem to be an absolute pre-requisite. Green tax reform in Germany was not "driven" by the Ministry of Finance, but it did, as we shall see later on, have a pro eco-tax lobby, and a political force in favour.

ANTAGONISTIC POPULAR CULTURE, REFLECTED IN RELIGIOUS ETHOS

In an interview with Peter Conrad in The Observer Review Section, (6th May, 2001) the great Finnish Soprano Karita Mattila is quoted as saying: In

Finland, I was brought up to think that anything which gave you pleasure must be bad. This spirit of suffering as an

Country	Unleaded Petrol	Diesel	Diesel for Industrial Use	Heating	VAT rate	Religious Affiliation
European	Petroi		industrial Use	Gas Oil	(%)	
Union						
Austria	444	308	308	75	20	Roman Catholic (84%)
Belgium	539	317	20	6	21	Roman Catholic (86%)
Denmark	485	334	334	287	25	Lutheran (89%)
Finland	615	357	60	60	22	Lutheran (88%)
France	628	389	84	84	20.6	Roman Catholic (74%)
Germany	547	346	346	45	15	Lutheran and Lutheran
						tradition (43%); Roman
						Catholic (36%)
Greece	428	272	272	149	18	Greek Orthodox (96%)
Ireland	421	366	53	53	20* 12.5	Roman Catholic (93%)
Italy	581	425	127	51	20	Roman Catholic (83%)
Luxembourg	268	322	20	0	15** 12	Roman Catholic (95%)
Netherlands	610	351	51	51	17.5	Roman Catholic (36%)
						Dutch Reformed (19%)
D ()	500	005	005		1 + + + +	Reformed (Calvinist)(8%)
Portugal	508	295	295	Na	17 5***	Roman Catholic (84%)
Spain	434	291	85	85	16	Roman Catholic (95%)
Sweden	576	406	406	229	25	Lutheran (85%)
UK	666	666	43	43	17.5	Anglican (55%) Roman
						Catholic (9%)
Other						Presbyterian (3%)
Japan	430	263	16	16	5	Buddhist
Norway	430 683	203 539	Na	Na	23	Lutheran (88%)
Canada	70	28	28	1Na 0	23 7	
US	70	20	20	0	1	
03 * E + C			0	0	-	

Table 5.1: Excise Duties (US\$ per 1000 litres) and VAT (Percent) on Mineral Oils, EU and Japan, 1st January 1998.

* Except for heating gas oil

** Except for unleaded petrol and heating gas oil, where it is 12 per cent

*** 17 per cent for unleaded petrol, 5 per cent for diesel and industrial use

Source: OECD, 1999, pp 46, 47

Carpenter (1994)

obligation is captured in the populist definition of a Calvinist, as someone who worries that someone somewhere may be enjoying themselves.

The enthusiasm for implementing a range of green tax measures seems to diminish as you move from the cold Nordic North, dominated by Lutheran and Calvinist impulses, to the Catholic South. However, an examination of the magnitude of excise duties on fuel yields a somewhat more ambiguous picture. As regards unleaded petrol, Norway, the UK, France, Finland, Italy and Sweden are the leaders, in that order; as regards diesel, the UK, Norway, Italy and Sweden are the rank-ordered leaders. (Table 5.1)

The antipathy to taxation so well discerned by Edmund Burke:

To tax and to please, no more than to love and be wise, is not given to men.

On American Taxation

leads in turn to strong public reactions against proposals which makes their introduction difficult or impossible politically.

NO PERCEIVED NEED FOR TAX REFORM

(and specifically, no perceived need for reduction in taxation on labour and the existence of the double dividend).

In many of the countries that have embraced "green taxation" there has been an implicit need to reduce taxes on labour, and "green taxes" have been used as a justification for such reduction. Formal Green Tax Commissions have typically been used to address the opportunities, including any double dividend potentials (Schlegelmilch, 1997). The double dividend argument is simple and seductive; by imposing taxes on environmental bads, and recycling the revenue to reduce taxes on labour, under certain conditions, you can simultaneously improve environmental performance and economic performance.

In the various partial equilibrium models using "real" data described in Barker and Johnstone (1999), it is found that imposing a carbon energy tax and recycling the revenues in the form of reduced payroll taxes will increase costs in the "carbon intensive" sectors – iron and steel, chemicals, non ferrous metals, and paper. All other sectors will experience cost reductions, and there will be an overall improvement in economic performance. This is consistent with findings by Nordhaus (1993) to the effect that when carbon tax is recycled as a lump sum to households, it results in a "significant net loss" of GDP. However, when tax revenues are used to reduce taxes judged to be burdensome, and imposing dead-weight losses, the annualised GDP rises.

Conversely, using general equilibrium models, Bovenberg and de Mooij (1994) and Goulder (1995) conclude that the double dividend is a chimera. The dichotomy is explained by de Mooij (1999, p. 295) as follows:

The incidence of environmental taxes is borne by labour incomes. Accordingly, labour taxes and environmental taxes distort labour supply decisions in a similar way. The direct labour tax is more efficient from a revenue raising perspective than the environmental tax because the latter tax also changes the composition of consumption over clean and polluting commodities, thereby eroding the tax base. Therefore, viewed from a nonenvironmental perspective, environmental taxes involve a higher excess burden. The presence of distortionary labour taxes thus makes it less attractive for the government to rely on environmental taxes for revenue raising purposes.

Parry (1995) explains the difference in views by the use of different methodologies, namely, partial versus general equilibrium approaches. In particular, Parry argues that partial equilibrium models – used by the proponents of the double dividend – ignore the interactions between environmental taxes and pre-existing tax distortions. These so called "tax interdependence" effects are responsible for the failure of the double dividend in general equilibrium models. Barker and Johnstone (1999) counter as follows:

General equilibrium models assume constant returns to scale, perfect competition, in most if not all sectors, welfare maximisation by representative consumers and full employment.

While the academic debate continues, it does seem as though the double dividend, whether it exists or not, has been a factor in inducing green tax policies in high unemployment countries in particular, including Germany and Italy. The UK is somewhat of an outlier in using double dividend type arguments in relation to the climate change levy, since the economy is approaching full employment. In Ireland when we had high unemployment, Des Geraghty of the Irish Congress of Trade Unions spoke sympathetically about double dividend opportunities, but full employment and fears about inflation have since pushed this theme off the agenda.

PERCEPTION THAT ENVIRONMENTAL EFFECTIVENESS IS NEGLIGIBLE OR AMBIGUOUS

It is often argued that higher taxes or charges will have zero or negligible effects on environmental performance, or that to achieve environmental objectives, the taxes would have to be so high that they would be politically impossible (Boyle, 2000). The implication for policy being that some other policy instrument is to be preferred. There is in fact evidence to support the environmental effectiveness of some taxes and charges (EEA, 2000).

Denmark

For example, with regard to the saliency of CO_2 taxes, there is evidence from Denmark, Sweden and Finland. The Danish energy/ CO_2 taxes have probably contributed to the fact that, since 1986, energy consumption has remained fairly constant, and emissions have decreased, while real GDP has risen by more than 50 per cent. (Enevoldsen, 1998; Danish EPA, 2000). It has been assessed that the energy policy package introduced in 1995 will reduce CO_2 emissions by 3.8 per cent by 2005, of which 2 per cent will be realised as an impact of taxes (Danish Government, 1999).

Sweden

The introduction of the CO_2 tax in 1991 was estimated to have led to a reduction in carbon dioxide emissions of 5 million tonnes by 1994, representing 9 per cent of total CO_2 emissions (Swedish EPA, 1997). However, following reduction in this tax rate in 1992, CO_2 emissions from industry were found to have increased by a quarter. In 1995, the tax rates were doubled for industry to counter this trend, and further increases are proposed for 2001.

Finland

A Finnish study showed that the CO_2 tax is among the highest in Europe. The tax was introduced in 1990. Without the impact of energy taxation, emissions would have been 4 million tonnes, or 7 per cent, higher than the 57 million tonnes recorded in 1998. (Prime Minister's Office Publication Series, 2000).

Absolute Taxes	Response	Sources	Comment
Tax on motor fuel	Long term price elasticity of demand -0.65 to -1.0	Goodwin, 1992; NEI, 1991; Sterner, 1990; RCEP, 1994;	But the UK has the highest excise taxes on unleaded petrol in the EU, but also the highest share of cars in land based transport. (European Commission, 2000)
Diesel	Long term price elasticity of demand -0.60	NEI, 1991	In the UK, average fuel efficiency of articulated lorries over 33 tonnes increased between 1993 (when fuel escalator was introduced) and 1999 (DETR, 1999).
CO ₂ taxes, Denmark	2 per cent reduction in emissions due to the tax	Danish Government, 1999.	
CO ₂ tax, Sweden	Tax introduced in 1991 estimated would reduce emissions by 9 per cent	Swedish EPA, 1997	
CO ₂ tax, Finland	Tax introduced in 1990 – 7% reduction in emissions	Finnish Economic Council, 2000	
Differential Taxes			
Sales tax on cars in Sweden	Sales tax on most polluting cars increased in 1993, and reduced for least polluting. Sales share of less polluting cars rose from 16 to 75 per cent	Swedish EPA, 1997	Other policies were used as well.
Danish Sulphur tax	Rapid effect	Danish Ministry of Taxation, 1998	Positive impact also on technology
Sulphur tax, UK	Has turned almost the whole diesel market to very low sulphur fuel	UK Government, 1999	

Table 5.2: Environmental Responsiveness to Some Energy Taxes

Source: EEA, 2000, pp 44-50

The availability of close substitutes is a crucial determinant of responsiveness. Thus, taxes on leaded petrol and high sulphur diesel evoke a substantial quantity reduction response, because there are close substitutes. Conversely, the UK has the highest transport taxes, but relatively low environmental effectiveness, because of the relatively poor access to collective transport, and its high costs.

CONCERNS ABOUT IMPACTS ON COMPETITIVENESS AND (IN THE CASE OF CARBON TAX PROPOSALS) "CARBON LEAKAGE"

Competitiveness has been identified by the OECD (1992, p. 237) as "the degree to which a country can under free and fair market conditions, produce goods and services which meet the test of international markets, while simultaneously maintaining and expanding the real incomes of its people over the longer term."

There is little evidence from past experience to support the view that capital investment flees jurisdictions that have stringent environmental standards. Apart from the United States, no other country has ever carried out a systematic collection of data on plant closures and consequential employment losses due to environmental measures (Sprenger, 1997). The US Department of Labour found that, in 1988, US employers attributed only 0.1 per cent of all layoffs to environment related causes, i.e. 99.9 per cent of job losses in that year were for other than environmental causes.

There is some anecdotal evidence of firms moving to less environmentally stringent locations, but no systematic evidence. For example, the US General Accounting office suggests that a few furniture manufacturers may have moved their operations to Mexico in response to the State of California's tightening of air quality standards for paint coatings and solvents (US GAO, 1991) Sprenger (1999) concludes that:

Environmental costs are simply not a high enough share of overall costs in most sectors to outweigh other factors in investment decisions. Surveys of German and Japanese foreign direct investment do not even include environmental considerations as a reason to invest abroad.

Furthermore, where environmental taxation is imposed, most schemes are designed – via exemption and otherwise – to ensure that a country's competitive position is not damaged. In a global economy, this sets an effective ceiling to the rates and amounts that can be charged. Small open economies like Ireland, with a high dependence on exports, argue that they are especially vulnerable in this regard. There is a converse argument – the "Porter hypothesis" – which goes as follows (Porter, 1990, p. 647-8):

Stringent standards for product performance, product safety, and environmental impact contribute to creating and upgrading competitive advantage. They pressure firms to upgrade quality, upgrade technology, and provide features in areas of important customer and social concern. Particularly beneficial are stringent regulations that anticipate standards that will spread internationally. These give a nation's firms a head start in developing products and services that will be valued elsewhere.

But he sets conditions which must be met if this innovation is to be achieved:

If environmental standards are to foster the innovation offsets that arise from new technologies and approaches to production, they should also adhere to three principles: First, they must create the maximum opportunity for innovation, leaving the approach to innovation to the firm and not to the standard setting industry. Second, regulations should foster continuous improvements, rather than locking in any particular technology. Third, the regulatory process should leave as little room as possible for uncertainty at every stage. (Porter and van der Linde (1995, p.110)

According to Jaffe *et al.* (1995), there is little empirical support from US experience for the Porter hypothesis, but US environmental regulations are generally economically inefficient.

Brännlund *et al.* (1996) tested the Porter hypothesis on the Nordic pulp and paper industry, and found that an increase in the stringency of environmental regulations made the regulated industries worse off. However, they also found that the regulation was inefficient, so that the precondition for "delivery" of the Porter effect was not in place. In any event, Porter does not argue that each impacted sector will be better off; the innovation and payoff could take place elsewhere in the economy, and the overall economic performance could be thereby enhanced, while individual sectors may suffer.

While there is no evidence from past experience to support an argument that stringent environmental standards have damaged overall competitiveness, the future may not be like the past. There is no doubt that firms that are very energy intensive are likely to suffer if energy prices increase significantly as a result of energy taxes, if their competitor firms are not so taxed. And so smelting, the steel industry, oil refining, heavy chemicals, the pulp and paper sectors have tended to be the organising fulcrum for opposition to carbon taxation.

POPULIST CULTURE AGAINST "CHARGES" AND ITS POLITICAL SALIENCY

This idea that charging for services such as water and waste is "double taxation" seems to be a uniquely Irish phenomenon. But it has political "legs" as evidenced by the election of Joe Higgins as a member (ID) of the Irish parliament – for whom the abolition of charges was a central platform, – and the wave of criticism encountered by one political party – the Progressive Democrats (PD) – at the 1997 General Election campaign, when they proposed metering.

Undoubtedly, the inequity of a fixed charge for water was a justifiable factor animating the sense of popular injury, but the fact that the Progressive Democrats suffered when the concept of metering was introduced at the last election may imply that metering is not a panacea. It is also clear from the reaction of focus groups³⁵ that there is little public sympathy for any form of charging or environmental taxation, even when it is proposed that it be recycled in lower payroll taxes. Some focus group participants recalled the "Glorious 77" – meaning the election where Fianna Fail promised to abolish domestic rates (property tax), car tax and subsequently did so – as a compact between government and people to do away with all separate charging and pay for everything out of income tax. If environmental taxes were to be collected, then the predominant view of the public at the focus groups is that the funds should be used for environmental purposes, and not used to reduce income tax.

In contrast to the tenor of this feedback from focus groups are the survey findings quoted by Scott and Eakins (2002) in this publication which seem to indicate that, if people can control how much they pay by changing their behaviour, e.g. by water metering, or charging per unit of waste delivered, they are much less emphatic in their opposition to charges. But we must keep in mind the "90 : 1" ratio from Brussels – 90 per cent of the complaints about water charges in Brussels come from 1 per cent of the population, namely the Irish.

INHOSPITABLE POLITICAL GEOGRAPHY – THE SALIENCY OF PUBLIC ENVIRONMENTAL SENTIMENT AND "THE GREENS"

The intensity of environmental commitment is a factor shaping enthusiasm for green taxation. Such commitment is expressed in some countries by a

³⁵ Louise Dunne unpublished Ph D Thesis, University College Dublin

substantial parliamentary representation by Green Parties, but can also be internalised by and reflected in mainstream parties. The coming of Greens to government in France and Germany was certainly a crucial ingredient in the decisions in both those jurisdictions to adopt an environmental tax reform. In France it has not been implemented because of problems with the constitutionality of some proposed provisions. It is likely that if the Greens were part of new government in Ireland, environmental tax reform would feature on the programme for government.

ABSENCE OF ECONOMICS AND ECONOMISTS IN PUBLIC ADMINISTRATION

The peculiarly Irish phenomenon where there are no active economists – those who keep up with the literature and apply it in decision-making – in most relevant departments and agencies, including the Department of Finance, Environment and Local Government and the EPA is likely to inhibit action. It means that there is no one systematically bringing economic perspectives to bear, including the latest evidence. Of course, good economists are of their nature somewhat contrary – they're always unhappy with the status quo, keep asking about alternatives, incentives and costs and benefits, and in general making a nuisance of themselves. If they are popular, they're probably not doing their job, and this doesn't commend them for membership of a club.....

LACK OF "CHAMPIONS"

There has to be a persistent and effective champion – and preferably more than one – at administrative, political or community and non-governmental levels. The introduction of emissions trading to address air pollution in Santiago, Chile, was driven by the enabling power and support of the Minster for Finance, the leadership of the industry association, and key elements in academic and administrative life. We have some enthusiasts in Ireland, but lack champions in the sense of being able to move from rhetorical and written support to effective action. (Convery and Katz, 2002).

EMPHASIS ON INVESTMENT AS THE MAIN POLICY INSTRUMENT

The availability of generous matching Structural – including Cohesion – funds from the EU has placed a premium on "drawing down" the maximum feasible amount, while it is still there to be drawn down. This has two inhibiting effects on the potential for mobilising market forces to address environmental challenges. It has absorbed most of the administrative and political capacities in the benefiting jurisdictions, leaving little time for other pursuits, and the availability of investment funds has allowed capital expenditure to substitute for policies that would ration resource and environmental use. Specifically, it acts as a version of Gresham's Law, where capital funds are used as a substitute for the mobilisation of the market as a means of bringing supply and demand into equilibrium. The process of securing and spending EU funds is also very demanding administratively, and compliance with the accounting and other conditions imposes relatively high transactions costs. Thus, for example, in Spain, it is difficult to get a government to incur the political costs of charging farmers a price for irrigation water that reflects its full costs, when money is pouring into the Exchequer from the EU. Likewise in Ireland, why worry about charging households for water supply and waste water treatment when 75 per cent of the capital costs are being contributed by the Commission?

LACK OF ENVIRONMENTAL ECONOMICS RESEARCH

To apply economic instruments to good effect – and to convince sceptics – you need information on the following:

- What precisely are the options, and what are their costs and benefits? The minutiae of design are as important as the concept, in shaping both environmental effectiveness and economic efficiency. What are the policy design choices?
- What are likely to be the effects on international competitiveness, in terms of overall economy, sectors, regions ? On the environment? That is, what are the price elasticities?
- What are the transactions costs of design and implementation?
- What are the institutional choices and implications?
- What are the effects on the macro economy, on sectoral performance?
- What are the equity effects?
- What lessons can be learnt from international experience?

These are all reasonable questions to which we in Ireland could have, but for the most part do not have, the answers.

LACK OF MARKET SIGNAL ALTERNATIVES TO TAXES AND CHARGES³⁶

It is politically difficult in the US to introduce new or increased taxes at the Federal level. The defeat of George Bush Senior by Bill Clinton is attributed by many to the former's introduction of increased taxes. President Clinton subsequently withdrew a proposal to impose a tax on gasoline in his first term, conscious perhaps that if enacted it might have a similarly malign effect on his electoral prospects. At the same time, it is difficult politically to change ambient or other standards supported by the EPA in compliance with its various statutes. It is this combination of tax antagonism, demanding standards to be met, and demonstrated ineffectualness of command and control, that has animated the development of emissions trading, with sharp reductions in lead in petrol and acid precursors (SO_x) as the flagship examples (Sorrell and Skea, 1998). It was the complete political unfeasibility of introducing environmental charges on particulates in Santiago - the preferred policy choice of economists - that resulted in the adoption of emissions trading, with free allocation of quota (Convery and Katz, 2002).

 $^{^{36}}$ (But emissions trading, with free allocation, is emerging as a substitute for taxation and charges where the latter are politically impossible)

It seems likely to me that – independent of the Kyoto process – emissions trading will emerge as a serious candidate policy instrument.

Take the case of hazardous waste in Ireland. Waste arising was 370,000 tonnes in 1998.

Let us say that this waste was generated by 1,000 companies generating 370 tonnes each. They might be given quotas as follows, with a view to arriving at a total "envelope" of 250,000 tonnes ten years from now, holding average toxicity per tonne constant:

Year	Total Hazardous Waste arising	Per firm arising
	(Tonnes)	
2001	370,000	370
2005	300,000	300
2011	250,000	250

Table 5.3: Hypothetical Example of Hazardous Waste Emission Trading Quotas in Ireland

As shown in the hypothetical example in Table 5.3, the envelope reduces over time, to meet the waste reduction targets. But holders of a quota can trade; if it is very expensive for you to reduce, you maintain, or even increase, your volume of waste arising, and buy a permit for the extra amount you need above your quota from another firm for whom it is very inexpensive to reduce.

If the price per tonne of annual waste reduction that emerged from such trades was, say, 10,000 per tonne, then any emitter who could reduce below this price would do so and sell "the surplus" permits on the market. Any firm for which it was more expensive would buy permits. The price signal would induce great innovation, and allow engineering and market ingenuity to flourish. The effect of emissions trading is to provide a price signal and to allocate reduction where it is least expensive and therefore least damaging to economic development. Any new firm coming in, or existing firm expanding, would have to buy permits equivalent to their requirements.

A key benefit of such a system is that it creates a strong incentive for generators of hazardous waste to come forward and declare their emissions, as this allows them to capture the value of the emission permits.

INFLATIONARY PRESSURES, AND NEED FOR COMPLIANCE WITH THE MAASTRICHT CRITERIA

The rise in inflation in Ireland, the Netherlands and Portugal has been a focus of concern. Domestically, it has implications for competitiveness in international markets, and is also linked to maintaining the social partnership model, whereby wage rises are agreed in nominal terms over a three year period; "unexpected" inflation will undermine compliance therewith by the unions. At EU level the European Commission has reprimanded Ireland for adopting fiscal policy that is perceived as too expansionary and too inflationary, and not consistent with the needs of European monetary policy. It can be argued that a tax induced rise in prices

is a "once off" and therefore not inflationary in the long run; but in politics the short run is important. And so inflation concerns inhibit consideration of environmental tax reform

HIGH DEGREE OF FOSSIL FUEL DEPENDENCY

Because the reality of environmental taxation is associated with taxes on energy in general, and carbon in particular, it can be hypothesised that countries that are more fossil fuel dependent than others are likely to be less enthusiastic about energy taxes. Ireland is relatively fossil fuel dependent, with no nuclear power, and a small hydro and other renewables base.

THE ABSENCE OF AN INDUSTRY/BUSINESS LOBBY IN FAVOUR OF GREEN POLICIES GENERALLY, INCLUDING ENVIRONMENTAL TAXATION

In the past (pre unification), North Rhine Westphalia had the worst pollution problems in Germany, and it was here that pollution abatement investment was highest. Nowadays, there are more companies manufacturing environmental technology in North Rhine Westphalia than in any other state. Environmental technology now enjoys one of the fastest growing markets, with an annual turnover of about DM 26,000 million. Germany has an 18 per cent share of world trade (US 19 per cent, and Japan, 13 per cent). Its exacting national policies on environmental protection created an edge over its competitors. (Sprenger, 1999)

Germany is set to establish a clear lead in the development and production of efficient energy systems, especially when the Residual Heat Ordinance comes into force. This applies to various types of plant (for example, heat transformers, heat exchangers, adsorbed heat pumps, absorption refrigeration, steam-powered engines, gas turbines, cogeneration systems), energy saving production facilities, energy supplies, and the engineering know how behind the rational use of energy (along with the relevant software).

All of this activity has produced an active "eco-industries industry" lobby in Germany, which support "green taxation." Such a lobby does not yet exist in Ireland.

DEGREE OF (DIS)TRUST IN GOVERNMENT

As it was expressed through the PETRAS focus groups, the public of all social classes and ages do not trust the government to "recycle". Paradoxically, the evidence most frequently cited in this regard is the perceived imbalance between taxes generated from motorists, and what is spent on roads, where the motorists do not get back what they pay.

CEILING ON POLITICALLY VIABLE INCREASES IN TAXES ON TRANSPORT FUELS LIKELY TO HAVE BEEN REACHED

The tax revolt initiated by French farmers and fishermen, and then taken up by truckers, that started in September/October 2000 spread to other European countries. Eight countries – see list below – made significant concessions on duties and other taxes payable. Current levels of tax are likely to be close to the maximum feasible politically.

Category	GDP per capita (1999 ppp)	% Green Vote	Ranking in terms of magnitude of tax on unleaded petrol (1=highest)	Ranking in terms of magnitude of tax on diesel (1=highest)
No fiscal reaction				
Austria	24,646	-	12	11
Denmark	26,770	2.7	4	7
Greece	15,140	-	15	14
Sweden	22,754	4.5	11	16
Switzerland	28,672	5.0	10	5
Minimal fiscal reaction				
Finland	22,775	7.7	8	12
Germany	23,819	6.7	3	4
Spain	18,215	-	14	13
Significant fiscal reaction				
Belgium	24,845	14.3	9	10
France	22,067	6.8	5	2
Iceland	26,338	9.1	n.a.	n.a.
Ireland	25,404	2.8	13	9
Italy	23,065	3.4	7	8
Netherlands	25,923	7.3	2	3
Norway	28,133	-	6	6
UK	22,876	0.2	1	1
No response				
Luxembourg	41,356	7.5	17	14
Portugal	16,437	-	16	15

Table 5.4: Fiscal Reaction in Response to September/October 2000 Demonstrations

GDP Source: National Accounts of OECD countries, Main aggregates, Volume 1 Vote Source: http://www.agora.stm.it/elections

5.2 Summary and Conclusions

 Λ number of variables have been identified as possible explanations for the likelihood that environmental taxation will be mobilised as a substantial policy instrument. These include: governments don't need the money; lack of leadership by the Department Finance and Treasury; antagonistic popular culture reflected in religious ethos; no perceived need for tax reform, and specifically, no perceived need for reduction in taxation on labour and the existence of the double dividend; perception that environmental effectiveness is negligible or ambiguous; concerns about impacts on competitiveness and (in the case of carbon tax proposals) "Carbon Leakage"; populist culture against "charges" and its political saliency; inhospitable political geography - the saliency of public environmental sentiment and "the Greens"; absence of economics and economists in public administration; lack of "champions"; emphasis on investment as the main policy instrument; lack of environmental economics research; lack of market signal alternatives to taxes and charges; inflationary pressures, and need for compliance with the Maastricht criteria; high degree of fossil fuel dependency; absence of an industry/business lobby in favour of green policies generally, including environmental taxation; degree of (dis)trust in government; and finally, ceiling on politically viable increases in taxes on transport fuels likely to have been reached.

Some of these are merely plausible hypotheses, for which limited or no evidence was adduced, while in other cases, there is some research to support the case made. The logic of being inclusive is that it provides a template on which further research can be undertaken, validating or otherwise the propositions made, and then deleting or adding variables as the evidence calls for.

Table 5.5: Current Situation and Prospects Relating to Hypothesised Indicators Affecting
the Mobilisation of Markets to Protect the Environment, Ireland, 2001

Hypothesised Indicator	Current situation 2001	Prospects 2002-2005	Author's Comment
Governments don't need the money	0	3	As the economy slows down, the government may find it expedient to identify new sources of Exchequer funding.
Neutral or Antagonistic Role of Department Finance and Treasury.	0	?	Political engagement in a future government, e.g. by the Greens could change things.
Need for tax reform, and specifically, perceived need for reduction in taxation on labour.	0	7	Tax reform will come back on the agenda if Exchequer revenues fall below expectations.
Perception of Environmental effectiveness is positive but can be made to appear ambiguous.	3	5	Those in the policy system today agree that market based policies could improve environmental performance.
Populist culture against "charges" and its political saliency.	0	0	No sign of real change. The PR system will ensure that there is a political voice there against "double taxation".
Political Geography – the saliency of public environmental sentiment and "the Greens".	0	2	Likely to depend on whether the arithmetic after the next election favours government participation by the Greens.
Absence of Economics and Economists in public administration.	0	3	Recent hiring of an environmental economist to support the climate change strategy.
Lack of effective "Champions".	0	?	Could emerge.
Emphasis on Investment as the main policy instrument.	0	5	As Structural and Cohesion Funds diminish in absolute amounts, there is I kely to be more attention devoted to other approaches to public policy.
Lack of Environmental Economics Research.	1	5	The EPA, the Irish Energy Centre, and perhaps others will start funding serious research.
Emissions Trading – with free allocation – substitutes for taxation and charges where the latter is politically impossible.	1	3	If Kyoto excluding the US is agreed, then emissions trading is likely to emerge as an important policy instrument.
Inflationary pressures, and need for compliance with the Maastricht criteria.	0	5	A slowing economy is likely to abate the inflationary pressures.
Degree of fossil fuel dependency.	2	4	Nuclear option will remain moribund, but wind power will expand.
The Emergence of an industry/business lobby in favour of green policies generally, including environmental taxation.	0	1	Wind lobby may begin to make its views heard.
Degree of (dis)trust in government.	0	0	Nothing likely to reduce this in the medium term.
Ceiling on Politically viable increases in Taxes on Transport Fuels likely to have been reached.	0	2	Some more action possible, but only in the context of a wider tax reform.

Weightings: 0 = no positive contribution to introduction of market-based instruments, 10 = outstanding contribution

It also provides a framework for examining whether a particular jurisdiction is likely to embrace environmental taxation in the future. To illustrate this potential, the situation and prospects in Ireland are summarised in Table 5.5, where 0 = no positive contribution to introduction of market based instruments; 10 = outstanding contribution to introduction of such instruments in environmental policy. These weightings are of course highly subjective, but in the "Comment" column I provide a justification for my determination.

It can be seen in Table 5.5 that, in my judgement, the preponderance of the factors in Ireland at present (2001) is acting to inhibit the mobilisation of market forces in support of environmental policy. However, there are prospects for some (modest) improvement in this regard over the 2002-2005 period.

There is an implication in this analysis for those who would like to actively promote the use of market based instruments generally, and environmental taxation in particular. Unless some of the contextual conditions become favourable, it is likely to be a waste of time and other resources to allocate much effort to achieve something that is not in effect feasible. Conversely, when the pre-conditions do move in a favourable direction, then such effort is likely to yield dividends.

REFERENCES

- BARKER, T., and J. KÖHLER, (eds.), 1998. International Competitiveness and Environmental Policy, International Studies in Environmental Policy Making, Cheltenham and Northampton: Edward Elgar.
- BARKER, T., and N. JOHNSTONE, 1999. "International competitiveness and carbon taxation" in J. Van den Bergh, *Handbook of Economics Environmental and Resource Economics*, Cheltenham and Northampton: Edward Elgar
- BOVENBERG, A.L. and R.A. De MOOIJ, 1994. "Environmental levies and distortionary taxation", *American Economic Review*, Vol. 94, pp. 1085-1089.
- BOYLE, G., 2000. The competitiveness and environmental impact of energy taxation on Irish industry, with Farrell Grant Sparks, report for IBEC.
- BRÄNNLUND, R., L. HETEMÄKI, B. KRISTRÖM, and E. ROMSTAD, 1996. Economics and the Environment – Beyond the Textbook Cases, summary report from the NERP project "Economic Instruments in Environmental Policy: the Nordic Forest Sector." Swedish University of Agricultural Sciences, Umeå, Sweden.
- CARPENTER, C., 1994. The Guinness European Data Book Facts, Figures, Issues, Middlesex: Guinness Publishing Ltd.
- CONVERY, F. and E. McMAHON, 2001. "European Tatemae Rhetoric and reality in Climate Change policy" Keynote Speech (Environment), International Forum of the Collaborative Projects, Tokyo, March 18, 2001.
- CONVERY, F. J. and R. KATZ, 2002. Air Emissions Trading in Chile (Santiago Metropolitan Region) Case Study in the Design and Use of Market Based Instruments for Environmental Policy, Washington DC: World Bank (forthcoming).

DANISH EPA, 2000. Economic Instruments in Environmental Protection in Denmark, Copenhagen. DANISH GOVERNMENT, 1999. Evaluation of Green Taxes and Trade Industry, Copenhagen.

DANISH MINISTRY OF TAXATION, 1998. Energy Taxes: the Danish Model, Copenhagen.

De MOOIJ, R. A., 1999. "The Double Dividend of an Environmental Tax Reform," in: *Handbook of Environmental and Resource Economics*, J.C.J.M. van den Bergh (ed.), , Cheltenham: Edward Elgar, pp. 293-306.

EEA, 2000. Environmental Taxes: recent developments in tools for integration, Copenhagen.

- ENEVOLDSEN, M., 2000. "Industrial Energy Efficiency" in A.P. Mol, V. Lauber and J.D.Liefferink (eds.), *The Voluntary Approach to Environmental Policy: Joint Environmental Approach to Policy Making in Europe*, Oxford: Oxford University Press pp. 62-103.
- GOODWIN, P.B., 1992. "A Review of Demand Elasticities with Special Reference to Short and Long Run Effects of Price Changes", *Journal of Transport Economics and Policy*, pp. 155-169.
- GOULDER, L. H., 1995. "Effects of carbon taxes in an economy with prior tax distortions: an intertemporal general equilibrium analysis", *Journal of Environmental Economics and Management*, Vol. 29, No. 3, November, pp. 271-297.
- JAFFE, A.B., S.R. PETERSEN, P.R. PORTNOY and R. N. STAVINS, 1995. "Environmental regulations and the competitiveness of US manufacturing: what does the evidence tell us?" *Journal of Economic Perspectives*, Vol. 33, No. 1, pp. 132-163.
- NEI, 1991. Price Elasticity of Energy Use in Road Traffic, Netherlands Economics Institute, Rotterdam (in Dutch).
- NORDHAUS, W.D., 1993. "Optimal Greenhouse Gas Reductions and tax policy in the 'DICE' Model," *American Economic Review*, (Papers and Proceedings), Vol. 83, No. 2, May, pp. 313-317.
- OECD, 1992. Technology and the Economy: the Key Relationships, Paris: OECD.

OECD, 1999. Database on Environmentally Related Taxes

http://www.oecd.org/env/policies/taxes/index.htm.

- PARRY, I.W.H., 1995. "Pollution taxes and revenue recycling," *Journal of Environmental Economics and Management*, Vol. 29, pp. 64-77.
- PORTER, M.E., 1990. The competitive advantage of nations. London: Macmillan.
- PORTER, M. and C. VAN DER LINDE, 1995. "Towards a new conception of the environmentcompetitiveness relationship." *Journal of Economic Perspectives*, Vol. 9, No.4, Fall, pp. 97-118.
- PRIME MINISTER'S OFFICE PUBLICATION SERIES, 2000. Environmental and Energy Taxation in Finland Summary of the Working Group Report.
- RCEP, 1994. Royal Commission on Environmental Pollution, Eighteenth Report: Transport and the Environment, London: HMSO.
- SCHLEGELMILCH, K., 1997. Green Tax Commissions, Policy Brief Number 4, Environmental Policy Research Briefs, Environmental Institute, University College, Dublin.
- SCOTT, S. and J. EAKINS, 2002. "Household Income effects and compensation issues" in D. McCoy and S. Scott (eds.), *Green and bear it? Implementing market-based policies for Ireland's environment.* Conference proceedings, Dublin: The Economic and Social Research Institute, this volume.
- SORRELL, S. and J. SKEA, 1998. Pollution for Sale, Cheltenham: Edward Elgar.

SPRENGER, R. U., 1997. Environmental Policies and Employment, OECD, Paris.

- SPRENGER, R. U., 1999. "Environmental policy and international competitiveness: the case of Germany" in J. Van den Bergh, *Handbook of Environmental and Resource Economics*, Cheltenham and Northampton: Edward Elgar.
- STERNER, T. 1990. The Pricing of, and Demand for, Gasoline, Swedish Transport Research Board, Report 1990:9, Stockholm.

- SWEDISH ENVIRONMENTAL PROTECTION AGENCY, 1997. Environmental Taxes in Sweden, Stockholm.
- UK GOVERNMENT, 1999. The Environmental Appraisal of the Fuel Duty Escalator, Memorandum, London.
- VAN DEN BERGH, Jeroen C.J.M., 1999. *Handbook of Environmental and Resource Economics*, Cheltenham and Northampton: Edward Elgar.
- UNCTAD, 1994. Sustainable Development: "Trade and Environment the Impact of Environment related Policies in Export Competitiveness and Market Access." TD/B/41(1)/4, UNCTAD, Geneva.
- UNITED NATIONS CENTRE ON TRANSNATIONAL CORPORATIONS (UNCTC), 1985. Environmental Aspects of the Activities of Multinational Corporations: a Survey, UN New York.
- US GENERAL ACCOUNTING OFFICE, 1991. "US Mexico Trade: Some US Wood Furniture firms relocated from Los Angeles to Mexico," Report Number GAO/NSIAD-91-191, Washington DC.